

DECODE SPECIAL VIIVe com W41PC Geoder - Reviewed

ta Mode Frequenc

Mode Low-Down

1999.**99**9.99

RACAL HE RECEIVER

000

World-Wide

SEPTEMBER

ZIN

V

6

MA

0

9

RA

H

5

BE

5

Z

How Does The Icom IC-R8500 Fair On Long Term Test? - Find Out Inside

JW Looks At A Bargain Ex-Commercial Gem - Racal's RA1792

12345.678



Your



• E-MAIL info@nevada.co.uk • http://www.nevada.co.uk

Scanners -we've got them all



IN

AR 8200

WFM 500 K 2000.0000

SACH

500.0

AOR AR8000 STILL the No1 seller!

Computer

Data clone
1000 Memories
C/w NiCads &

control

charger

£269.00

0

0

....

PRICE MATCH

AR 8200

- 530kHz 2040MHz ALL MODE RECEPTION STEPS FROM 50Hz UPWARD INCLUDING 8.33kHz
- PRESELECTED FRONT END 1000 MEMORIES
- PLUS LOTS MORE!

EXPORT & PRICE MATCH available

£379.00

 All mode FM, WFM, SSB, CW, AM
 500kHz-1900MHz NEW! ALINCO DJ-X 10E top of the range scanner

- RECEIVES 100kHz 2000MHz
- MULTI MODE RECEPTION • 1200 MEMORY CHANNELS
- CHANNEL SCOPE
- SPECTRUM ANALYSER CHANNEL SCOPE PEAK SEARCH ADVANCED SCANNING FEATURES
- USER FRIENDLY FEATURES
- LARGE CLEAR ILLUMINATED DISPLAY • TIMER FUNCTIONS

includes

RE

- BATTERY SAVE FACILITY
- SOUELCH CONTROL
- MAINS DROP IN CHARGER For easy and convenient use NICAD BATTERY PACK 4.8V DC 700mAH NiCad bat pack

- STYLISH CABINET WITH
- LARGE SPEAKER A SUPER SENSITIVE RECEIVER
- DUAL VFOs
- FACILITIES FOR CLONING
- ANOTHER SET BUILT IN 24 HOUR CLOCK DISPLAY CONTRAST CONTROL
- . LOW BATTERY ALARM
- SWITCHABLE ATTENUATOR SELECTABLE CONTROL BEEP TONE
- KEYPAD LOCK CONTROL

BELT CLIP
 CARRYING STRAP
 FLEXIBLE LOW PROFILE
 ANTENNA

We are one of Europe's largest Scanner Specialists • Friendly expert advice • Large Stocks • Same Day Despatch



£295.00

for further details contact in our TRADE DEPARTMENT Intl (0044) 1705 698113 Intl (0044) 1705 690626

WIDE BAND

AI 1

AFT BUALLA

R11

NEW



•Stores 400 frequencies in memory •Reaction Tune the ICOM R7000, R7100, R8500, R9000, R10, AOR 8000, AOR 8200, and Opto R11 •10 digit LCD with signal strength bar graph •Vibrator and beeper alert mode

DB32 Antenna Sold Separately



•30MHz - 2GHz wide band receiver ·Built-in speaker for instant audio demodulation LED frequency range indication display •Reaction Tune with Scout •Capture 5 watt UHF signal from 500 feet 1000 frequency lockout

TA100S Antenna Included

XPLORER

30MHz - 2GHz •Two line LCD frequency display Decode CTCSS, DCS, LTR, and DTMF •500 memories •1000 frequency lockout Built-in PC interface •Capture 5 watt UHF signal from 800 feet

TA100S Antenna Included

in The Spotlight

0

M1 3000A

COUNTERS

Handheld frequency counters, all Filter and Digital Auto Capture. All counters come with initial accuracy of +/- 1ppm. High impedance amplifiers standard on M1 and 3000APlus, Call for additional features on all three counters.

Antennas Sold Separately

OPTOCOM

1

•High speed triple conversion GRE receiver •Track Motorola 400, 500, 800, and 900MHz systems Decode CTCSS, DCS, LTR, DTMF, and Motorola talk group IDs Scan trunked and conventional frequencies simultaneously
 Reaction Tune with Scout Frequency Recorder Software Controlled volume & squelch for remote control operation

OPTOTRAKKER



Decodes CTCSS, DCS, LTR, 5 tone (ZVEI) Motorola Type I and II, and DTMF •Scan multiple trunked systems at the same time under computer control •All trunked frequency bands supported, including 400MHz, 500MHz, 800MHz and 900MHz •Built-in Data Slicer Circuit

·Pass through technology requires only one com port

Receivers supported under computer control: lcom R7000, R7100, R8500, R9000 and R10, AOR AR8000, AR9000A, AR5000, and Pro 2005/6 with OS456/OSLite, Pro 2035/42 with OS535



MINI-SCOUT Micro DTMI Reaction Tunes AB8200 AR8000, ICOM R7000, R7100, R8500, R9000 R10, and Optoelectronics OptoCom ·Locks on to signal in less than 1 second and auto-

frequency •10MHz - 1.4GHz operation Lock on to 5 watt UHF signal from 250 feet
 Patented Digital Auto Filter •Super Sensitivity: <3mV @ 150MHz •16 segment bargraph for signal strenght reading •PC interface for datalogging using optional Optolinx interface ·NiCads and charger included

•Store & Scan, download up to 28 different frequencies or one talk group ID for scanning without computer control

Supplied with the all new Trakkstar software

•Scans conventional frequencies from 25-1300MHz

•Trunk Track LTR systems

matically tunes radio to

Micro Detector



pager style cases featuring a 2000 char-acter DTMF decoder, a Frequency Counter with three memory nold, and an RF hold, Detector with setable threshold alarm

TMC100 Antenna Sold Separately

Made in the



www.optoelectronics.com



HAYDON COMMUNICATIONS 132 High Street • Middlesex • HA8 7EL Telephone: 0181•951•5781 Fax: 0181•951•5782

NEVADA COMMUNICATIONS

Micro

189 London Road • Portsmouth • PO2 9AE Telephone: (01705) 662154 Fax: (01705) 690626

WATERS & STANTON ELECTRONICS 22 Main Road • Hockley • Essex • SS5 4QS Telephone: (01702) 206835 Fax: (01702) 205843





Trading Post

What's in PW

80

11

77

to enquire whether the produit in the UK and have full aftersales back-up available. The Publishers of *Short Wave Magazine* wish to point out that it is the responsibility of readers to ascertain the legality or otherwise of items offered for sale by advertisers in this magazine.

90

92

Short Wave Magazine, September 1998

Info in Orbit

LM&S

MilAir

HAYDON EXPAND INTO EUROPE!

Haydon

Communications have recently returned from exhibiting at what must be the largest



Ham Radio Show for them to date. Over 35 000 people graced the Friedrichshafen three-day radio show and sales of Haydon's Q-TEK range of antennas were 'amazing' according to Mike Haydon.



Customers from all over Europe visited Haydon's stand and much interest was shown in the 6m Yagi antenna, as this band will be available in Germany



later this year due to the closure of TV services in this part of the spectrum. All in all Haydon Communications report that it was a superb show and definitely one they would recommend visiting next year!

LEICESTER AMATEUR RADIO SHOW

The **27th Leicester Amateur Radio Show** will be held at the Donington International Exhibition Centre at the Donington Park Grand Prix Motor Racing Circuit, Castle Donington in north west Leicestershire on the **25th and 26th September 1998** from 0930 till 1700 each day. Admission for one day is £3, £2.50 for OAPs and children under 16.

A new feature this year is a two day ticket for £5. Parties of 12 or more can get a further discount by booking in advance (£2 each).

The show is easy to get to by air, rail and road. It is five minutes from junction 23A of the M1 motorway close to where the A42 and A50 join the M1. It is three minutes from the East Midlands Airport.

A free shuttle bus service will run from the airport to the exhibition. The nearest railway stations are Derby and Loughborough on the Midland Mainline. However, there is a direct nonstop bus service from the station to the East Midlands Airport costing only £1.

A bus service also runs from Derby passing the railway station and stops immediately outside the entrance to Donington Park. A shuttle bus will run from the entrance to the Exhibition Hall.

There will be 150 stands with all the major traders and amateur magazines attending as well as national clubs and societies. In addition to these there are many component stalls and computer stands, which will be of interest to all electronics enthusiasts.

The venue is all on one level and access for disabled visitors is very easy. There is also parking right outside the main entrance.

The hall itself is purpose built and has a floor area approximately **one third larger** than the previous venue at Granby Halls! Also, the car parking is vast and **free!**

Catering is much improved over the previous venue as there is a cafeteria, snack bar and a licensed bar. There are also many new features including camping and caravanning on site, a meeting room for clubs and societies and a flea market.

There will be all the usual features such as Morse tests on demand and a Bring & Buy stand as well as prize draws and raffles. A number of events are also planned for this weekend, including the RSGB Centenary of Radio Dinner.

For those interested, a discount admission has been arranged to the Donington Collection Motor Museum, which is the world's largest collection of Formula One cars and to the British Superbike Championship.

The latest information can be found on line at

CLASSIC CLANGERS!

The **British Wireless for the Blind Fund** has launched a CD of classic radio clangers from around the world as a fundraising venture for its 70th anniversary. The Golden

Goofs have been compiled and are to be presented by broadcaster Jonathan Hewat, who is a member of the BWBF Executive Council.

Bloopers Gold was on sale from the end of July, priced at £8.99 and all net profits will be going directly to the British Wireless for the Blind Fund to provide audio equipment for Registered Blind people in the UK. The momentous moments when



broadcasters found their world crashing about their ears have been collected by Jonathan Hewat since 1979, although some of the classic in his collection date back as far as 1934!

"It really is the pick of the collection" says Jonathan, who taught broadcasting and journalism for many years at the University of The West of England in Bristol. According to him, 'The Gold Collection' comes from live broadcasts all over the world, including Africa, South America, Australia and the USA, as well as the UK and Europe.

The CD includes people forgetting their own name, some uncontrollable giggles - live, and possibly the world's longest ever question! Jonathan says "We used to put out cassettes of Bloopers (one each year) for several years, but the joy of the CD format is that you can find a particular blooper quickly and easily". All the clips have been digitally re-mastered and if you have a CD player in the car it can make long journeys a real pleasure and the accompanied booklet itemises all the tracks and each glorious clanger.

To order *Bloopers Gold*, send a cheque or Postal Order payable to '46 Design' for £8.99 and post to: Gabriel House, 34 New Road, Chatham, Kent ME4 4QR. Please allow 21 days for delivery.

> http://www.lars.org.uk For stand and table bookings contact John G4MTP on (combined telephone and FAX number) (01604) 790966, Email: g4mtp@mail.com All other enquiries to Geoff G4AFJ on (01455) 823344, FAX: (01455) 828273, E-mail: g4afj@argonet.co.uk

NOW ON WEB

The **International Short Wave League** now has a web page run by Headquarters, the URL is as follows:

http://website.lineone.net/~john.g0bwg/index.h tm

OOPS!

We have an apology to make to **Twrog Press**. In the August 1998 'Communiqué' pages we incorrectly printed their address and also some incorrect text. *Recent Rigs & Receivers*, the new publication from Twrog Press is actually edited by **Dave Morgan GW4KYZ**. Copies are available from Twrog Press at: **Penybont, Gellilydan, Blaenau Ffestiniog, Gwynedd LL41 4EP** or telephone (01766) 590341.

NEW WATSON RANGE

To replace the highly successful Watson range of base power supplies, Waters & Stanton PLC have informed us of five brand new models. The new power supplies have been completely redesigned with distinctive and clearly marked front panels and cover most customers' requirements up to 30A output.

The new range fully complies with all CE and LVD legislation and have highly competitive specifications. The new models are as follows: The W-3A 3A continuous, 5A peak, fixed voltage

power supply; the W-5A 5A continuous, 7A peak, fixed voltage power supply; the W-10AM 10A continuous, 12A variable power supply with V/A meter; the W-

25AM 25A continuous, 30A variable power supply with meters and finally the W-30AM 30A continuous, 35A variable power supply with meters. The price of these p.s.u.s range from £22.95 up to £119.95 inc. VAT.

To find out more, you're invited to contact Waters & Stanton PLC, at 22 Main Road, Hockley, Essex SS5 4QS. Tel: (01702) 206835, FAX: (01702) 205843.

A SINGLE PACKAGE

A new product for use in the precision timing and frequency industry has been launched by Motorola. The Oncore Remote GPS Precision Timing combines a

complete GPS receiver and antenna in a single package. Intended for use in harsh environments, it outputs a serial data stream and a highly accurate one pulse per second signal.

By combining the receiver and antenna in a single weatherproof housing, the remote GPS receiver eliminates r.f. signal loss problems and the need for expensive coaxial cable. Instead, a low cost, twisted pair data cable connected the GPS timing device to its host system.

Motorola's Oncore **Remote GPS** Precision Timina combines a **complete GPS** receiver and antenna in a single package.

The Remote GPS receiver uses RS-422/485 compatible transceivers to provide for remote commands, timing status and the one pulse per second signal interface. The combination of Motorola's UT

Oncore GPS receiver technology and rugged packaging provide an easy to install and cost effective GPS solution for precision timing and frequency

devices used in telecommunications infrastructure, computer networking and other timing applications. The Oncore Remote GPS Precision Timing Receiver, together with optional hardware mounting kits and cables for easy mounting and installation, are now available.

All Motorola GPS receivers are available through Motorola's international network of distributors, which provide sales support and application information. For a full list of European Distributors, contact Tina Connolly at Motorola's Automotive, Components, Computer & Energy Sector, 27 Market Street, Maidenhead, Berkshire, Tel: (01628) 763260, FAX:-(01628) 637059.



Dick Ganderton G8VFH is shown here attending Friedrichshafen. his last exhibition, on behalf of Short Wave Magazine and Practical Wireless with Joera

Klingenfuss, the compiler and publisher of the famous Klingenfuss range of frequency publications. (Photo courtesv of Waters & Stanton PLC).

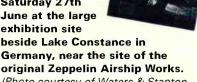
A general view of the main exhibition hall at Friedrichshafen, held back on Thursday 25. Friday 26 and Saturday 27th June at the large

beside Lake Constance in Germany, near the site of the original Zeppelin Airship Works. (Photo courtesy of Waters & Stanton PLC).

Jeff Stanton **G6XYU** with the first production model available in Europe of the new

with the overseas Sales Director of AOR, Mr Oshima JAIEXM. (Photo courtesy of Waters & Stanton PLC).





AOR

AR8200 hand scanner

Send your news to Zoë Crabb at the Editorial Offices

rallies

August 30: The Galashiels and August 30: The Galashiels and DARS are holding their Open Day and Rally in the Volunteer Hall, St Johns Street, Galashiels, Scottish Borders from 1100 to 1600. There will be traders, refreshments, Bring & Buy, etc. Jim GM7LUN on (01396) 850245 or packet @ GB7JED GB7JED

August 31: The Huntingdonshire August 31: The Huntingdonshire Amateur Radio Rally. Annual Bank Holiday Monday Rally is to be held at Ernulf Community School, St Neots, Cambridgeshire (near Tesco Superstore on A428). Doors open 1000 to 1400 and admission is £1. There will be hot and cold refreshments available and a hall and car boot sale on hardstanding. Talk-in on S22. David Leech G7DIU on (01480) 431333 (between 0900 and 2100)

September 6: The Bristol Computer & Radio Rally will be held at the Brunel Centre, Temple Meads Station, Bristol, Doors open 1030 until 1600 (from 1015 for disabled visitors). Admission is £1, accompanied children under 12 go in for free. There will be a large In for free. There will be a large Bring & Buy, under £30 Sring & Buy, refreshments, 150+ tables, table hire at £15 each and parking opposite in the NCP for £1. Muriel Baker, 62 Court Farm Road, Whitchurch, Bristol BS14 0E6, or telephone on (01275) 834282 (24 hour answerphone).

September 6: The Coleraine & District Amateur Radio Society will be holding their annual Radio Rally at the new venue of the Bohill Hotel & Country Club, located a short distance outside Coleraine on the main road to Bushmills and the Giants Causeway. Doors open at Giants Causeway, Doors open at 1200 and admission is £1.50. Further information from John MIOAAZ on (01265) 54930 or by mail john@mi0aaz.force9.co.uk

September 6: The Annual Wight September 6: the Annual Wight Wireless & Computer Rally will be held at the National Wireless Museum, Arreton Manor, Newport, Isle of Wight. Admission is free and so is the parking. Douglas G3KPO ex (D1002) Eccest on (01983) 567665

September 6: The Bury Radio Society's 14th Annual Rally will held at the Castle Armoury (TA Centre), Castle St., Bury. Doors open 1030 (1000 for disabled ill be visitors). Talk-in on S22, Morse tests, Bring & Buy and all the usual traders. Further information and booking forms from Alan G0RFE on (01706) 621263 or via E-ma g0rfe@zen.co.uk

September 12: Reddish Rally is to be held at St Mary's Parish Hall, Reddish, Stockport. More information from John G4ILA on 0161-477 6702.

September 12: The 4th

September 12: The 4th Northampton Radio & Computer Rally is to be held at the heart of the Shires Shopping Village Showground on the A5, just two miles north of Weedon, with easy access. Rally opens at 0900. There will be a Bring & Buy, organised by the Northampton Radio Club. Bring the formit we then one need the the Northampion Radio Club, Bring the family as they can spend the day in the 'ole worlde' village. Refreshments and toilets are on site. Admission is only £1, Contact Steve MOARZ or Paul GOHWC on CaseAL sectors (01604) 632478

September 13: The 1998 BARTG Rally will be held at Sandown Exhibition Centre, Esher, Surrey. Doors open 1030. Attractions include free parking, Bring & Buy, Include free parking, bring a buy, many trade stands, a licensed bar and catering. DataStream 98 forms an integral part of this Rally. DataStream 98 will consist of a series of lectures looking at various aspects of amateur radio data comms. More info. from Alan Hobbs G8GOJ, 83 St Peters Street, South Croydon, Surrey CR2 7DG, 0181-688 2564 nings) oi

http://www.bartg.demon.co.uk/r ally.htm or Erally@bartg.demon.co.uk

CONTINUED ON PAGE 7

Maplin Joins National Society

Maplin has become a member of the Radio Society of Great Britain (RSGB). This further underlines the chain's commitment to the amateur radio and hobbyist electronic markets. Representing UK radio amateurs at national and international level, the RSGB was formed in 1913. With 30 000 members world-wide, the society negotiates on behalf of UK radio amateurs with the DTI's Radiocommunications Agency to protect UK \ amateur radio bands from commerical pressure and works to improve licence facilities. Marcia Brimson, the RSGB's Marketing & Sales Manager commented "We are very pleased to be working with Maplin. Their membership of the society will allow closer links to be forged. At the moment there are many radio enthusiasts listening to world radio transmissions who don't know how easy it is to get involved in amateur radio and learn how to transmit themselves. The RSGB and Maplin will be working together to provide more information to customers about amateur radio and the equipment needed, with the aim of broadening the hobby". Customers can pick up free, specially prepared RSGB information packs at one of the 48 Maplin stores nationwide. The packs include information on the society and how to get involved in amateur radio, together with membership details. For further information and store

locations, contact (01702) 554002.

RAE/MORSE COURSES

The **Sandwell Amateur Radio Club** are running RAE examination classes (both full and Novice) in September 1998. Enrolment is on Thursday September 3rd 1998 and classes commence on Thursday September 10th 1998. Classes take place at the club premises, The Broadway, Warley, Oldbury, West Midlands. More information on **0121-552 4902**, **0121**-**429 6061** or **0121-532 7039**.

The Widnes & Runcorn Amateur Radio Club will be running an RAE and Novice RAE course at The Beacons, Simmons Lane, Frodsham, Cheshire. Enrolment takes place on Friday 4th September 1998 from 1930. Further details from course tutors Dave Bibby G1PIX on (01928) 591401 and Dave Wilson G7OBW on (01270) 761608.

The Bradford & Ilkley Community College, Bradford, West Yorkshire, are running an RAE course in the dept. of engineering. Enrolment is the first week in September and classes are on Tuesdays, 1800-2100. The course tutor is **Ralph Turner G3VRX**. Call (01274) 753371 for more information.

The **Glenrothes & DARC** will be offering classes for preparation for the RAE and Morse tests beginning late September 1998. RAE classes will be on Monday evenings at 1930 at Balwearie High School, Kirkcaldy. Morse classes will be held on Tuesday evenings at 1900, also at Balwearie High School, and the course is designed for both beginners and advanced. Enrolment will be Monday 28 September 1998, 1900-2000. More information for both courses can be obtained from **Ken Horne GM3YBQ** on **(01592) 265789** (evenings, after 1900).

An RAE course is to be held at **Newstead Woods School**, Avebury Road, Orpington, Kent on Monday evenings at 1930-2130, commencing 14 September. The course leads to the May 1999 exam, which will be held at the school. For information regarding enrolment, post to: **Bromley Adult Education College, Church Lane, Prince's Plain, Bromley BR2 8LD, Tel: 0181-462 9184**. Course tutor will be A.E. Betts and he can be contacted on (01689) 831123.

SUBS

PROMO

BOOHS

Ray Oliver G3NDS is again running RAE courses at The Newbury Technical College commencing Thursday 10 September 1998, 1900-2100 (course no: 99018A). A Morse code for amateurs (RSGB 12w.p.m.) starts Tuesday 5 January 1999, 1900-2030 (course no: 99208B). Telephone (01635) 35353 for more information. An RAE course is also being run at the Swindon Technical College, commencing Monday 21 September 1998, 1900-2100 (course no: UFF30S). Telephone (01793) 498300. In addition, Ray is also organising two practical electronics courses at Newbury College that might be of interest to those wishing to gain skills in constructing and testing their own equipment.

Practical Electronics: (course no: 99032A) starts 16 September 1998, 1900-2100, basic electronic theory with practical emphasis on components, circuit construction and testing.

Electronic Construction for Radio Amateurs: (course no: 99571C) starts 13 May 1999. This is a short course specifically for radio amateurs/s.w.l.s to assist those in wishing to construct and test their own radio projects. Contact the Newbury College on the number above or call Ray G3NDS on (01672) 870892.

The North Cheshire Radio Club will be taking enrolments and starting both their RAE and NRAE course on Sunday evening, 13th September 1998 at 1900. These will take place every Sunday thereafter at their HQ, the Morley Club, Mobberley Road, Morley Green, Wilmslow, Cheshire. Further details from the Education Officer Gordon L. Adams G3LEQ on (01565) 652652 or FAX: (01565) 634560.

The Warrington Collegiate Institute will be taking enrolments on the 3rd, 4th and 5th September and thereafter, and the RAE lectures start at 7pm on Thursday 17th September 1998 and every Thursday thereafter at the Winwick Road Campus, Warrington, Cheshire. Further details from the Institute on (01925) 494494 or from Gordon L. Adams G3LEQ (Lecturer) on (01565) 652652.

HIGH PERFORMANCE RANGE

Mitsubishi Electric announce the introduction of its high performance range of internally matched GaAs f.e.t.s designed specifically for L and S-bands. The complete f.e.t. range comes in high reliability sealed metal ceramic packaging and generates high output power making the devices ideal for digital radio links, base stations and wireless local loop applications.

Four Class A operation devices comprise the range. MGFL45V1920 provides 30W output power with a high power gain of typically 13dB for 1.9-2.0GHz applications. MGFS45V2123 for 2.1-2.3GHz, MGFS45V2325 for 2.3-2.5GHz and MGFS45V2527 for 2.5-2.7GHz. All provide 30W output power with a high power gain of typically 12dB.

All devices are internally matched to 50Ω and boast an extremely high power added efficiency of 45% over their respective wavebands and low distortion figures of typically 45dBc at output powers of 34.5dBm. Typical electrical characteristics of the devices



Mitsubishi launches high output power internally matched GaAs f.e.t. L&S band amplifiers for digital radio applications.

include a saturated drain current rating of -5V maximum and 45dBm output power at 1dB gain compressions. Third order intermodulation distortion is typically -45dBc and thermal resistance is 1.7°c/W.

More information from Mitsubishi Electric Europe BV, Semiconductors, Travellers Lane, Hatfield, Herts AL10 8XB, Tel: (01707) 276100, FAX: (01707) 278997, Web: http://www.mitsubishichips.com

CONTACT POINT

Feba's latest video, Point of Contact, is now on release. The video visits Feba's

Seychelles station to look at areas to see what is being achieved.

> Martin says, "Feba ministry is exciting and we were determined to reflect that in what we filmed. That meant hiring top mission video cameraman Crawford Telfer, and

for aerial shots in Seychelles. We asked ex-ITV producer Tim Dehn (now with Feba Zimbabwe) to do a 'listener safari' in Zimbabwe and Ed Larby of Feba's Middle East team to activate his TV contacts there. It's

taken a lot of time and effort to pull it all together but it's nice to view the finished video and truly we feel we couldn't have done any better". As a result, video viewers meet

Feba listeners.

how it all happens, then moves to the reception Producer Geoff

using a helicopter

Video cameraman Crawford Telfer gets set for some aerial filming over Feba Radio's offshore installations in Seychelles.

producers, engineers and programming

strategists. They hear something of how today's electronic developments and the advent of Internet communications are bringing change, diversity and new challenges to the way Eeba broadcasters approach their task.

Feba have also produced a short version of Point of Contact, intended for use in church services, group meetings and on any occasion when time is short. This appears on the same videotape, straight after the main 19 minute video. Point of Contact can be borrowed (or purchased at £9.75 inc. UK P&P & VAT) from Jennie Ring at Feba Radio, FREEPOST, Worthing West Sussex BN14 7BR.

HEADPHONE ADAPTOR

Isoplethics IHA1-1 headphone adaptor has been developed to allow modern 32Ω stereo headphones to be used in high impedance applications. Using the IHA1-1, an impedance of around $8k\Omega$ is obtained, with a sensitivity approaching that of The new Isoplethics 1950s Brown Type F $4k\Omega$ headphones. IHA1-1 headphone (Modern stereo headphones vary considerably in sensitivity. This

performance is obtained on examples having a sensitivity exceeding By careful transformer design, the peaky response of metal-

diaphragm headphones has been simulated to give good c.w. and communications-grade telephony performance. Additional internal filtering limits h.f. response to around 3kHz to reduce noise levels. Internal clipping limits noise spikes to a safe level. This filtering has been achieved without sacrificing sensitivity. The input is shunted to

eliminate 'threshold how!' in regenerative detectors. The IHA1-1 is ideal for use with simple receivers, especially valve t.r.f.s and crystal sets and gives good results with older valve receivers and test equipment such as the BC221 frequency meter. The IHA1-1 is housed in a custom, black, isophthalic resin-moulded box of traditional design, output is via a 6.35mm (1/4in) standard stereo socket and the input is a 300mm flying lead terminated in a mono 6.35mm jack. IHA1-1 headphone adapters, together with a comprehensive data sheet are available ex-stock direct from Isoplethics, 13 Greenway Close, North Walsham, Norfolk NR28 0DE, priced at £14.90 each,

inclusive of VAT and P&P within the EU.

40TH ANNIVERSARY CONFERENCE

The Brunel Manor Christian Conference Centre, near Torquay in Devon, is the setting for the 40th Anniversary Conference of the World Association of Christian Radio Amateurs and Listeners (WACRAL). The event is to be held over the weekend of 2/4th October 1998 and is open to all Christian enthusiasts who are invited to join members for a full and varied programme of radio related events, lectures, services and general fellowship.

> A special presentation and demonstration will be made by David Palmer G4PFX and John Corbett G3TWS entitled 'Satellite Communications in the Congo'.

David Wiltshire of the charitable organisation 'HoverAid', a Christian concern dedicated to overcoming communication and transportation problems in developing areas by the use of specialised hovercraft, will guide the Conference - 'In the Footsteps of Livingstone'.

Parallel tuition sessions will offer Novice Instruction and DXing for absolute beginners, a simple construction competition and a private visit to the Brixham lifeboat and coastguard station are just a few of the attractions lines up to complement the WACRAL AGM and Services of worship.

If you would like to find out more, contact Geoff Peterson G4EZU at 124 Darnley Road, Gravesend, Kent DA11 OSN, Tel: (01474) 533686 or E-mail: geoff.peterson@zetnet.co.uk

Send your news to Zoë Crabb at the Editorial Offices

Irallies

September 13: The Milton Keynes & District Amateur Radio Society are holding their Annual Rally and Boot Sale in Bletchley Park. More information from Dave White G3ZPA on (01908) 501390

*September 13: The 13th Lincoln Hamfest will be held on the Lincolnshire Showground. This is on the A15 just five milles North of the City. Talkin on 70cm. There is extensive parking available on the day and overnight on the 11/12th for caravans and tents. There will be many trade stands a Ring & be many trade stands, a Bring & Buy, Flea Market and Car Boot Sales. Morse tests will be available by arrangement, there is also catering and a licensed bar. Admission is £2, (free for those 14 and under). John & Sue on (01522) 525760 or John (mobile) (0385) 738976.

September 20: The Cambridge & District Amateur Radio Club are holding their Car Boot Sale in the Reindeer Pub grounds, Saxon Street, Near Newmarket. Open from 1100 till 1500, entrance fee is 50p, pitches are from £5, depending on vehicle size. More information from Michael information from Michael Addlesee, Public Relations Officer, on (01223) 872258, or visit the web site, which contains a current club programme, http://peach.camorl.co.uk/cdarcweb/

September 20: The Mansfield Amateur Radio Society's first Radio, Computer and Electronics Car Boot Sale is to be held at Debdale Lane Sports & Social Club, Debdale Lane, Mansfield Woodhouse, from 1000 to 1600. Talk-in on S22, ample parking. Annela G1DZH on (1622) Talk-in on S22, ample parkin Angela G1DZH on (01623) 429218

September 20: Their will be an Electro-Jumble Sale (4th) to be held at The South Yorkshire Aircraft Museum. The organisers planned the event for constructors, restorers and collectors of electrical radio and radar equipment up to the 1950s and 1960s (both commercial and militably to buy cell or surge military), to buy, sell or swap pieces of kit, transmitters, receivers, components, connectors, cables, handbooks, test gear, etc. and those odds and ends you've had for years but canot use and do not know what they are for! Starting time is 1000, setting up from 0800. Admission is free and so is the parking. More information from Mike Diprose on [01433] 631296 or Mike Green on [014261] 2417ac (01253) 347176.

*September 25/26: Leicester Amateur Radio Show will this year be held at the Donington International Exhibition Centre at Donington Park, Castle Donington, Leicestershire. Many traders have already reserved space at what will be the biggest UK Amateur Radio event this year. The hall itself is purpose built and features a floor purpose built and rearlures a floor area approximately one third larger than the two Granby Halls combined and the car parking is unlimited and free. There will be 150 stands and many new features such as camping and caravanning on site, a meeting room for clubs and societies and a convention. Geoff G4AFJ on (01455) 823344, FAX: (01455) 828273.

If you're travelling a long distance to a rally, it could be worth 'phoning the contact number to check all is well, before setting off. The Editorial Staff of SWVM

cannot be held responsible for information on Rallies, as this is supplied by the organisers and is published in good faith as a service to readers.

If you have any queries about a particular event, please contact the organisers direct. Editor

ed's comments




t's summer at last and my timing seems, for once, to be spot on. As I type these words, I am actually on holiday, with Zoë and Jo 'holding the fort'. Due to the communication facilities available to me, seconds after I finish keyboard bashing, this collection of Editorial thoughts will be winging its way to the SWM offices.

Mariners around the world have, for seventy five years, enjoyed 'being in touch' too. Portishead Radio, the BT coastal station based on the Severn estuary coast in Somerset, last year celebrated its three quarter century anniversary. In the first quarter of 1999, the station is to close. A service that will be sadly missed by many users and listeners alike. Me for one.

I recently was fortunate enough to have a guided tour of the Portishead facilities at Highbridge. The main 'ops' room is a shadow of its former self. The heydays in the mid seventies saw hundreds of operators working the world. Now at the end of the century barely a handful visibly 'work out their time'.

I understand that things could have been very



different for Portishead, as they were approached by the ever expanding Globe Wireless. I am uncertain of the details so I can't be specific, but it seems a tragedy that

this is the last complete year that Portishead will provide that important link between the traveller and home.

Speaking of closures, another loss to the radio community is the GCHQ outpost at Culmhead. After a period of 42 years distinguished service the station will also close next year. Yet another casualty of the cessation of the 'cold war'.

More Freebies

If you are a broadcast listener, and I know that a high proportion of you are, then I'm sure that you will enjoy the *World-Wide Radio Guide* pull-out booklet in this issue of *SWM*. This guide was brought to you with the help of the AIB -Association of International Broadcasters.

I have recently had a letter from one reader who, in his enthusiasm for broadcast related topics, seems to have missed the point of this magazine. He wants me, it would seem, to turn your

magazine, the one that covers a broad spectrum (literally) of topics for your reading pleasure, into a kind of international *Radio Times*.

Well, this is not what *Short Wave Magazine* is about, is it? We try to provide a wide coverage of a diverse section of the monitoring hobby.

Though I guess a few people take our historic title a little too literally. We strive to cover more than just short waves.

ve Magazine by

Association for

Reader Survey

I have had a few disgruntled readers contact me who are somewhat unhappy that last month's reader survey contained questions other than those related directly to *SWM* topics.

Since we are published by a small independent publisher, resources are rather limited. Tasks such as analysing thousands of survey forms is a task that we cannot undertake in-house. We just don't have the time to turn it around **quickly**. As a result of this, we have taken the approach that most other magazines take. We used an outside specialist company to run the questionnaire on our behalf. We supplied the *SW/M* related questions and they do everything else, up to supplying the results. So the final questionnaire takes the form of that vast majority of other surveys you are likely to encounter.

You don't have to answer it, but I'd appreciate it if you did.

...now, where did I put that sun tan lotion and who's got my headphones?

Happy listening!

Kevin Nice

Just a reminder to one and all that Badger Boards can be contacted at: 12 Hazelhurst Road, Castle Bromwich, Birmingham B36 0BH, Tel: 0121-681 4168.

A small catalogue containing a range of components, projects and p.c.b.s is available, free, to anyone sending **Roy** or **Sue Martin** an s.s.a.e.

Dear Sir

It gives me great pleasure to write this letter to you. I have been a regular reader of Short Wave Magazine since its re-launch in April 1987 and in that time I have purchased several books from the SWM Book Store.

On the 13th May 1998 I ordered a copy of the Global Radio Guide 1998. This I received, by return, with the date: January 1998 on the front cover. You can imagine my dismay when, on looking inside the guide, I saw an order form for the next issue, which was dated April 1998, thus making the copy I received this morning obsolete.

I sent a FAX to the Book Store explaining my problem and within fifteen minutes a gentleman from the Book Store 'phoned back with a full and satisfactory explanation, indeed I was so taken back with this prompt reply that I did not quite catch his name so could you say thank you once again to him for me.

I would just like to say how much I have enjoyed SWM over the years, while I concentrate almost wholly on the broadcast side, I have had no difficulty in the many other aspects on s.w.l.ing which, of necessity, a magazine like SWM must cover. I am particularly pleased with 'LM&S' now being at the front of the magazine.

Strangely, over the last couple of months, I have read more of the new broadcast side in SWM than I normally do.

To end this letter I have recently been given, as a present, a Realistic DX-394. At £99.99, it must be the buy of the year!

Michael J. Astley Crewe

The very helpful gentleman to whom you refer, is none other than Michael, who, together with Shelagh, is responsible for the excellent service enjoyed by our Book Store customers. - Ed.

Dear Sir

I have been a s.w.l. for some 18 years, I have a variety of h.f./v.h.f./u.h.f. equipment, namely PRO-2005, PRO-2036, PRO-30, PRO-50, PRO-27, DX-394 and Yaesu FR-50B. As you can see, I tend to stick with equipment, if it Is there something you want to get off your chest? Do you have a works I keep it!

The point of my letter is over the years it has come to my attention that in the hobby of radio, things change so quickly. The 'black box of today' is the discarded box of tomorrow.

In my view, new is not necessarily better. I think that I am like most in our hobby. I have not the income to chop and change. Let's try and keep a happy medium in the pages of SWM.

RECEIVE A £20 VOUCHER TO SPEND ON ANY SWM Sure, show the latest and greatest but don't forget the large percentage of readers who are looking for something (maybe second-hand) at a lower price. No gripes about the magazine, but more radio and less computer. Keep Short Wave Britain's best Radio Magazine.

J. Hepburn Northumberland

We try! - Ed.

Dear Sir

I have a Lowe HF-150, an excellent receiver. Yes, the broadband front-end does allow in some unwelcome visitors from time to time, but that's not a problem unless it is a weak signal. So it was with great interest that I read in March SWM the review about the HF-150 Europa

My interest increased to delight when, in the reviewer's summary, I read that an upgrade was possible to existing receivers for £200. I decided to do it - but needed to save cash. I checked with Matlock who said, "Just send the radio with the fee and it will be slotted into the production line"

So by July, just four months later, I had enough

Dear Sir

I must say how much I enjoyed 'A Unique event', the article by Roy Clayton G4SSH about GB stations. I can personally vouch for the Scarborough Special Events Group's high standard of operating and a superb attitude to



When I heard GB8SF in 1996, the huge pile-ups s.w.l. reports. were expertly managed with lists being taken of calls with number 9, 8, 7, 6, 5, 4, 3, 2, 1, 0 and non-UK and non-European stations. Such was the efficiency of the

process that stations who missed out on a list did not have to wait long for an opportunity to come around

After listening to GB8SF, I was perplexed whenever I again. heard a Special Event Station just taking one call at a

I sent my standard ISWL club card (I now have my time from a pile-up! own card) via the bureau. In return I got one of their highly attractive, limited edition, full colour QSL cards. What's more, it was sent to my address direct! They said that my comprehensive report, listing about 20 QSOs deserved a direct reply!

Yes, Scarborough Special Events Group Stations are indeed a joy to listen to for hours on end, and the more GB, DX or unusual call stations that adopt their

good practice, the better! fom Read G20843

Macclesfield

money and rang Matlock to confirm the returns procedure, only to be flatly told: "Sorry, we have stopped making them here and we cannot do it.

However, I was given the 'phone number of SMC, where the new production line will be, who have said they may be able to help but in a few months time.

Short wave radio and amateur radio is a small, close knit interest group and people talk. Reputations are made and lost by service and attitude as well as the quality of products. I am disappointed that such an acknowledged popular offer was apparently such a shortlived one, and no published warning was given about its time limitations, and yes, I am sorry that an era has ended at Matlock. Geoff Crawford

Nottingham

I'm sure there are a great many of our readers that will agree about the sad end of an era. It is seldom the case,

however, that commercial activities, such as the sale of brands is made public knowledge before the transfer has taken place. I Hope you can hang-on until SMC are able to perform the modifications - Ed.

Dear Sir

problem fellow readers can solve? If

so then drop a line to the Editor at

QSL, Short Wave Magazine,

Arrowsmith Court, Station

Approach, Broadstone, Dorset

BH18 8PW.

THE BEST LETTER WILL

SERVICE.

With respect to my article entitled 'A Unique Event' which you published in the August edition of SWM. Firstly, may I congratulate you on the presentation of the article, which was first class. Secondly, I am sure that you will be interested in the response - I have already received ten telephone calls from readers (my telephone number is printed in the RSGB Callbook) all expressing admiration for the full-colour impact of the article and thanking me for putting into words their own feelings with regard to Amateur Radio Special Event Stations and the listener.

It certainly appears to have been a popular subject, which has been very well received by the readers. **Roy Clayton G4SSH**

Scarborough

Who said SWM has nothing to do with amateur radio? Ed.

Dear Sir

After buying your magazine now for several years, I am sad to see that four pages are taken up with a Questionnaire, of which many of the questions have nothing to do with s.w.l. radio.

In a recent TV programme they showed how some firms sold the information they received and made big gains. I wonder if the information received from the Short Wave Magazine questionnaire is sold on, and if so, perhaps some of the

profit could reduce the cost of the magazine. There seems to be far too many adverts these days

and far less information. Perhaps it would be a good idea to put all the information to the front of the magazine and all the adverts at the rear, then it would be so simple to read.

At the end of the day, Short Wave Magazine is still a good magazine. **D.** Price

Wellington

I think that you'll find that the method we have chosen for collecting your's and our other readers' feedback, typical of the magazine industry as a whole. Please bear in mind there is nothing compelling you to provide information against your will. - KN.

Dear Sir

Being an older DXer, I started DXing in 1952 in New Zealand, I had been used to goods brought from UK suppliers taking up to three months to arrive by surface mail. It has been refreshing, since I've been in the UK, to be able to get first class service. But last. week, I was even more surprised to receive what I would class as exceptional service from the 'Lynch Mob

After poking around their stand at Picketts Lock, I was impressed with the lcom IC-PCR1000 and had decided that when I needed a new receiver, I would get one.

Well, last week I rang Martin Lynch & Son to be told that it was on special. So, on the next Thursday, I posted off a bank cheque for the full price quoted to me. On Monday morning at 8.30am, I received the full package.

I was up and going by 11.30am. I had one small question and was given good advice on the 'phone, the staff also recommended a local shop in Northfield Avenue, who sent me an additional piece of equipment over night.

Great service all round! Dallas McKenzie West Sussex

Greg Baker, PO Box 3307, Manuka, ACT 2603, Australia

E-MAIL: greg@pcug.org.au

Bandscan Australia

Other News

The government has launched what it calls a Community Access Network to link 135 community radio stations and six community television stations across Australia. This package includes a network production fund to assist in the creation of on-line content and a community broadcasting database.

Funding at less than \$A1.5 million (£570,000) over three years seem meagre. To remove an anomaly, the government has changed the law to allow free to air broadcasters to demand a fee for the re-transmission of their signals. Until this change, pay television operators could retransmit without payment.

Changes have been made to antennae on Canberra's Black Mountain tower to allow digital television trials to begin. Technical people are keen to see whether existing infrastructure can be used successfully for simultaneous analogue and digital transmissions.

The government has formed a high-level group to co-ordinate the introduction of digital television in Australia. The group includes representatives from peak representative bodies in free to air and pay television, manufacturers and consumers.

In another related move, the Australian Broadcasting Authority (ABA), the planning authority for the transition to digital television, has signalled that it expects industry to bear the cost of ABA planning processes. In addition, the government has backed down in the face of opposition pressure and agreed to reduce the number of years that existing television stations would be protected from competition in the new digital era from eight to six.

I welcome any news and comments. In particular I am interested in any s.w.l. information on Australian stations heard by SWM readers so I can chase up more details and interesting snippets from this end. My address is PO Box 3307. Manuka, ACT 2603, Australia. For personal replies please send two IRCs. Those with an Internet connection can get me at greg@pcug.org.au.

his time I have news of Radio Australia (RA) and telecommunications, which have been in the news a lot in the last few months. In addition I have some RA reception reports and a range of other news.

Radio Australia

During, and after, the Indonesian crisis which led to the demise of President Soeharto, the government has come under heavy fire for its decision leading to the closure of the Cox Peninsula transmission facility near Darwin. The decision means that most of Indonesia is unable to receive the Indonesian language service through normal short wave channels.

The government has claimed that the signals are available via other means. Other means appear to be the weak signal from the Shepparton transmitters, the RA satellite signal or the recently introduced audio facilities in the Indonesian language on the Internet.

Unfortunately, very few Indonesians have access to satellite facilities and the reported 25000 hits per day on the RA Indonesian page http://www.abc.net.au/ra/indon/indhome. htm is tiny compared with the likely short wave audience. Many foreign affairs commentators are amazed that the government would choose to compromise Australia's national interest by enforcing the closure during turbulent times in Indonesia.

On the same topic, a report handed down by the Parliament's Joint Committee on Foreign Affairs, Defence and Trade said that the Cox Peninsula should be re-opened. It claimed that the saving of \$A1.6 million (approximately £610000) was small in comparison to the \$A13.5 million (£5 million) invested in the site in the last six years.

In addition, an internal ABC document leaked to the press here says that it would be cheaper to operate even a minimal service into Indonesia from the Cox Peninsula than to pay for the site to be kept mothballed.

RA QSL Information

Radio Australia can be QSLed to Radio Australia Transmission Management Unit, GPO Box 428J, Melbourne 30001, Victoria, Australia. If your establishment extends to a FAX the RA QSL FAX number is +61 3 9626 1878. RA also accepts reports by E-mail to ratx@radioaus.abc.net.au

To receive a QSL card of course you will need to include your postal address as QSLs are only sent by mail. Currently, QSLs should take from six to eight weeks. RA, on receipt of reception reports either by post, FAX or Email, filters them for those needing personal and individualised replies then bulks them up on a monthly basis for handling and answering by the ARDXC radio club.

The club verifies all reports and prepares QSL cards on a co-operative basis with RA, a

process that is particularly necessary now that RA funds have been slashed by the government. The ARDXC processing takes a couple of days and the cards are sent airmail from Australia or parcelled up in bulk for North America and the UK for local postage in those places. This latter process reduces overhead costs of the QSL process for RA.

Telecommunications

As noted here some time ago, the national telecommunications carrier Telstra has now passed from total public ownership and is one third privatised. The current government is keen to sell the remaining two thirds of Telstra, it says to retire government debt. However, the sale of Telstra appears unpopular within the community according to opinion polls.

In addition, in the lead up to the first tranche of privatisation, rural and remote Telstra services suffered. As a consequence, rural and remote users of telephones are concerned that a fully privatised Telstra will mean inadequate services in the bush.

The government - a coalition of two parties including the National Party, a rural based party - is treating this very seriously indeed, particularly in light of the emergence of a new party. One Nation, which has been very successful in National Party territory in Queensland state elections. The government has been offering some sweeteners - called the 'social bonus', in the hope of gaining its privatisation objective and of retaining the rural vote.

These sweeteners include the promise of untimed local calls for some sections of the bush, a part of Telstra long taken for granted in the city. The government says that 37000 households will benefit from this initiative which is expected to cost \$A150 million (£57 million).

Another sweetener that the government is taking credit for but for which Telstra itself has been working for some time, is the integration of analogue and digital mobile telephone networks. Telstra has invested \$A400 million (£152 million) in a new Code Division Multiple Access (CDMA) system which allows multiple telephone calls to be carried on a single frequency using encryption techniques. The new CDMA network will replace the 420 station analogue system to provide rural analogue users with a network which will enable them to benefit from the extended coverage in the bush now available to analogue mobile telephone users.

In addition, the new system will allow rural mobile users to use their handsets in the cities when the analogue system is phased out there. The downside for these users perhaps is the need to purchase new mobile telephone handsets.

Despite all these sweeteners, however, enough Senators remained unconvinced of government promises and voted down the bill intended to pave the way for full Telstra privatisation. The government says that it will push ahead with its plans which it intends to put to the people at the next Federal election due before May 1999.

Radio

There has been some disquiet at the level of foreign ownership of Australia's radio stations according to a report in Australia's Age newspaper. The paper, reporting studies by Australia's Communications Law Centre, says that the largest regional network is foreign owned as is 50% of the second largest metropolitan network. The UK publisher and broadcaster, Daily Mail and General Trust, owns 53 stations across Australia including the largest rural radio network developed here by Rural Press.

Commercial radio stations are upset at the government's plans for the introduction of digital broadcasting. Commercial television interests will be protected from new competitors for six years after the introduction of digital television - see 'Bandscan Australia' June 1998 - while commercial radio interests will face competition from the start of the digital radio broadcasting era.

Spectrum Auction

The government has sold off more spectrum space in the 800 and 1800MHz bands making around \$A350 million (£133 million) in the process. The main player was Telstra purchasing around \$A177 million (£67 million) worth of spectrum. Mobile carriers Optus and Vodaphone bought spectrum to expand their digital networks, and new players AAPT, Hutchinson and OzPhone bought parts of the 800MHz spectrum, it is thought, to allow for them to set up a fourth mobile telephone network.

Radio Australia Reception

Martyn Gardiner from Portsmouth has been onto Radio Australia again but with mixed success. He has managed to bring in RA clearly on 9.500MHz in the evenings from 2130UTC until shutdown. Although he can make out this transmission before 2100UTC by using one sideband, he says that there is strong interference from another station.

Martyn has tried 15.415MHz and 17.750MHz in the mornings but with no success and the 11.660MHz signal in the afternoons is satisfactory from 1430-1500UTC but after that, another station interferes.

James Duckworth from Herts has got RA on 15.510, 15.415, 11.880, 17.750 and 9.710MHz all at around 0825UTC on 19 April. At other times he has pulled in RA on 15.415 and 15.510MHz at around 0635UTC and 21.725MHz at 0600UTC. James operates from home which he says is on the top of a 150m hill. His equipment includes an Eddystone 830/9 and a Grundig Satellite 700 run from a 11m longwire trailed around his attic. BRIAN ODDY G3FEX, THREE CORNERS, MERRYFIELD WAY, STORRINGTON, WEST SUSSEX RH20 4NS

_M&S

etting away from it all may have more than one meaning for the listeners who reside in a city or town because a high level of electrical noise is always present in such places, which can make radio reception quite difficult. A holiday in a remote location may well provide them with an opportunity to search the bands in an 'electrically quiet' environment.

The details of your reception in the broadcast band during a recent holiday would be very welcome here for inclusion in this column. Please send them to me at the above address.

Long Wave Reports

Note: I.w. & m.w. frequencies in kHz; s.w. in MHz; Time in UTC (≃GMT).

Unless otherwise stated, all logs were compiled during June.

Most of the channels in this band are shared by several stations. During daylight the ground waves from one or more of them may reach a point of reception but after dark the sky waves from some of the other occupants may arrive and it is that factor which makes monitoring each channel worthwhile.

David Stevenson has been doing just that in Swansea and at 0437UTC on June 11 he picked up a weak broadcast in Turkish under the Polish Raszyn Reserve transmission on 225kHz. It probably came from the co-channel TRT 600kW outlet at Van, Turkey, but no ident was heard.

One of the most interesting channels is 189kHz, which is shared by Tbilisi, Georgia (500kW) and Caltanissetta, Italy (10kW); also Gufuskalar, W.Iceland (300kW), which is a recent addition. Quite often Brian Keyte (Gt.Bookham) has received Gufuskalar after midnight - on June 23 he rated the transmission SINPO 34443 at 0030UTC. During some evenings the sky waves from Caltanissetta reach the UK. They were received between 2040 & 2100UTC on June 30 by Fred Pallant in Storrington. He clearly heard music and song followed by a conversation in Italian.

Medium Wave Reports

There was no indication in the reports that any of the broadcasts from m.w. stations in E.Canada and E.USA reached the UK at night during June. In contrast, the sky waves from some of the m.w. stations in the Middle East, N.Africa, Europe and Scandinavia did reach the UK at night - see chart. Nevertheless the conditions were noted by Eddie McKeown (Newry) and others as poorer than expected.

Good reception of BBC R.Gloucestershire via the new 500W outlet at Stow on the Wold on 1413kHz was noted during daylight by John Court in Birmingham. Following a report to the station he received a letter of confirmation in early June. Reports from other areas would be welcomed by the station engineer. Send them to Mr Roy Preece, BBC Radio Gloucestershire, London Road, Gloucester GL1 1SW.

Short Wave Reports

Much to the disappointment of some listeners the 25MHz (11m) band remained unused during June.

In contrast, the 21MHz (13m) band was a hive of activity during daylight. The occupants therein include DW via ? 21.680 (Eng to Africa 0600?-0650?) rated 43343 at 0616 by Chris Shorten in Norwich; UAER, Dubai 21.605 (Ar to Eur 0615-1030) 44444 at 0936 by David Hall in Morpeth; UAER, Dubai 21.605 (Eng to Eur 1030-1100) 25343 at 1038 by Tony

Hall in Freshwater Bay; R.Portugal Int via Sines 21.720 (Port to Africa 0900-1100) 55555 at 1040 by Sheila Hughes in Morden; RAI Rome 21.520 (It to Africa 0600-1300) 23222 at 1207 Thomas Williams in Truro; Vatican R, Italy 21.850 (It to S.America 1200-1230) 23343 at 1220 by Robert Hughes in Liverpool; R.Prague via Rimavska Sobota 21.745 (Eng to E.Africa, M.East 1300-1330) 43323 at 1300 by Bernard Curtis in Stalbridge; BBC via Ascension Is 21.660 (Eng to Africa 1100-1700) 33333 at 1305 by Robert Connolly in Kilkeel; DW via Wertachtal 21.705 (Ar to M.East 1300-1559) 54454 at 1309 in Newry; RFI via Issoudun? 21.580 (Fr to S.Africa 0900-1600) 43444 at 1319 by John Eaton in Woking; BBC via Cyprus 21.470 (Eng to E.Africa 1400-1700) 35434 at 1440 by Simon Hockenhull in E.Bristol; R.Portugal Int via Sines 21.655 (Port to Brazil 0800-2100) SIO433 at 1455 by Philip Rambaut in Macclesfield; RAI Rome 21.535 (Tt [Football] to Lat Amer, Africa 1330-1700, Sun only) 44444 at 1539 by Rhoderick Illman in Oxted; WYFR via Okeechobee, USA 21.525 (Eng, Fr, Port to Eur, Africa 1600-2000) 34433 at 1609 by Darren Beasley in Bridgwater; DW via Kigali, Rwanda 21.560 (Ger to M.East 1400-1755) 45333 at 1630 by Ernest Wiles in NE.Bedford; UAER, Dubai 21.605 (Eng to Eur 1600-1640) 54444 at 1635 by Stan Evans in Herstmonceux; HCJB Quito, Ecuador 21.455 (Eng [u.s.b. + p.c.] to Eur 1900-2200) 22222 at 2043 by Richard Reynolds in Guildford.

BEVIEI

RIDHS

The new 18MHz (15m) band is being used by Christian Science BC to reach listeners in C.Africa. Their transmission via WSHB Cypress Creek, USA on 18.930 (Eng 1700-1800 Tues, Thur, Sat) was rated 44344 at 1745 by Vera Brindley in Woodhall Spa.

Noted in the 17MHz (16m) band during the morning were R.Australia via Shepparton 17.750 (Eng to Asia 0600-0900), rated 25532 at 0730 by David Edwardson in Wallsend; DW via Rwanda? 17.800 (Eng to Africa 0900-0950) 44333 at 0904 in Oxted; R.Austria Int via Moosbrunn 17.870 (Eng, Ger to

Australasia 0930-1030) 44434 at 0930 in Truro; AIR via Bangalore 17.387 (Eng to Pacific areas 1000-1100) 33222 at 1010 in Morden; R.Pakistan, Islamabad 17.835 (Eng to Eur 1100-1120) 44343 at 1104 in Freshwater Bay, IoW; R.Sweden, Stockholm 17.870 (Eng to USA 1130-1200) 45544 at 1145 in Bridgwater; R.Bulgaria, Sofia 17.585 (Eng to Eur 1100-1200) 44444 at 1155 in Herstmonceux.

During the afternoon R.Romania Int 17.770 (Eng to Eur? 1300-1356) was 43232 at 1307 in Newry; DW via Wertachtal 17.845 (Ger to S/SE.Asia 0600-1355) 33233 at 1315 in Liverpool: REE via Noblejas? 17.755//17.715 (Sp to S.America 0900-1900) 45444 at 1320 in Woking; Channel Africa via Meyerton 17.675 (Eng to W.Africa 1300-1455 Sat/Sun) 44444 at 1410 by Bill Griffith in W.London; BBC via Ascension Is 17.830 (Eng to W/C.Africa 0730-2100) 33553 at 1430 by John Parry in Larnaca, Cyprus; RCI via Sackville, Canada 17.820 (Eng, Fr to Eur, Africa 1330-1500 Mon-Sat) SIO333 at 1500 in Macclesfield; Africa No.1, Gabon 17.630 (Fr to W.Africa 0700-1100, 1200-1600) 55544 at 1504 by Martin Goodey in St.Mary's, Isles of Scilly.

Later, VOA via Morocco 17.895 (Eng to Africa 1600-1900) was 43545 at 1800 in NE.Bedford; Israel R, Jerusalem 17.545

LONG WAVE CHART

Freq (kHz)	Station	Country	Power (kW)	Listener
153	Bechar	Algeria	1000	I*
153	Donebach DLF	Germany	500	A.B.D*, E.F.G.H*, I, J
162	Allouis	France	2000	A,B,D*,E,F,G,H*,I,J
171	Nador Medi-1	Morocco	2000	A,F
171	B'shakovo etc	Russia	1200	A*,D*,E,F,G,I*,J
171	Lvov	Ukraine	500	B*,G*
177	Oranienburg	Germany	750	A,B,D*,E,F,G,I,J
183	Saarlouis	Germany	2000	A B*, D*, E, F, G, H*, I, J
189	Gufuskalar	W.Iceland	150	C*
189	Caltanissetta	Italy	10	F
198	Droitwich BBC	UK	500	A B,D*,E,G,H* I,J
207	Munich DLF	Germany	500	A.D*,E,F,G,I*,J
207	Azila1	Morocco	800	F
216	Roumoules RMC	S.France	1400	A,D*,E,F,G,H*,I,J
225	Raszyn Resv	Poland	?	A,B*,E*,F,G*,H*,I*
225	Van TRT-1	Turkey	600	*
234	Beidweiler	Luxembourg		A,B*,D*,E,F,G,H*,I,J
243	Kalundborg	Denmark	300	A,D*,E,F,G,I,J
252	Tipaza	Algeria	1500	E*,B*,I*
252	Atlantic 252	S.Ireland	500	A,B*,D*,E,F,G,H*,I,J
261	Burg(R.Ropa)	Germany	200	A,B*,E,G*,I*,J
270	Topolna	Czech Rep		A,B*,D*,E,F,G,H*,J
279	Sasnovy	Belarus	500	B*,E,G*

PROMO

SUBS

Note: Entries marked * were logged during darkness. All other entries were logged during daylight or at dawn/dust

Listeners:-

(J)

- John Eaton, Woking. Sheila Hughes, Morden. Brian Keyte, Gt.Bookham.
- Eddie McKeown, Newry. George Millmore, Wootton, IoW. Fred Pallant, Storrington. Harry Richards, Barton-on-Humber. Tom Smyth, Co.Fermanagh.

- David Stevenson, Swansea Phil Townsend, E.London.

ACCESSORIES

equipment is always in stock or on orde with the manufacturer. You can include a selection of filters, a power supply o Tuner in the new finance deal.

WIDEST CHOICE

As the official U.K's largest dealer of Yaesu, Icom, Standard & Kenwood products, you'll find everything you could ever dream of under one roof. Our friendly (and non pushy) sales team will be delighted to show you around and pupply with ac work office supply you with as much coffee as you can drink.

SELLING

We're always short of good quality used gear and currently have £150,000 to spend on increasing our used stock. So if you're wanting to sell your current receiver (or accessory) for cash we would be pleased tio hear from you.



FIVE YEAR EXTENDED WARRANTY

ML&S was the first company to introduce a meaningful 5 Year cover plan for your equipment. Don't let high servicing costs put you off!

£25 DEPOSIT

Most of the products advertised by ML&S are available from a small £25 deposit and if you choose to pay more you can enjoy a reduced monthly payment.

DELIVERY TO YOUR DOOR

Our next day couriers are waiting to safely deliver your new purchase direct to your door, anywhere in the U.K. or most overseas locations.

FLEXIBLE FINANCE

Let our professional sales team tailor a finance package to suit your individual requirements. Our super new Budget Plan makes paying for your new purchase so much easier

PART EXCHANGE

We desperately need your part exchange right now - top prices paid. Don't let it depreciate over another twelve months, we'll take your current transceiver now at an agreed CASH price and still have your new rig on finance if you wish!

CASH-IN

If the value of your part exchange is greater than the value (or deposit) of the new purchase, we'll give you back the difference! Turn the value of your old gear into cash for the start of the year.

DIAL-A-DEAL

can any of our sales hot lines now - we're eagerly awaiting your call - everything sorted over the phone, model, trade-in, collection, delivery and finance! Even if you do not live locally you can still have the peace of mind feeling when dealing with ML&S! Call any of our sales hot lines now - we're

OPENING TIMES

Open 6 days a week - 9:30-6.00



MARTIN LYNCH 140-142 NORTHFI LONDON W13 9SI

ONE ONLY

As new ICOM ICR-9000 Receiver

CALL TODAY FOR THE LANGEST SELECTION OF NEW & USED F

PCR-1000DSP

It seems difficult to imagine that this PC controlled receiver has only been on the market for less than a year. Tens of thousand's have been sold (literally) world-wide and its little wonder. The specification reads

like a £2000 receiver of years ago and now that we have REDUCED the price AND are fitting the DSP module as a package deal it seems your credit card can wait no longer

Just connect to your Windows 95 PC via a serial port, plug in an aerial and go! Full 100kHz-1.3GHz.

RRP £349 + £79.95 for the DSP UT-106. ML&S Price: £299.95 for both Or £18.44 deposit & 11 x £28 p/m

Icom ICR-10E

500kHz-1300MHz, all mode.

i 💿 🚥

ad 🕢 🗶 🛑

0

ML&S Price £259

including FREE Air band scanner

guide and postage



0101

0:0 010





100kHz-2GHz, no gaps, all mode. Now with a FREE AX-400mkli scanner when ordered on our budget plan

RRP £1699 ML&S Price £1549 or £34.85 deposit & 57 x £40 p/m with a FREE AX-400mkll



Still running your 12 Volt equipment of cheapo branded power supplies? Do yourself justice (and your kit)! And introduce a proper, regulated R.F. immune FP-1030A to their lives.

- * 13.8 Volts DC at up to 25 Amps continuous Duty
- * OverLoad Protection.
- * High RFI Immunity, including
- extensive internal filtering Multiple DC Outlets including Cigar
- **Socket for Handies**
- Metres for Volts & Amps
- Only 250Wx150Hx240Dmm (9.8'x5.9'x9.5')

RRP £229 ML&S Price £149.00

NEW! AOR AR-8200

The latest in AOR's range of benchmark scanners. The new AR-8200 has arrived! Tak from AOR U.K. wondered in to our London showroom the other day with what looked like yet another scanner. Were we in for a surprise! The first comment from all of us was how solid the unit felt and excellent the audio was. In fact the audio was amongst the best we hove heard from a handlheld receiver.

Features include 530kHz-2040MHz coverage, Band Scope and 1000 'dynamic' memories, 40 programmable search banks, AM, Narrow AM, USB/LSB, WFM/NBFM. Tuning steps are from 50Hz and include the new 8.33kHz for AM Airband.

Better still, there is FREE FINANCE on this product



4.440

Only £39 deposit

TEL: 0181 - 566 1120 FAX: 0181 - 566 1207

CUSTOMER CARE: 0181 - 566 0 566

and 12 payments of £30 - ZERO APR

e-mail: sales@

& SONS ELD AVENUE, EALING,



ALL ITEMS ARE AVAILABLE ON THE ML&S BUDGET PLAN

Nuff said then. I

RRP £1795

appreciate that £1595

is a lot of money but

then the best never came cheap.

951 1425000-2ve

FREE AX-400mkll

JRC NRD 545 DSP Receiver

PLUS FREE AX-400mkll Handie Scanner!

If you actually take a look around at the receiver market and compare with fifteen years ago I'm sure you will notice there isn't quite the choice of equipment available today. Never mind. With startling performers like the new NRD-545 who cares? A summary? John Wilson paid the ultimate tribute, savina

'The NRD-545 would be welcome in any listener's station. It is a sheer delight to use, well proportioned and with very pleasing styling and appearance."

Standard AX-700mkII

50MHz-905MHz, nbfm, wbfm and am with built in panoramic display.

The final few and offered at an unrepeatable price of only £349.95

MVT-7100

Been around so long its growing a beard! 530kHz-1650MHz, all mode. Only £229.95

MVT-9000

When this first came over to the U.K. we thought EEK!! They've left the PC interface off!! Hasn't made a blind bit of difference though. You might not be able to control this scanner from a PC (who bloomin' well cares) but it shows the others where to get off when it comes to performance. And build quality, And ease of use, And., and! Just ask Graeme or Jez our TWO resident Scanner junkies!

Only £339 or £34.15 deposit and 12 x £28 p/m

AOR 5000 The AR-5000 is the alternative to the Icom ICR-8500. Similar in specification but presented in a smaller neater package. Covering 10kHz-2600MHz with all mode capability. Apparently won the Germon best wide band receiver award. So there. Also available as an '+3' version with AFC, Sync AM and noise blanker

AR-5000 Only £1295 or £30.40 deposit and 53 x £35 p/m AR-5000+3 Only £1495 or £32.13 deposit and 54 x £40 p/m

AOR AR-3000A

ML&S Price £1595

This month we're offering a brand new NRD-545 on our budget plan

and I will throw in a FREE AX-400mk11 RRP £249.95, scanner FREE!

Been around since the early nineties, the AR-3000A has found its way into many thousands of hobby and commercial applications. 100kHz-2GHz, all mode and nice and compact.

or £47.94 deposit & 59 x £40 p/m with a

£?? Call it's so low you'll order one!! (And we can offer it on Budget Plan payment)!

Yaesu FRG-100

Right back in stock after months of sell out, the FRG-100 really is an ideal receiver for those who want to start in short-wave listening but don't want to throw your money away on something cheap and nasty. (Believe me, there are plenty of cheap and nasty receivers advertised!).

30kHz-30MHz, SSB/CW and AM. FM mode receive an option.



£419.95 or £29.18 deposit and 18 x £25 p/m



THAT WORKS!!! Martin Lynch & Sons WL "Budget Plan" The

A simple solution to spreading the cost of buying equipment without huge deposits and massive monthly payments. We can even buy your part exchange for CASH and you can still walk out with a new NRD545 for under £50! (Actually £47.94)! Take a closer look at the ML&S A.R. Budget Plan - many of you already have. Call the sales desk today for any product listed in this magazine. If its available and approved by my buyers the Sales

team will quote you a monthly repayment package suited to you.

DON'T FORGET!!

You can pay off the loan much quicker if you like and even send a lump sum one month if you wish. Trade-in your old gear or add to the minimum deposit, reducing the amount of monthly repayments. You tell us what you can afford per month and we'll tell you the deposit you require.

Just call for an instant quotation!*

* Budget Plan requirements: Full time employement (or disabled/retired), over 18 and below 71, Current bank account (or building society). For instant finance please ensure you have UK driving licence and cheque quarantee/credit card or Electricity/Gas/BT bill with your current name and address. Finance subject to status. APR 19.9%.

FINANCE EXAMPLE

All examples do not include P&P.

Cash	10%	36	Total	APR	
Price	Deposit	Months@	Credit		
£289.00	£29.00	£9,44	£368.84	19.9%	

MLandS.co.uk

Martin Lynch can also offer finance terms up to 60 months. Deposits from a minimum of £25. We welcome your part exchange against any new (or used!) product, provided its clean and in good working order. Call the Sales Desk today. APR: 19.9%. Payment protection is also available up to 36 months. All units are brand new and boxed and offered with full manufacturers RTB warranty. All prices quoted for cash/cheque or Switch/Delta card. No additional charges for credit cards. Martin Lynch is a licensed credit broker. Full written details are available on request. Finance is subject to status, E&DE_£10 p&p on all major items.

REGULAR NEWS FEATURE BRONDCRST PROJECT SPECIAL COMPETITION OSL REVIEW BOOKS SUBS PROMO

(Heb [Home Sce rly] to W.Eur, N.America 0500-1855) 44444 at 1815 by Vic Prier in Colyton; WHRI South Bend, USA 17,655 (Eng to E.USA, Eur 1500-2300) 23333 at 1900 by Gerald Guest in Dudley; HCJB Quito, Ecuador 17.735 (Eng to Eur? 1900-2300?) 44344 at 2000 by Clare Pinder in Appleby; R.Nederlands via Bonaire, Ned Antilles 17.605 (Eng to Africa 1830-2025) 25333 at 2005 in Storrington; RCI via Sackville 17.870 (Eng to Eur, M.East, Africa 2000-2100) 54444 at 2010 by Tom Winzor in Plymouth; WYFR via Okeechobee, USA 17.555 (Ger, Eng to Eur, Africa 1900-2200) 34433 at 2012 in Morpeth; VOA via Greenville, USA 17.725 (Eng to Africa 2000-2200) 33333 at 2055 in Stalbridge; R.New Zealand Int 17.675 (Eng to Pacific areas? 2052 [2107 Fri/Sat] -0457) 35333 at 2104 in Guildford; R.Taipei Int via WYFR 17.750 (Eng to Eur 2200-2300) 55545 at 2246 by Martin Cowin in Kirkby Stephen; RFI via Allouis? 17.620 (Sp to C.America 2300-0000?) 22322 at 2325 in Kilkeel

In the **15MHz (19m)** band the BBC via Masirah Is, Oman **15.310** (Eng to S.Asia 0300-0915, 1000-1400) was 34533 at 0400 in Wallsend; BBC via Seychelles **15.420** (Eng to E.Africa 0400-0630 Mon-Fri, 0400-0700 Sat, Sun) 24552 at 0540 in Larnaca, Cyprus; Voice of Malaysia, Kajang **15.295** (Eng to-Asia 0455?-0825?) 34433 at 0610 in Guildford; Voice of Nigeria via Ikorodu **15.120** (Eng 0500-0700) SIO444 at 0630 by **Tom Smyth** in Co.Fermanagh; Christian Science SWB via KHBI N.Mariana Isles **15.665** (Eng to Eur 0800-0900) 35433 at 0830 in Bridgwater; R.Pakistan, Islamabad **15.530** (Eng to Eur 1100-1120) 54444 at 1103 in Norwich; R.Oman via Thumrait **15.140** (Ar to M.East 0800-1600) 32232 at 1151 in Newry; BBC via Cyprus **15.575** (Eng to M.East, E.Eur 0400-1500) 44433 at 1200 in Herstmonceux.

During the afternoon WEWN via Vandiver, USA **15.745** (Eng to Eur 1000-2200) was rated 44444 at 1258 by **Martin Dale** in Stockport; RCl via Sines, Portugal **15.325** (Eng to Eur, M.East, Africa 1330-1400) 44444 at 1330 in Truro; UAER, Dubai **15.395** (Eng to Eur 1330-1355) 54544 at 1330 in W.London; R.Romania Int **15.390** (Eng to Eur 1300-1356) 54444 at 1342 in Freshwater Bay, IoW; WINB Red Lion, USA **15.715** (Eng to Eur, N.Africa 1500-1900?) 21111 at 1515 in Liverpool; VOIRI Tehran, Iran **15.084** (Home Sce relay) 44334 at 1700 in Colyton; R.Norway Int, Oslo **15.220** (Norw to C/S.Africa 1700-1730) SI0555 at 1729 in Macclesfield; R.Sweden via Horby **15.735** (Eng to Eur? 1730-1758) 44344 at 1737 in Woodhall Spa.

Later, Channel Africa via Meyerton 15.240 (Eng to W.Africa 1800-1830) was 23223 at 1800 in Dudley; R.Nederlands via Bonaire, Ned.Antilles 15.315 (Eng to Africa 1830-2025) 22243 at 1838 by Michael Casey in Manchester; VOA via Morocco 15.410 (Eng to Africa 1600-2000) 35454 at 1839 in Storrington; R.Algiers Int, via Bouchaoui 15.160 (Eng,Sp to Eur, M.East, N.Africa 1600-2000?) 44444 at 2000 by Peter Pollard in Rugby; Voice of Russia 15.485 (Eng [WS]) 45445 at 2000 in E.Bristol; Voice of Indonesia, Jakarta 15.150 (Eng to Eur, Africa 2000-2100) 44444 at 2015 by Adam Farnsworth in Bridgnorth; WWCR Nashville, USA 15.685 (Eng to N.America, Eur 1100-2200) 44333 at 2024 in Woking; VOA via Botswana? 15.445 (Eng to Africa 1900-2200) 54444 at 2032 in Plymouth; R.Cairo, Egypt 15.375 (Eng to W.Africa 2030-2200) 33343 at 2045 in Oxted; RCI via Sackville 15.325 (Eng to Eur, Africa 2000-2129) 55555 at 2058 in St.Mary's, IoS; Christian Science SWB via WSHB 15.665 (Eng to Eur 2100-2200) 43333 at 2115 in Stalbridge; AWR-Asia via KSDA Guam 15.310 (Eng to NE.Asia 2130-2200) 22212 at 2130 in Morden; R.Taipei Int via WYFR 15.600 (Eng to Eur 2200-2300) 44444 at 2200 in NE.Bedford; RAE Buenos Aires, Argentina 15.345 (Sp to S.America 0000?-0100?) 34443 at 0045 in Kilkeel.

R.Australia has been reaching the UK well in the **13MHz** (**22m**) band during the early morning. Their broadcast to Pacific areas on **13.605** (Eng 0000-0800) was rated SIO444 at 0517 by Francis Hearne in E.Bristol. Also mentioned in the reports were Vatican R, Italy **13.765** (Eng to Africa 0630-0700) rated 35354 at 0630 in Manchester; R.Austria Int via Moosbrunn **13.730** (Eng to Eur 0730-0800) 55454 at 0745 in Herstmonceux; UAER, Dubai **13.675** (Ar to Eur 0615-1030) 55534 at 0835 in St.Mary's, IoS; SRI via Sottens? **13.685** (Eng,

LO	CAL RADIO	СН	ART		Freq (kHz)	Station	ILR BBC	e.m.r.p {kW)	Listener
Freq	Station	ILR	e.m.r.p	Listener	1260	Brunel CG, Bristol	1	1.60	J
(kHz)	Station	BBC	(kW)	Listener	1260	R.York	B	0.50	A
558	Spectrum, London	000	0.80	B,C,G,H,J	1296	Radio XL, Birmingham	-	5.00	A,G,H,J*K
585	R.Solway	В	2.00	A	1305	Magic AM, Barnsley Premier via ?	1	0.15	A C,G,H,J*
603	Cheltenham R.	1	0.10	A G,H,J	1305	Touch AM, Newport	1	0.20	H'1 M'a'u'n
603	Capital G,Litt'brne	1	0.10	C,G,H,K	1323	Capital G.Southwick	1	0.50	C,G,H,K
630	R.Bedfordshire(3CR)	В	0.20	B_C,F.G,H,K	1323	SomersetSnd,Bristol	В	0.63	A.J
630	R.Cornwall	В	2.00	A,H,J	1332	Premier, Battersea		1.00	C,G,H,J*
657	R.Clwyd	8	2.00	A,G,H,J,K	1332	CI.Gold 1332,Pt'bo	1	0.60	A
<u>657</u> 666	R.Cornwall	B	0.50	A.B.H.J	_1332	Wiltshire Sound	в	0.30	
666	Gemini AM, Exeter R.York	В	0.34	A,G,H,J	1359	The Breeze, Chelms'd	1	0.28	H G
729	BBC Essex	B	0.20	A,G,K	359	Cl.Gold C9, C'try	1	0.27	G
738	Hereford/Worcester	B	0.037	C,E,G,H,K A B D,E G,	1359	R.Solent	B	0.85	С*,Н
100	Thereford a trained and	0	0.007	H,J*,K	1359	Touch AM, Cardiff	1	0.20	J
756	R.Cumbria	В	1.00	A	1368 1368	Southern Counties R	8 8	0.50	B.C*.G.H,J*,K
756	R.Maldwyn, Powys	ł	0.63	G,H.J	1413	Wiltshire Sound R.Gloucester via ?	B	0.10 0.50	8
765	BBC Essex	В	0.50	C.E.G.H	1413	Premier via ?	I	0.50	C*,G,H,J*
774	R.Kent	В	0.70	C,G,H,K	1413	Yks Dales R, Skipton	1	0.10	A
774	R.Leeds	B	0.50	A,G	1431	The Breeze, Southend	1	0.35	C,G,K
774	Cl.Gold 774, Glos	1	0.14	A,G,H,J	1431	Cl.Gold, Reading	1	0.14	G,H
792	Cl.Gold 792, Bedford		0.27	C,E,G,K	1449	R.Peterboro/Cambs	В	0.15	A.G.H
792	R.Foyle	8	1.00	A.I	1458	R.Cumbria	В	0.50	A
801 828	R.Devon & Dorset	В	2.00	A.D.G.H.J.K	1458	R.Devon & Dorset	В	2.00	AHJ
828	CI.Gold 828, Luton	4	0.20	C,G,K	1458	Sunrise, London	1	50.00	C* G,H,J*
828	2CR CG, Bournemouth Townland R, Ulster	1	0.27	H J	1458	Asian Netwk Langley	В	5.00	C
837	R.Cumbria/Furness	B	1.50	A	1476	CountySnd,Guildford	1	0.50	A,B*,C*,F*,G.
837	Asian Netwk Leics	B	0.45	A.C.G.H.K	4.405				H,J*,K
855	R.Devon & Dorset	B	1.00	C,H,J	1485	Cl.Gold, Newbury	1	1.00	G
855	R.Lancashire	B	1.50	A	1485 1485	R.Merseyside	8	1.20	A,H,I
855	R.Norfolk, Postwick	B	1.50	C,G,K	1503	Southern Counties R R.Stoke-on-Trent	8 8	1.00	A,H,I B,C,G,H,K A,E*,F*,G,H
855	Sunshine 855,Ludlow	1.	0.15	B,G,J	1521	Heartbeat 1521AM,NI	I	0.50	A,I
873	R.Norfolk, W.Lynn Brunel CG, W.Wilts	В	0.30	C,G,H,K	1521	Fame 1521, Reigate	1	0.64	C,G,H,K
936	Brunel CG, W.Wilts	1	0.18	C,G,H,J*	1530	R.Essex	B	0.15	C E,G H,K
936	Yks Dales R, Howes	1	1.00	A	1530	CI.Gold W.Yorks	1	0.74	A.G
945	CI.Gold GEM_Derby	1	0.20	A,B	1530	Cl.Gold Worcester		0.52	A,G,H
945	Capital G, Bexhill Gemini AM, Torquay		0.75	C.G.H.K	1548	R.Bristol	В	5.00	HJ
954 954	Cl.Gold 954, H'ford		0.32	G,H,J C*,G	1548	Capital G, London		97.50	C*,G,H
963	Asian Sd, Manchester	1	0.16	Δ	1548	Magic AM, Merseyside	1	4.40	Α
963	Liberty R. Hackney	1	0.80	A,C,G,H	1548	Forth AM, Edinburgh		2.20	В
972	Liberty R, Hackney Liberty R, Southall R.Devon & Dorset	i i	1.00	C.G	1557	R.Lancashire	B	0.25	A
990	R.Devon & Dorset	B	1.00	AGHJ	1557	Mellow, Clacton	-	0.125	G
990	CI.G.WABC, Wolv'ton	1	0.09	B,G	1557	Cl.Gold 1557,N.hant Capital G, So'ton		0.76	G,K C*.G,H
999	C.Gold GEM Nott ham	1	0.25	G	1584	KCBC, Kettering	1	0.04	B,E*
999	Red Rose 9-99 P'stn	í.	0.80	A	1584	London Turkish R	1	0.20	C.G
999	R.Solent	В	1.00	C,E*,G,H,K	1584	R.Nottingham	В	1.00	E*,G
999	Valleys R, Aberdare	1	0.50	J	1584	R.Shropshire	B	0.50	A,G
1017	CI.G.WABC, Shrewsb'y	1	0.70	A,G,J*,K	1602	R.Kent	В	0.25	BCE*,GHK
1026	R.Cambridgeshire	В	0.50	B,C,G,K					
1026	Downtown, Belfast	D	1.70	A.I	Note: E	ntries marked * were log	gged du	iring darkr	ess. All other
1026 1035	R.Jersey RTL Country 1035	8	1.00	G.H,J	entries	were logged during dayl	ight or	at dawn/d	usk.
1035	R.Sheffield	B	1.00	B,C,G,H,J*					
1035	N.Sound 2, Aberdeen	1	0.78	A,G*	Listene	rs:-			
1116		B	1.20	A,B,G	7.6.1	Debath Occurrent 1/211 - 1			
1116		B	0.50	C,G,H,J	(A) (B)	Robert Connolly, Kilkeel			
1116	Valleys R.Ebbw Vale	ĩ	0.50	J*	(C)	John Court, Birmingham John Eaton, Woking,	1.		
1152	LBC 1152 AM	1 2	3.50	C,G,H	(D)	Simon Hockenhull, E.Bri	istol		
1152	Pic'ly 1152, Manch'r	1	1.50	A	(E)	Sheila Hughes, Morden	13101.		
1161	R.Bedfordshire(3CR)	В	0.10	C,G,K	(F)	Rhoderick Illman, Dxted			
1161	Brunel CG, Swindon	1	0.16	A,G	(G)	Brian Keyte, Gt.Bookhar	m		
1161	Magic AM, Humberside		0.35	A	(H)	George Millmore, Woot	ton, lo	N.	
1161	Southern Counties R	B	1.00	C.G.H	(1)	Tom Smyth, Co.Fermana	igh.		
1170	GNR, Stockton	1	0.32	A	(J)	David Stevenson, Swan	sea.		
1170	Capital G.Portsm'th		0.50	G.H	(K)	Phil Townsend, E.Londo			
1170	Swansea Snd, Swansea		0.58	A,J					
1170 1242	1170AM, High Wycombe Capital G, Maidstone		0.25	CGK					
1242	loW Radio, Wootton		0.32 0.50	G.K D,H					
1251	C.G Amber, Bury StEd		0.50	G,K					
1401	o.o. anoo, oury otcu		0.70	Q.N					

lt, Ger, Fr to Australasia 0830-1030) 34553 at 0847 in Larnaca, Cyprus.

After mid-day R.Sweden via Horby 13.740 (Eng to Asia, Pacific 1330-1400) was 43433 at 1335 in Freshwater Bay, IoW; Vatican R, Italy 13.765 (Eng to Asia 1540?-1610) 55545 at 1600 in NE.Bedford; DW via Nauen 13.610 (Fr to Africa 1700-1800) 54555 at 1715 in Liverpool; Vatican R, Italy 13.765 (Eng to Africa 1730-1800) 44444 at 1734 in Woodhall Spa; R.Ukraine Int, Kiev 13.590 (Ger to Eur 1700-1800) 44334 at 1740 in Colyton; WHRI via Noblesville, USA 13.760 (Eng to E.USA, Eur 1500-2100) 44444 at 2007 in Morpeth; Christian Science SWB via WSHB Cyprus Creek, USA 13.770 (Eng to Eur 2000-2100 Wed & Sun) 33333 at 2012 in Plymouth; R.Havana Cuba 13.715 (Eng to Eur 2030-2130) 32222 at 2030 in Appleby; R.Havana Cuba 13.605 (Eng [u.s.b.] to Eur 2030-2130) SIO343 at 2034 in Woking; R.Austria Int via Moosbrunn 13,730 (Sp to Africa 2030-2100) 44233 at 2040 in Rugby; RCI via Sackville 13.650 (Eng, Fr to Eur, Africa 2000-2200) 44444 at 2101 in Oxted; WINB Red Lion, USA 13.790 (Eng to Eur, Africa 1700-2200) 32222 at 2123 in Stockport; RCI via Sackville 13.670 (Eng to Eur, Africa 2000-2130) 24232 at 2126 in Newry; R.Damascus, Syria 13.610 (Eng to America, Pacific 2105-2205) 44544 at 2147 in Bridgwater; R.Nederlands via Flevo 13.700 (Du to Africa 2130-2225) 44444 at 2157 in Truro; WEWN Birmingham, USA 13.615 (Eng to N.America 2130-

14

2300) 23322 at 2250 in Kilkeel; Christian Science BC via WSHB Cyprus Creek, USA 13.770 (Eng to S.Eur, W.Africa 2300-0000 Wed & Sun) 43333 at 2300 in Stalbridge.

R.New Zealand has been reaching the UK in the 11MHz (25m) band. Their broadcast to Pacific areas on 11.905 (Eng 0459-0800) was rated 23312 at 0615 in Newry. Also noted during the morning were the Voice of Greece, Athens 11.645 (Gr, Eng to Eur, Australia 0600-0800), rated SIO333 at 0650 in Woking; HCJB Quito 11.960 (Eng to Eur 0700-0900) 45554 at 0805 in Wallsend; R.Prague, Czech Rep 11.600 (Sp, Fr, Cz to Eur 0730-0857) 55555 at 0814 in Plymouth; R.Korea Int via Sackville, Canada 11.715 (Eng to S.America 1030-1100) 34334 at 1043 in St.Mary's, IoS.

During the afternoon R.Finland via Pori 11.900 (Eng to W.Eur, USA 1230-1255 Mon-Sat) was 33333 at 1235 in Truro; ERT Tunisia 11.730 (Nat prog 0600-1710) 43333 at 1320 in Stalbridge; R.Japan via Sri Lanka 11.880 (Eng to Asia 14001500) 22322 at 1400 in Dudley; R.Jordan via Al Karanah 11.690 (Eng to W.Eur, E.USA 1000-1630) 33333 at 1430 in W.London; R.Cairo, Egypt 12.050 (Ar [Home Sce relay] to Eur, N.America) SIO222 at 1515 in Macclesfield; R.Australia via Shepparton 11.660 (Eng to Asia 1330-1700) 43444 at 1620 in Freshwater Bay, IoW; BBC via Skelton & Woofferton, UK 12.095 (Eng to Eur, N/W.Africa 0400-2000) SIO444 at 1700 in Co.Fermanagh; WWCR Nashville, USA 12.160 (Eng to N.America, Eur 1400-2200) 44344 at 1715 in Liverpool.

Later, R.Pakistan, Islamabad 11.570 (Ur to Eur 1700-1900) was 44434 at 1825 in Colyton; R.Australia via Shepparton 11.880 (Eng to Pacific areas 1700-2130) 23443 at 1854 in Storrington; China Nat.R, Taiwan 11.100 (Ch) 33343 at 1856 by Robert Shacklock in Westwood, Notts; Voice of Vietnam, Hanoi 12.020 (Eng to Eur 1900-1930) 24333 at 1904 in Manchester; Voice of the Mediterranean, Malta via Russia 12.060 (Eng to Eur 1900-2000 [Not Fridays]) 43543 at 1905 in

ME		/E CH	ART		Freq (kHz)	Station	Country	Power (kW)	Listener	Freq (kHz)	Station		ower (kW)	Listener
Freq	Station	Country	Power	Listener	819		Poland	300	F*	1251	Huisberg	Netherlands	10	E*_]*
(kHz)	Station	oountry	(kW)	LISTONICI	819		Spain	5	E*	1260	SER via ?	Spain	?	E*
520		Germany		E*,I	828 828	Rotterdam Barcelona(SER)	Holland Spain	20 50	<u>A*,E*,J</u>	1260	Guildford (V) Neumunster(DLF)	UK Germany	0.5	A,J E*,F*
531	Ain Beida Berg	Algeria Germany	<u>600/300</u> 20	A*,C,F*,I* A*,E*,F,I*	837	Nancy	France	200	H*,I*	1269	COPE via ?	Spain	?	* *
531	RNE5 via ?	Spain	?	E*,F,I	837	COPE via ?	Spain	?	A*,E*,F*,I* A*,C*,F*	1278	Dublin/Cork(RTE2	Ireland (\$)	10	D.E*.H.I
540	Wavre	Belgium		A*, B, E*, F, H*, I*, J	846 855	Rome Berlin	Italy Germany	540 100	E*,I	1287 1287	RFE via ? Lerida(SER)	Czech Rep. Spain	400	E*,F*
_540 549		Morocco		F*,I* A*,B*,F*,I*	855	RNE1 via ?	Spain	?	A*,E*,F*,I*	1296	Valencia(COPE)	Spain	10	A*
549		Algeria Germany		A,B*,F,I*,J	864	Santah	Egypt	500	A*,F*	1296	Orfordness(BBC)	UK	500	D.H
558	Espoo	Finland	100	F*	864 864	Paris Socuellamos(RNE1)	France Spain	300	A,F,J*,J	<u>1</u> 305 1305	Rzeszow RNE5 via ?	Poland Spain	100	E*
558		Spain		A,F*,I*	873	Zaragoza(SER)	Spain	20	E*,F*,J*	1314	Kvitsoy	Norway	1200	A,E*,F*,G,I*
567		Ireland (S) Spain		A*,D,F.H, I,J,L C,F*,I*	873	Enniskillen(R.UI)	UK	1	E*	1323	W'brunn (V.Russia)	Germany	1000/150	E
576	Muhlacker(SDR)	Germany	500	A*,E*,F* I*	882 882	COPE via ? Washford(BBCWales)	Spain	?	A*,E*,F*	1332	Rome	Italy	300	A*,E*,F* D,F*,H,I
576		Spain	50	F*,I*	891		Algeria	600/300	A,B,D,F,H,I,J A*,B* <u>E*</u> ,F*	1341	Lisnagarvey(BBC) Tarrasa(SER)	Ireland (N) Spain	100	A*,E*
585 585		Austria France	600 8	A,F,J	900	Brnc(CRo2)	Czech Rep	25	A*,E*,F*	1350	Nancy/Nice	France	100	A*
585		Spain		A*,E*,F*,I*	900		Italy	600	A*,E*	1350	Cesvaine/Kuldiga	Latvia		A*,F*
585	Dumfries(BBCScot)	UK	2	E*	900 909		Spain UK	140	A,E,H,I	1359 1368	Madrid(RNE) Foxdale(Manx R)	Spain IoM	600 20	E* D*.E*.G.H.I
594 594		Germany Morocco		A*, E*, F*	918		Slovenia	600/100) A*,F*	1377	Lille	France		A,F,I,J
594		Portugal	100	<u>A*,E*,F*</u> F*	918	Madrid(R.Int)	Spain	20	A*,F*,I*	1386	Bolshakovo	Russia	2500	E*,F*
603	Lyon	France	300	1	927 936		Belgium Germany	300	A.E*,F.L.J E*,F*	1395 1395	TWR via Fllake	Albania	500	E*
603		Spain	50	E*.1*	936	Lvov	Ukraine	500	E ,r	1404	Lopic Brest	Netherlands France	120/40	E*,F,I*,J
603 603		Tunisia UK	10	D.E [*] .H	954	Brno (CRo2)	Czech Rep.	200	F*	1413	RNE5 via ?	Spain	?	E,F* 1*
612		Ireland (S)		A*, D, F, H, I, J	954	Madrid(CI)	Spain	20	F*	1422	Heusweiler(DLF)	Germany		A*,E*,F*
612		Morocco	300	A*	963 963		Finland Ireland (S)	600 10	E*,F*,I* H*,I*	1431 1440	Kopani Marnach(RTL)	Ukraine Luxembourg	_ 500 1200	E.F*.H.I.J
612 621		Spain	10	F*,[*	972		Germany	300	E*,F*,I*	1440	Damman	Saudi Arabia		B*.C*
621		Belgium Spain	10	A*. <u>B.E*.F.J</u>	981	Alger	Algeria	600/300		1449	Squinzano (RAI)	Italy	50	A*
621	Barcelona(OCR)	Spain		E*,F*	990 990		Germany	300	B*,F*	1449	Monchegorsk	Russia	42	1* **
630		Germany	100	4	990		Spain UK	10	E*	1449	Redmoss(BBC) Monte Carlo(TWR)	UK Monaco	1000/400	A*,C*,E*,F*,J*
630 630		Norway Tunisia	100 600	A*.F*	990	Tywyn(BBC)	UK	1	D,1*	1476	Wien-Bisamberg	Austria	600	1*
639	Praha(Liblice)	Czech	1500	E*,F*	999 999		Germany	20	E*	1485	SER via ?	Spain	?	1*
639		Spain		C,E*,A*,F*,I*	1008		Spain Holland	50 400	A E*,FIJ	1494 1494	Clermont-Ferrand St.Petersburg	France Russia		A* E*
648 648		Spain UK		E*,I*	1017		Germany	600	E*,F*	1503	Stargard	Poland	1000	A*
657		Italy		A*,B,D,F,J A*	1017		Spain	?	*	1503	Tarragona(SER5)	Spain	5	
657	Madrid(RNE5)	Spain	20	A*,E*,F*,I*	1026		Spain	?	1*	1512	Wolvertem	Belgium	300	A*,B*,E*,F*,I
657	Wrexham(BBCWales)			B,C,D,H	1035		Portuga Germany	1 20 20	F	1521	Kosice(Cizatice)	Slovakia	600	J_K*,L*
666 666	MesskirchRohrd(SWF) Sitkunai(R.Vilnius)	Germany Lithuania	150 500	A*,I*	1044		Morocco	300	F*	1521	Duba			A*,F*
666		Portugal	135	E*.F*	1044		Spain	10	F*	1530	Vatican R	Italy	150/450	A*,E*,F*
666	Barcelona(SER)	Spain	50	•	1053 1053		Spain UK	10	A.F.H.I.J	1539 1539	Mainflingen(ERF) SER via ?	Germany		E* F*
675		Holland	120	A* E* FIJ	1055		Denmark	250	E*.F*	1557	Nice	Spain France		A*,C*
<u>684</u> 684		Spain Yugoslavia	2000	A* C*,E*,F*		R.Uno via ?	Italy	?	F*	1566	Samen	Switzerland	300	F*
693		UK		A*,F,I,J	<u>1071</u> 1071		France	?	E*	1575	Genova	Italy		A*
693		UK	1	H	1071		France Spain	20	p+	1575 1584	SER via ? SER via ?	Spain Spain		C*.F*.I*
702		Germany Monaco	5 40	A*			UK	?	A*	1593	Holzkirchen(VOA)	Germany		E*.F*
702		Spain		*	1080		Poland	1500	E*	1602	SER via ?	Spain	?	A*,F*,I*
711	Rennes 1	France	300	A,B,FJ,J	1080		Spain UK	2	E*,F*,I*	1602	Vitoria(EI)	Spain	10	F* 1*
720		Ireland (N)		H			Slov <u>akia</u>	1500	A,F,I F* F*	1602 1611	R.Beograd Vatican R	Yugoslavia Italy	15	1.
720 720	Norte Lots Rd,Ldn(BBC4)	Portugal UK		E* A*.D.E.I	1107	AFN via?	Germany	10	E*,I*					
729		Ireland (S)		B.F.H.I	1107		UK	?	A,F.J	Note: E	ntries marked * were	e logged during d	larkness. Al	l other entries
729		Spain	?	A*, E* F1*	1116		Italy Belgium	150 20	p*	were lo	ogged during daylight	or at dawn/dusk	κ.	
738		France Spain		B.F A*,C*,E*,F*	1125		Spain	?	F*	Listene	rs:-			
747		Holland		A*,B,E*,F,H*,I*,J	1125		UK	1	D,I					
756	Braunschweig(DLF)	Germany		A*,E*,F*,I*	1134	Murmansk & Saransk COPE via ?		75 & 30	C+	(A)	John Eaton, Woking			
756		Spain	5	*			Spain Yugoslavia	600/120	1	(B) (C)	Sheila Hughes, Mor Rhoderick Illman, Ox			
756		UK Switzerland		E*,F A*.E*.F*	1143	AFN via ?	Germany	1	A*	(D)	Brian Keyte, Gt.Book			
774	Enniskillen(BBC)	Ireland (N)	1	E*.H	1143	Stuttgart(AFN)	Germany	10	E*	(E)	Eddie McKeown, Ne	wry.		
774	RNE1 via ?	Spain	?	A* F* F* I*	1143		Spain Spain	2	A*, <u>F*,I*</u>	(F) (G)	George Millmore, W Clare Pinder, while in	ootton low.		
783 783		Germany	100 /	A*.E*.F*	1161	Ain-Salah	Algeria	5	F*	(U) (H)	Tom Smyth, Co.Ferm	ianagh		
		Portugal France		*	1179	Solvesborg	Sweden	600	A,E*,F*	(1)	David Stevenson, Sv	vansea.		
792	Lingen(NDR)	Germany	5 ,	4*,E*	1188		Belgium	125	A,E*,J	(J)	Phil Townsend, E.Lor			
792	Sevilla(SER)	Spain	20	E#			Hungary Germany	135 300	F*	(K) (L)	Thomas Williams, Tr Tom Winzor, Plymour			
		UK Germany	300	H E*	1197	Virgin via ?	UK	?	A.F.H.I.J	()	chine of, rightod			
		Spain	?	E*,F* *			UK	?	A.F.H.I					
810	Volgograd	Russia	150	* [*	1224 1224		Holland Spain	50	A,E*					
		Spain	20	*,F* A*,C*,D,H	1233		Belgium	5	E*					
		UK Egypt	100 A	A*,B*,C*,F*	1233	Virgin via ?	UK	?	A					
		France	50	*			France	150						
					1251	Marcali	Hungary	500	E*					

TPC			۸DT		Freq (MHz)	Station	Country	UTC	DXer	Freq (MHz)	Station	Country	UTC	DXer
INC	FICAL DAIN		AKI		4.820	R.Botswana, Gaberone	8otswana	2040	F.H.I.J.O	5.025	R.Rebelde, Habana	Cuba	1938	F
Freg	Station	Country	UTC	DXer	4.822	R.Mauritanie	Mauritius	2130	0	5.025	R.Uganda, Kampaia	Uganda	1943	F,J,K
(MHz)	Station	COUNTRY	010	DVet	4.825	R.Educadora, Braganca	8razil	2202	С	5.030	AWR Latin America	Costa Rica	0200	A,B
3.255	BBC via Meyerton	S.Africa	2022	DITKALOB	4.828	ZBC R-4	Zimbabwe	2000	B,K	5.030	RTM Kuching	Sarawak	2308	C
3.235	SWABC 1. Namibia	S.W.Africa	2022	B,I,J,K,N,O,P	4.830	R.Tachira	Venezuela	0339	B,J	5.035	R.Bangui	C.Africa	2034	J,K,O
3.290	Namibian BC.Windhoek	S.W.Africa		B,K,N,O	4.835	RTM 8amako	Mali	2125	B,C,J,K,O	5.047	R.Togo, Lome	Togo	1946	B,G,I,J,K,C
3.306			2021	B,K,N,O	4.845	ORTM Nouakchott	Mauritania	2140	B,K	5.050	R.Tanzania	Tanzania	1945	E,H,K
3.316	ZBC Prog 2 SLBS Goderich	Zimbabwe	1947	B,J,K,N	4.850	R.Yaounde	Cameroon	2229	B,C,I,J,K,O	5.055	RFO Cayenne(Matoury)	French Guiana	0005	В
		Sierra Leone		B,K,O	4.860	AIR Delhi	India	1858	K	5.075	Caracol Bogata	Colombia	0005	B.0
3.320	SABC (RSG) Meyerton	S.Africa	1927	B,K,O	4.865	R.Alvorada, Londrina	Brazil	2215	C	5.100	R.Liberia, Totota	Liberia	2145	HUM
3.335	CBS Taipei	Taiwan	2019	C,K	4.865	PBS Lanzhou	China	2205	Н					(different
3.365	R.Cult. Araraquara	Brazil	2329	C	4.870	R.Cotonou	Benin	2244	B.C.G.K.O.P					
3.365	GBC R-2	Ghana	2121	B,C,G,K,NO	4.885	R.Clube do Para	Brazil	2220	0	DXers:-				
3,380	NBC Blantyre	Malawi	1844	B,K	4.885	R.Difusora Acreana	Brazil	2355	B					
3.915	BBC via Kranji	Singapore	2124	B,C,I,J,M,N	4.890	REL Paris	via Gabon	0357	J	(A)	Michael Casey, Manches	ter		
				0,90	4.890	R.Port Moresby	New Guinea	1943	K	(B)	Robert Connolly, Kilkeel.			
3,955	BBC via Skelton	England	0400	A,J,R	4.905	R.Nat.N'djamena	Chad	2057	.i	(C)	John Eaton, Woking.			
3.955	Nexus, Milan	Italy	2130	M	4.910	R.Zambia, Lusaka	Zambia	2155	B	(D)	David Edwardson, Wallse	nd		
3.970	R.Korea via Skelton	England	2100	A, I, J, L, P	4,915	R.Anhanguera	Brazil	0040	B.0	(E)	Bill Griffith, SW.London.			
3.975	R.Budapest	Hungary	1900	F,I,J,L	4.915	GBC-1, Accra	Ghana	2000	A.B.F.H.I.J.K.O.P	(F)	David Hall, Morpeth.			
3.980	Nexus, Milan	Italy	1903	J	4,915	KBC Cent Sce Nairobi	Kenya	1950	K	(G)	Simon Hockenhull, E.Bris	tol		
3.985	Nexus, Milan	taly	2117	I.M.N	4,915	R.Cora de Peru, Lima	Peru	0400	A,F	(H)	Sheila Hughes, Morden.	.01.		
3.985	China R.Int via SRI		2100	A,B,J,L,P,Q	4,920	R.Quito, Quito	Ecuador	0410	A,D	(1)	Rhoderick Illman, Oxted.			
3 995	DW via Julich	Germany	2116	B.C.I.J	4.927	RRI Jambi	Indonesia	2224	C,0	(J)	Eddie McKeown, Newry.			
3.995	DW via Meyerton	S.Africa	2133	Р	4.935	KBC Gen Sce Nairobi	Kenva	2055	F,0	(K)	Fred Pallant, Storrington,			
1.005	Vatican R.	Italy	2140	BIJ.M.N	4.950	VOA via Sao Tome	Sao Tome	1930	E.F.G.H.J.K.L.O.P	(L)	Clare Pinder, while in App	loby		
1.735	Xinjiang, Urumqi	China	2258	C	4.955	R.Nac. de Colombia	Colombia	0415	B.D	(M)	Peter Pollard, Rugby.	леру.		
1.755	R.Educ CP Grande	Brazil	0335	J	4.960	VOA via Sao Tome	Sao Tome	0320	J	(N)	Vic Prier, Colyton.			
1.765	R.Rural, Santarem	Brazil	0015	В	4.965	Christian Voice	Zambia	1945	B.K	(0)	Richard Reynolds, Guildfo	urd.		
4.770	FRCN Kaduna	Nigeria	2100	B,C,E,F,G,I,J,	4.975	R.Uganda, Kampala	Uganda	1940	E,F,H,J,K,P,O	(D) (P)	Robert Shacklock, Westw	nu.		
		-		K,N,O,P	4.980	Ecos del Torbes	Venezuela	0015	B,C,H,J	(P) (Q)	Tom Smyth, Co.Fermanag			
4.777	R.Gabon, Libreville	Gabon	2046	G	4.985	R.Brazil Central	Brazil	0015	A,B,O	(U) (R)	Ernest Wiles, NE.Bedford			
4.783	RTM Bamako	Mali	2100	B,C,F,G,H,I,J,	4.903	R.Animas, Chocaya	Bolivia	0437	A,B,U A	(n)	critest writes, INE.Bedford			
				K.M.N.O.P	4.990	R.TV Malagasy	Madagascar	1841	K					
1.785	Caiari Porto Velho	Brazil	2303	C	5.010	R. Garoua	Cameroon	1917	K					
1.800	LNBS Maseru	Lesotho	2135	B,F,J	5.010									
4.815	R.diff TV Burkina	Ouagadougou		B,C,J,K,N,O,P		La V du Sahel, Niamey	Niger	2139	B.I.J.K.O					
	and a manufactor	99999999		eletel. Trately	5.025	R.Parakou	Benin	2151	BJK					

Bridgwater; Voice of Hope via Georgia **12.125** (Eng to Eur 1900-2000) 34333 at 1915 in Morden; China R.Int via ? **11.840** (Eng to Eur 1900-1955) 43444 at 1919 in Woodhall Spa; REE via Noblejas? **11.830** (Eng to Eur, Africa 2000-2055) 33433 at 2000 by **Ross Lockley** in Galashiels; BBC via Ascension ls **11.835** (Eng to W.Africa 1930-2300) 44444 at 2018 in Morpeth; R.Kuwait via Kabd **11.990** (Eng to Eur, N.America 1800-2100) 33333 at 2050 in Stockport; RCI via Sackville **11.690** (Eng to Eur, Africa 2000-2130) 42342 at 2102 in Oxted; R.Budapest, Hungary **11.700** (Eng to Eur 2100-2130) 44333 at 2100 in Appleby; R.Bulgaria, Sofia **11.720** (Eng to Eur 2100-2200) 54444 at 2150 in Norwich; BBC via Ascension ls **12.095** (Eng to S.America 2000-0200) 55455 at 2200 in Kirkby Stephen; R.Bulgaria, Sofia **11.720** (Eng to N.America 2300-0000) SIO444 at 2346 in N.Bristol.

Some of the broadcasts in the 9MHz (31m) band are intended for European listeners. Those noted came from Christian Science BC via WSHB Cypress Creek, USA 9.835 (Eng 0800-1000) rated SIO433 at 0922 in Macclesfield: R.Nederlands via Wertachtal, Germany 9.860 (Eng 1030-1225) 55555 at 1040 in Herstmonceux; R.Vlaanderen Int, Belgium 9.925 (Eng 1030-1055, also to M.East) 55555 at 1045 in Norwich; RFI via Allouis? 9.805 (Fr, Eng 0600-1400, also to M.East, N.Africa) 55444 at 1245 in Kirkby Stephen; R.Norway Int, Oslo 9.590 (Norw [Eng Sun] 1300-1330) 33333 at 1300 in Truro; Israel R, Jerusalem 9.435 (Eng 1545-1600, also to USA) 44444 at 1545 in NE.Bedford; R.Bulgaria, Sofia 9.700 (Eng 1900-2000) 44444 at 1915 in Woodhall Spa; RAI Rome 9.670 (Eng 1935-1955) 42432 at 1935 in Galashiels; Voice of Turkey, Ankara 9.460 (Tur 0800-2200, also to USA) 55534 at 1954 in E.Bristol; China R.Int, Beijing 9.920 (Eng 2000-2157) 43334 at 2000 in Dudley; Voice of Russia 9.710 (Eng [WS]) 55555 at 2010 in Bridgnorth; R.Thailand, Udon Thani 9.680 (Eng 2030-2100?) 32433 at 2035 in Rugby; R.Bulgaria, Sofia 9.700 (Eng. 2100-2200) 44444 at 2108 in Stockport.

Whilst beaming to other areas ORTM Bamako, Mali **9.635** (Fr, Ar? to W.Africa 0758-1757) was 24542 at 0820 in Wallsend; HCJB Quito, Ecuador **9.640** (Eng to S.Pacific 0700-1100) 32233 at 0824 in Morpeth; R.Yugoslavia **9.720** (Eng to E.Africa 1830-1900) 34253 at 1850 in Manchester; DW via Sines **9.640** (Eng to W.Africa 1900-1950) SIO444 at 1900 in Co.Fermanagh; R.Australia via Shepparton **9.500** (Eng to Asia, Pacific 1430-2200) 43433 at 2159 in Oxted; RCl via Sackville **9.755** (Eng [CBC progs] to USA, Caribbean 2200-0300) 33333 at 2200 in Morden.

Many of the broadcasts in the **7MHz (41m)** band are also to Europe. Some come from VOA via Woofferton, UK **7.170** (Eng 0400-0700, also to N.Africa) rated SIO222 at 0600 in

Co.Fermanagh; R.Japan via Woofferton, UK 7.230 (Jap, Eng 0500-0700) 44444 at 0613 in Newry; WYFR via Okeechobee 7.355 (Eng 0600-0800, also to Africa) 33333 at 0640 in Stalbridge; Christian Science BC via WSHB 7.535 (Various 0400-0958) 44444 at 0652 in Plymouth; Sudwestfunk via Rohrdorf 7.265 (Ger 24hrs) 44444 at 0744 in Oxted; AWR via Forli, Italy 7.230 (Eng 0900-1000) 35433 at 0951 in Bridgwater; R.Prague, Czech Rep 7.345 (Eng 1030-1057) 23322 at 1030 in Dudley; AWR via Forli, Italy 7.230 (Eng 1200-1300) 33333 at 1245 in W.London; R.Norway Int, Oslo 7.485 (Norw [Eng Sun] 1800-1830) 55555 at 1830 in St. Mary's, IoS; Voice of Greece, Athens 7.515 (Eng 1900-1910) 44333 at 1900 in Morden; R.Thailand via Udon Thani 7.210 (Eng 1900-1958) 53422 at 1900 in Galashiels; RAI Rome 7.145 (Eng 1935-1955) 33433 at 1940 in E.Bristol; Vatican R, Italy 7.250 (Eng 1950-2010) 44444 at 1950 in Bridgnorth; Polish R, Warsaw 7.285 (Eng 1930-2025) 53433 at 1950 in Herstmonceux: VOIRI Tebran 7.260 (Eng 1930-2028) 45444 at 1953 in Woking; R.Minsk, Belarus 7.210 (Various [Eng Tues 1930 & 2030, Thurs 2030] 1900-2100, 0400-0600) 53554 at 2030 in Manchester; RCI via Skelton, UK 7.235 (Eng 2000-2130, also to Africa) 43333 at 2030 in Appleby; BBC via Skelton 7.325 (Eng 2000-2230) 55444 at 2037 in Kirkby Stephen.

Logged in the **6MHz (49m)** band during the early morning were WEWN Birmingham, USA **5.825** (Eng to USA, Eur 0000-1000), rated 22222 at 0600 in NE.Bedford; R.Japan via Skelton, UK **5.975** (Eng to Eur 0600-0700) 54454 at 0612 in Newry; WWCR Nashville, USA **5.935** (Eng to USA 0100-1400) 22232 at 0730 in Colyton; SRI via Lenk? **6.165** (Eng, Fr, Ger, It to Eur 0400-1930) 54444 at 1017 in Norwich.

Later, Suddeutscher Rundfunk, Muhlacker 6.030 (Ger to Eur) was 54554 at 1700 in W.London: Polish R. Warsaw 6.095 (Eng to Eur 1700-1800) 43333 at 1730 in Morden; R.Yugoslavia 6.100 (Eng to E.Africa 1830-1900) 42343 at 1830 in Manchester; Polish R, Warsaw 6.095 (Eng to Eur 1930-2030) 44544 at 1944 in E.Bristol; RCI via Skelton, UK 5.995 (Fr, Eng. to Eur, M.East, N.Africa 1900-2100) 44444 at 2000 in Woodhall Spa; R.Finland via Pori 6.135 (Eng to Eur 2000-2030) 55555 at 2000 in Bridgnorth; BBC via Cyprus 6.180 (Eng to Eur 1700-2200) 55555 at 2045 in Liverpool: R.Austria Int via Moosbrunn 6.155 (Eng to Eur 2130-2200) 44444 at 2130 in Appleby; R.Ukraine Int 6.020 (Eng to Eur 2100-2200) 44344 at 2200 in Rugby; R.Cultura, Sao Paulo, Brazil 6.170 (Port 0800-0400) 24433 at 2212 in Guildford; R.Nederlands via Flevo 6.020 (Eng. to N.America 2330-0125) rated SIO444 at 0036 in N.Bristol; WHRI South Bend, USA 5.745 (Eng to E.USA, Eur 2200-0400) 54455 at 0300 in Morpeth.

10

000

BLANK

TST

APF

A Delightful Veal Summer of the second secon

Peter Bond, our MilAir man, reportsin with his personal findings, resulting from his 'Long Term Test' of his very own IC-R8500. After a year's use, here are his findings.

ver since John Wilson's comprehensive report on the Icom IC-R8500 appeared in SWM in September 1996, I have been in the fortunate position to have had, 'Hands on' experience with this extraordinary radio. John's review

AM

FM 1

covered primarily the facilities and specifications and reference to the review should be made for more detailed information on these aspects. This long-term look is a supplementary review seen more from the user's viewpoint.

Over the past few years several manufacturers have produced radios which have covered both the h.f. and v.h.f./u.h.f. spectrums. (I exclude from these comments the Icom IC-R9000 as it is quite simply beyond the means of most of us mere mortals!). Receivers such as the AOR AR3000A have been very competent v.h.f./u.h.f. scanners with the addition of modest performance on h.f., but could never be described as dedicated h.f. radios. I owned an Icom IC-R7100 which again was an excellent performer on v.h.f. and u.h.f. but had an h.f. conversion which could only be regarded as adequate - not an Icom conversion I might add. Consequently, the field was open for someone to produce a wide-band radio that gave well above average performance on both the h.f. and v.h.f./u.h.f. bands - Enter the IC-R8500.

Memory Mania

COM

To kick-off, I would like to make some comments regarding the memory facilities of the R8500, and dare I say it, I am also compelled to make one memory related complaint. The initial thing that I was pleased to see was that Icom have followed the path of using more banks with less channels. Some of the other receiver manufacturers continue to use fixed banks of 100 channels, and for the large percentage of users I have discussed this subject with, this is far too many -30, 40 or even 50 channels is a much more manageable size - However, Icom have come up with the perfect solution to bank sizes

The new 'cut and paste' aspect of the memory channels, is a unique feature that I am suprised no one has thought of before. Instead of having 800 channels

gives you the flexibility to expand or contract the banks to suit your own needs. For example, if you listen to the military airbands and wished to store all the London Military frequencies in one bank, (currently about 62 frequencies), you can easily expand a bank from 40 to 65 memories. This is achieved by first deleting selected memories from other banks to the free bank, (used for storing spare memories), and then allocating them to the bank of your choice. This all adds to great flexibility, the only restrictions are that each bank must retain at least one memory, and the total number of memories available to the 20 primary banks is 800. If you so wish you can expand the 800 memories by using some of the 200 available to the SKIP and AUTO banks, although you would be wise not to reduce these banks too far as you would degrade their ability to work efficiently when running searches or operating in auto - memory write mode. Now for the moan - The R8500 can only scan one

which are fixed into 20 banks of 40 channels, the R8500

bank at a time, or all the banks together, there is no facility to link and scan selected banks. Considering, even some of the most modest hand-held radios have this facility, it seems a rather glaring omission for a radio of this sophistication. Unfortunately, Icom have compounded this matter by removing one of the facilities included with the previous model, the IC-R7100. This allowed 10 user definable groups of memories to be selected throughout any of the banks by the allocation of a unique number between 0 and 9 to selected memories. Just one user defined scan is available on the R8500, which I personally feel is a step backwards. This is achieved

deselecting the 'BANK' command, and then adding the 'SELECT -CHANNEL' command to the memories of your choice, Having said that, I think that my complaint is

by



Lowe Electronics Ltd





North East, Unit 18B, Airport Industrial Estate, Newcastle, NE3 2EF, Tel 0191 214 5424, Fax 0191 214 0761, Email info@lowenewc.demon.co.uk South West, 117 Beaumont Road, St Judes, Plymouth PL4 9EF Tel 01752 257224 Fax 01752 257225

ÓWÉ

Upgrade from earlier DOS version £29.95

connected to the other demodulator connection

Lowe Price £89.95

Lowe Electronics Ltd

NOW IN STOCK

JWÉ





The latest model in the JRC range, the new NRD 545, which is their first receiver using DSP (Digital Signal Processing) from the IF stages onwards.

The DSP enables a wide choice of digitally implemented filters to be provided, together with IF shift and continuously variable passband width. The combination of these facilities gives the NRD 545 a level of performance than has previously been unheard of in a receiver costing less than $\pm 10,000$.

Every equipment reviewer that has had the opportunity to try the NRD 545 to date has been amazed at the performance that JRC engineers have managed to cram into this small box.

Lowe Price £1595.00 Carriage £10.00

ALSO IN STOCK NVA 319 SPEAKERS £199.00 CHE199 WIDE BAND CONVERTER £299.00





JRC need no introduction to most SWL's but their mini receiver does! An all-mode receiver, the NRD345 includes synchronous detection as standard, offering low signal distortion and clear sound. Direct Digital Synthesis is employed in a phase locked loop circuit to enhance the carrier to sideband noise ratio. The RF amplifier and the first mixer in the front end stage incorporate 4 low-noise junction-type FETs with excellent cross modulation characteristics respectively to ensure high sensitivity with wide dynamic range. Other features include a variable level noise blanker, clock and timer functions and a built-in RS232 interface for computer control.

RF SYSTEMS PRICES DOWN

OW

Magnetic Long Wire Balun

The original model that started it all - not to be confused with cheap copies. Uses special military grade ferrite to ensure optimum magnetic transfer of signals over a wide frequency range. **Price now only £33.00**

MLB isolator

A matching transformer based on MLB technology that fits in the coax downlead at the rear of your receiver to remove mains borne noise components. When used in conjunction with an MLB, this gives the lowest noise antenna system that money can buy. Really! **Price now £22.00**

DX One Professional Active Antenna

A Beverage on your balcony?

The ultimate in SW active antennas. We have supplied dozens of these for critical high performance applications such as military and Government monitoring and hotel radio distribution systems. Covers 10kHz to 85Mhz with exceptional active amplifier specifications. **Price now only £295.00**

AA150 active antenna

Originally designed to match our own HF150 receiver, this high performance small active antenna is only the size of a mobile whip, yet gives excellent results for those without long back gardens in which to put up a wire. Comes complete with a mains power unit and DC splitter box to enable it to be used with any make of receiver. Price now £148.00

DX10 Active Antenna

An economy active antenna for HF using a specially designed amplifier whose gain increases with frequency, thus giving excellent results with older receivers. Only 90 cm long and complete with mains power unit.

Price now £125.00

ACCESSORY BARGAINS

JX1 Mini Speaker £7.00

LA801 Wideband Scanner Aerial £12.95

LA881 High Gain Wide Band Scanner £19.95

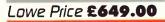
(Extends range to 2GHz)

LAC1 Window Clip for Scanner Aerials £14.95

BOOK BARGAINS

POOLEY'S 1997 FLIGHT GUIDE

Details on all UK Airfields and Airspace Bargain at £5.00 p&p £2.00





CANNY A Delightful Year Scanny Peter Bond romant Peter Bond reports on using the IC-R8500



Competition

Some of you reading this article may have wondered why I have not made the most obvious comparison and that is with AOR's AR5000 - The answer is, I did. However, I did not want my comments to become a direct head to head between the two receivers. All | will say is this. For four complete days I ran both sets side by side on the same antennas an all bands and formed my own opinions. As I type the final words of this long term test, I am still sitting here with my '8500 ticking away in front of me. Whilst the AR5000 is an excellent radio, I for one have no intention of replacing my R8500 with one personal choice!

tempered slightly by the addition of the excellent 'cut and paste' facility.

Antennas

Now on to R8500 in everyday use. To ensure that this review was representative of the facilities used by many readers, the following antenna set-up was used. For h.f. listening, two antennas were used. (1) A simple 20m multi-strand copper, longwire was connected directly to the 500 Ω socket using a phono plug. (2) A 30m multi-strand copper longwire was connected via a balun (UNUN) and a 50 Ω coaxial feeder cable to the 50 Ω socket. The longwires were about 8m above the ground; an r.f. earth was connected and an antenna tuner was used intermittently.

For v.h.f./u.h.f. listening, a roof mounted, stainless steel, wide-band discone was used with a good quality low loss cable with N-type connectors to the radio. Plus, a dedicated stainless steel v.h.f./u.h.f. airband antenna was also used, but to be honest the extra gain achieved by this antenna does not make that much improvement over a good discone. Although my comments cover reception on many bands, I make no apology for using the various airbands for some of my main comments and comparisons. This is simply because it is the subject I know best, and am consequently therefore better qualified to comment.

Hands On - VHF & UHF

My home in the South of England is located on the side of a Northwest facing hill about 67m above sealevel. This raised location admittedly does help with v.h.f./u.h.f. reception, but you still need a good radio to get the results. Quite simply the v.h.f./u.h.f. performance of the R8500 is outstanding.

On the airbands the '8500 'pulls in' signals that others radios on the same antenna will not even break the squelch, it is one of the few radios that could outperform the venerable Signal R-535. I can clearly hear aircraft in Upper airspace, working London Military East frequencies with no problem. Aircraft descending into Mildenhall can be heard down to around 15000

feet, the ground controller at Yeovilton Radar can be heard over 112km away and on occasion when the conditions are right I can hear the weather on the ATIS at Lyneham, well over a 160km away! As I type this, I have just heard 'Archer formation' leave London Military North on 254.275, they then called Shawbury Approach on 362.475 at Flight Level 210 descending to 5000 feet. Shawbury must be at least 380km in a straight line - need I say anymore. On v.h.f., aircraft at even greater

distances can be heard. Aircraft in the North of England working the Wirral Sector can be clearly heard, as can aircraft working Shannon Control and occasionally the southern sectors of Scottish Control.

On other bands the reception is equally as good. I have heard two-way transmissions, base to p.m.r. from traffic police attending an accident on the M5 by Junction 3 just south of Bristol. Once again this is at least 112km away. Radio amateurs using hand-held radios have been heard at substantial distances considering their low output power. On the Marine Bands, ships well over the horizon have been heard and stations on the north coast of France such as 'Cherbourg Radio', are often heard. (Good old marine ducting - Ed.)

I could go on, but by now you will have gathered that I am more than impressed with the v.h.f./u.h.f. performance of the '8500.

Hands On - HF

Whilst the R8500 is in a different league and price-bracket to some of the other sets that have had coverage of both h.f. and v.h.f./u.h.f., I was still dubious as to whether it could perform on short wave bands as well as a dedicated h.f. set. I set-up the R8500 alongside my NRD-525 with a splitter and combiner system, so that both antennas were available to either receiver.

As a consequence of house

decorating, the radio set-up was placed away from my normal listening station. After the move the best part of the first hour was spent tracing sources of interference that sent the 'S' meter hovering around the S7 to S8 mark - Not the best arrangement for reception of strong signals, let alone those that need to coaxed from the atmosphere. To cut a short story long, the moral is if you use a D2-MAC decoder with a satellite system

or alternatively an amplifier to boost a signal to a remote TV, keep them well away from h.f. receivers and their antennas - So endeth the lesson. (Yes I know it all seems obvious now!). Anyway back to the plot. Over the weeks, I

have roamed around the h.f. bands and have become more and more impressed with the R8500. My main interest is the utility stations especially those that



are aviation related. During the past 18 months, I noted numerous stations the most interesting being calls to distant US Global stations such as Hickham (Hawaii), and Yokota (Japan). Aircraft working the major world air routes were heard working some of the more distant areas such as Southeast Asia (SEA-1 and 2), and South Pacific (SP), with calls to Honolulu and Auckland being noted during periods of high atmospheric pressure.

Reception on the Broadcast bands was excellent and many distant stations were received, not least of which was a rather eccentric religious evangelist in Tennessee! Radio amateurs were heard from a wide range of countries, the list of which would have been greatly increased if I could understand a few more languages.

Linked up to an ageing PK-232, the R8500 produced a good stable signal to enable decoding of FAXes, Morse, SITOR and other modes.

I cannot say whether the '8500 can compete on h.f. with the latest d.s.p. sets such as the NRD-545, as I have not yet had the chance to make a comparison. What I do know, is that it more than

equalled the performance of my NRD-525, so much so that after running the two side by side for seven months,l reluctantly sold my long serving NRD-525. I was so impressed with the h.f. performance of the R8500.

HF Mobile

To side-track slightly, and to expand on my

comments regarding electrical interference above. If you ever want to really see how much spurious electrical emissions come from the average home, try going mobile as I do occasionally and place your radio in an almost sterile environment r.f. wise. Several years ago I bought a small 12V, 8AH battery from an electrical

wholesale outlet, they are quite easy to find and cost about £15 -18. With a suitable power lead made up with spade connectors and a 10m longwire antenna you have a very simple h.f. mobile system. The battery can be recharged by a household car battery charger and fully charged it will give you between four and five hours

The Bottom Line

During the past 15 months, my R8500 has been evaluated alongside the following receivers: AR2002, AR3000, AR3000A Plus, Signal R-535, Icom IC-R7100, NRD-525 and a Kenwood R-5000. I realise that direct comparisons between radios are not ideal due to a variety of reasons. Not least of which is price differential and consequently, the target market at which they are aimed. The R8500 comes in at the top of the price range, before you head off into the 'lottery winners' class of proffesional receivers. It therefore, would logically be expected to out-perform cheaper radios. Having said that, in my experience price has not always been the performance indicator. In this instance it most certainly is.

The past decade has seen many new wide-band radios enter the market place. I have been in the fortunate position to have had the opportunity to have had 'hands-on' with a fair proportion of them. With each new arrival, new facilities, and in some cases new gimmicks, have been included in the specifications. It the end it doesn't matter how many knobs and buttons a radio has, to my mind the most important thing is the performance. What use is the ability to change numerous parameters on a radio if the sensitivity, selectivity and strong signal handling characteristics are not up to scratch.

As technology advanced, with each new radio I had the chance to operate, I expected find an increase in performance to complement all the new facilities. To be honest, in most cases little changed. Occasionally I was surprised and on more than a few occasions I was badly disappointed! With the IC-R8500, it was the first occasion for some time where I was actually stunned at its performance. On v.h.f. and u.h.f. the performance was noticeably better than its predecessor the IC-R7100, but it was on h.f. that it really performed above expectations. In my opinion, the IC-R8500 became the first radio available to the UK market, (below £2000), which could deliver the goods on h.f., v.h.f. and u.h.f. At around £1500 new, it is not cheap but taken into context it does effectively replace two receivers. If you want the best of all worlds then this will be the radio for you.

listening with the R8500's current drain of around 2A. One point of note, don't power the R8500 from your car

except for short periods, it can flatten an average car

current drain will run for about 10 hours on this battery.

I live near the sea and consequently in the summer I regularly take my mobile R8500 set-up to the local cliff

A variety of higher capacity batteries are available but

tops for a picnic and a serious search around the h.f.

the car park, it is about 76m above the sea with

electrical emission. The results with the R8500 are spectacular, (as they would be with any other h.f. radio in this noise-free situation). With the 12V d.c. power source

and all background noise removed the R8500 could

cumbersome to carry a radio this size, a battery and

try it, you will not be disappointed with the results!

I have to admit that my time with the '8500 has not

intermittent problem arose which progressively

allowing normal control. During this

work. After about a week the whole

period none of the controls would

system locked up and the display

and I had it back in eight days.

faulty capacitor array which was

notice was that when the set was returned the second time there

appeared to be a very slight but

am not complaining!

replaced and since then the set has

performed perfectly. One thing I did

noticeable increase in the sensitivity.

Whether it had been tweaked by Icom or it was just my imagination, I am not

quite sure, but one thing's for certain, I

flashed continuously. The set went

back to Icom who repaired it quickly

Unfortunately, the problem re-

occurred after about eight weeks and

the receiver, once again, went back to Icom. The problem was diagnosed as a

became worse. After power-up, the whole of the

been problem free. After about four months in use an

Problems!

bands. The spot I choose is about 500 yards walk from

spectacular views and is at least a mile from any form of

clearly pick-up faint signals that were almost inaudible at

home. This remote location really shows up the amazing

h.f. performance of the '8500. I realise that it can be a bit

leads, etc, to a remote location, but if you get the chance


battery quite quickly, especially if it is not in a fully charged state! A radio such as the AR3000A with a lower


they become rather unwieldy for mobile use.



PROMO

"If you ever want to really see how much spurious electrical emissions come from the average home, try going mobile as I do occasionally"







248/250 TOTTENHAM COURT ROAD, LONDON, W1P 9AD • Tel: 0171-637 0353/0590 • Fax: 0171-637 2690

SONY RADIOS ARE ON SPECIAL OFFER

YOUR DNY SPECIALIS

All products covered by a total manufacturers guarantee

NEW FROM SONY

ICF-SW1000T RRP £449 ASK price £360.00 As reviewed in Short Wave Magazine April '96 issue ICF-SW77150-29995kHz, usb/lsb cw, 160 memories & labelling facility, 5 event timer, world timer RRP £429/95. ASK price £350.00 ICF-SW55 RRP £299.95..... ASK price £250.00 ICF-SW100E RRP £219.95 ... ASK price £149.95 ICF-SW100S KIT inc active antenna RRP £299,95. ASK price £235.95 ICF-SW7600G RRP £199.95. . ASK price £120.00 ICF-SW30 RRP £79.95..... ASK price £69.95 ICF-SW10 RRP £49.95 ASK price £39.95 ICF-SW12 RRP £65.00 ASK price £55.00 ICF-SW40 RRP £119.95..... ASK price £84.95 AN1 Active SW antenna RRP £74.95 ASK price £59.95 AN-71 Wire antenna.£4.99 AN-100 Active antenna for ICF-SW100 or ICF-SW7600G £49.95 AN-102 Compact active antenna £59.95

AR7030 Voted best table top HF rcvr available at the best price AOR 30kHz-30MH AR-5000 High per

ĺ.	£799.00	٢	r high qua	-	.£675.00
	AR3030	Another	r high qua	lity HF re	ovr by
lz £	499.00				£440.00
for	mance v	vide ban	d base rc	vr 10kHz	-

2600MHz £1495.00	E1175.00
AR5000 +3 As above but with noise blanker, syncr AM	& AFC
	£1375.00
AR3000 all mode base rcvr 100kHz-2056MHz no gaps R	S232
port fitted £799.00	£615.00
AR3000 plus As above but with narrow AM & SAT filter	
tape relay SDU ready £899.00	£670.00
AR8000 Still the best h/h rcvr available. All mode	
500kHz-1900MHz £349-00	£260.00
SA7000 Ultra wide passive ant 30kHz- 2600MHz	
£130-00-	£115.00
SA08000 Link between AR8000 & Opto Scout, No	
mod reg	£24.95
CU8232 Computer control/clone interface for AR8000	£79.95
PC Manager PC based DOS management software	
for AR8000	£49.00
PC Manager WIN As above Windows based for AR270	
AR8000	£49.00
Opto Scout Freg counter 400 mem 10MHz- 2GHz	
£399.95	£319.95
Xplorer Freg ctr recorder, decoder, deviation mtr, GPS	
interface £899.95	£699.95
AR8000 + Scout Package AR8000 + Scout + SAC8000	
£775.00	.£615.00
AR7030 3rd anniversary new limited edition £999	£879.00
Annoso sid anniversary new binited edition 2859	

ROBERTS

RC-828 RRP £219.95.....£180.00 R-827 RRP £179.95.....£135.00 R-861 RRP £199.95.....£165.00 R-809 RRP £119.95 £89.95 R-617 RRP £129.95.....£115.00 R-876 RRP £129.95.....£120.00

ASK price



HF-150	£369.95
KEY PAD	
PR-150	
IF-150 interface	£39.95
HF-250	£700.00

GARMIN GPS SYSTEM

GPS 35 PC 12 channel engine & antenna with serial port connection & cigarette lighter adaptor, so that it can be connected to a lap top PC or Psion directly (null modify lead/adaptor required for Psion).£ GPS 12 Hand-held portable systems includes: 12 parallel .£209.95

channel receiver, built-in antenna, lanyard. No external anten option £115.00

GPS 12XL Europe Hand-held portable system includes: Europe City Point Database, 12 parallel channel receiver, built-in antenna, carrying case & lanyard......E GPS II Plus Europe Hand-held portable system includes: £205.00

Europe City Point Database, 12 parallel channel receiver, portable antenna, velcro & lanyard.£205.00 £205.00 GPS 48 Europe Hand-held portable system includes: Europe Marine Database, 12 parallel channel receiver, a built-in point database including major cities, buoys and lights, portable antenna, carrying case & lanyard... £240.00

GPS 3 Hand held mapping portable system includes: 12 parallel channel receiver, a built-in international basemap including major cities, roads, lakes and rivers, portable antenna, velcro mo £Phone

Frequency Guides and Books

UK Scanning Directory 5th edition	£12.00
UK Scanning Directory 6th edition	£18.00
Scanners 3	
UHF/VHF Frequency Guide	
Passport to World Band Radio 1998	
World Radio TV Hand Book 1998	
Global Radio Guide	£3.95
The Worldwide Aeronautical HF Radio Handbool	
International Airband Radio Hand Book	
How to Interpret Facsimile Weather Maps & Cha	
The Worldwide Aeronautical Communication	
Frequency Directory	£19.95
Weather Reports from Radio Sources	
	£6 95
Simple GPS Navigation (Land, sea & air)	£9.95
Simple GPS Navigation (Land, sea & air) Air Band Radio Hand Book 6th Edition	£9.95
Simple GPS Navigation (Land, sea & air) Air Band Radio Hand Book 6th Edition Klingenfuss the super freq list CD ROM	£9.95 £9.95 £29.95
Simple GPS Navigation (Land, sea & air) Air Band Radio Hand Book 6th Edition Klingenfuss the super freq list CD ROM Shortwave International Freq Handbook	£9.95 £9.95 £29.95 £12.95
Simple GPS Navigation (Land, sea & air) Air Band Radio Hand Book 6th Edition Klingenfuss the super freq list CD ROM Shortwave International Freq Handbook Ferrells Confidential Frequency List 10th ed	£9.95 £9.95 £29.95 £12.95 £19.95
Simple GPS Navigation (Land, sea & air) Air Band Radio Hand Book 6th Edition Klingenfuss the super freq list CD ROM Shortwave International Freq Handbook	£9.95 £9.95 £29.95 £12.95 £19.95 £19.95 £4.95

MAIL ORDERS WELCOME ON THE ABOVE PHONE NUMBERS. FAST-EFFICIENT-CONVENIENT TO YOUR DOOR STEP!!

GPS ACCESSORIES

GF 5 ACCESSONIES	
Swivel mounting bracket for GPS 48	£20.00
Swivel mounting bracket for GPS 2/3	£20.00
Bicycle mount kit for GPS 2/3	£13.00
Bicycle mount kit for GPS 12/12XL/48/45	£15.00
PC cable	£26.00
PC cable with cigar lighter adaptor for GPS 2/3/48/12XL	£30.00
PC cable with cigar lighter adaptor for GPS 12	£30,00
PC software & cable kit	£69.95
Personal navigator prof. CD ROM for use with PC & GPS	£19.95
Car cigar lighter adaptor for GPS 2/3/48	£19.95
Car cigar lighter adaptor for GPS 12/12XL	£25.00
000 400000000	

IC P10 E00KH7 1200MH7 all -

GI O ANTENNAS	
GA26 Low profile antenna for GPS 2/3/48	£64.95
GA27 Low profile antenna for GPS 12XL	£64.95
MCX to BNC adaptor for GPS 12XL	£15.00
Watson GPS 150 low profile antenna for GPS 2/3/48	£39.95
Case for GPS 2/3/48/12/12XL	£10.00

SCANNERS

YUPITERU VT-125

VT-125II	Civil air band £179.95£159.95
VT-225	Civil and military air band £239.95 £209.95
VT-150	Marine band £179.95£159.95
MVT-3300	New budget priced rcvr £229.95 £169.95
MVT-7000	200kHz-1300MHz h/h rcvr WFM, NFM, AM
	200ch £249.95
MVT-7100EX	100kHz-1650MHz h/h rcvr all mode
	1000ch £269.95£195.00
MVT-7200EX	As above with narrow AM £369.95£299.95
MVT-9000	500kHz-2039MHz h/h rcvr, all mode,
	1000ch £4 89.95 £330.00
MVT-8000	Base/mobile rcvr, 200kHz-1300MHz, 200ch
	£329:95£295.00
	LL OF THE ABOVE ARE CE APPROVED AND OF LEGAL UK STOCK
UNIDEN	

UBC-65XLT 65-512MHz, 10ch mem with gaps £99.95£55.00 UBC-80XLT PMR/marine/VHF & UHF ham £129:95 £99.95 UBC-220XLT As above also with air band £229.95...£135.00 UBC-3000XLT 25-1300MHz + gaps 400ch £299.95 £199.95 UBC-9000XLT Base rcvr 25-550 & 760-1300MHz 500ch £299.95..

IC-N IO SUUKAZ- ISUUMAZ all Mode recei	ver
£379.95	£260.00
ICPCR-1000	EPHONE
IC-R8500 pro base rcvr £1695.00	
REALISTIC	
DX-394 HF receiver £349.95	£149.95
PRO-26 Wide band receiver £299.95	£199.95
PRO-2042 Wide band receiver home ba	se
£429.95	£309.95
WELZ	
WS-2000 As above with 800ch mem	
£299.95	£209.95
CNB-401 Nicad pack	£11.95
CSA-401 AC charger	
WSC-1000 Soft case	

AX-400. YAESU

FRG-100 As reviewed in SWM Nov 97. Still the finest SW rcvr in its class £489.95 £435.00 FRG-9600 Wide band base rcvr 60-905MHz £250.00 £519.95 £459.95

£199.95

PLEASE MAKE ALL CHEQUES PAYABLE TO: ASK ELECTRONICS AT 248-250 TOTTENHAM COURT ROAD, LONDON W1P 9AD

For the best prices give us a call on: 0171-637 0353 All products are subject to a posting & packaging charge

ECODE SPECIAL...DECODE SPECIAL...DECODE SPECIAL...DECODE SPECIAL.

efore I discuss the merits of the various decoding systems, you need to have some idea of the range of signals that can be found on the h.f. bands. If you tune across almost any part of the h.f. spectrum you will come across all manner of warbling sounds, most of which are transmissions carrying some form of data. These signals range from Third World news feeds through to hi-tech military communications from NATO. The ease with which these signals can be decoded also varies considerably and you shouldn't be surprised to find that many signals just cannot be decoded with the type of equipment available on the consumer market. So what are we left with? Fortunately, quite a lot!

Basic Modes

Despite being the earliest form of radio communications, c.w. (Continuous Wave) or Morse code is still to be found in great quantities in use by both amateurs and professionals. Next in line of sophistication comes the basic Radio teletype or RTTY transmission. This is based on the teleprinter, which is a sort of electromechanical typewriter and is generally used to send messages in plain language. Because this systems is both plentiful and so easy to decode, it's become very popular with short wave listeners. As a result, the simplest and cheapest of decoding systems usually include c.w. and RTTY.

ARQ - Error Correction

The next step up the ladder, in plain language modes, is the basic range of ARQ and FEC modes. These acronyms stand for Automatic Repeat reQuest and Forward Error Correction. These services can be found under a number of different names such as SITOR, AMTOR, ARQ mode A, B and L, etc. The ARQ modes are a development of the basic RTTY service, the main difference being the addition of a basic error detection and correction process. This works by splitting the message into small groups of characters and waiting for confirmation of receipt before sending the next group of characters. The Forward Error Correction system again strives to reduce errors but in this the message is sent twice with the second version interleaved with the first but delayed by a few characters. Although the error correction provided by the systems is pretty basic they have proved to be very effective under the difficult

and unpredictable conditions found on the short wave bands.

are they

FAX

Moving away from text modes for a moment, we come to one of the most popular systems for many listeners - FAX. The transmission of images over h.f. radio has a long history and the transmission format has not really changed much over the years. Because the system uses relatively old technology it is comparatively simple to decode. The type of information available ranges from a numerous weather charts and satellite images through to the very occasional press photo. If nothing else, satellite pictures are always good for impressing your friends!

Packet & PACTOR

These modes are used extensively by radio amateurs and many international emergency services. The important benefit of these modes is the very good error correction that comes from using the more sophisticated Cyclic Redundancy Check or CRC. Whereas other modes can correct the odd error, Packet and PACTOR offer comprehensive error correction. The message is broken-up into manageable packets for transmission at high speed over a radio link. At the distant end each packet is checked for errors before being used to reconstruct the original message. If an error is found, the originating station is automatically prompted to resend the damaged packet. The systems are so reliable they can be used to send computer programs as well as simple text messages.

Complex Modes

In addition to the modes described so far, there are a vast range of more complex systems that have been developed to suit the needs of particular communications operators. Whilst many of these are variants of the basic SITOR ARQ systems, there are also multi-channel modes and sophisticated multi-tone modes available. Decoding these systems inevitably requires a sophisticated and often expensive decoding system. You also need to appreciate that many of these stations spend long periods just idling when they do burst into life they often use encryption techniques to protect the message. For advanced listeners, the pleasure comes from finding the stations and identifying the mode and location rather than decoding the message itself.

Continued on page 26...

This month it's the turn of our 'Decode expert' Mike **Richards** to take the floor for the special 'Decode' feature issue. If you are intriqued about the various mentions of 'data modes' throughout SWM, then keep reading and let Mike explain.

SPECIA

DECODE

C T T

ECODE

SPECIA



Did no boli

WPS-240

WPS-312

W-10AM

£59.95

NEW



you never new existed!! Full money-back warranty



Orders:	0500 737388
	01702 206835
Enquiries	01702 206835
	01702 204965
FAX	01702 205843
E-mail	sales@wsplc.demon.co.uk

Open Mon-Sat 9.00AM - 5.30PM



Size 84x55x60mm

24 We can supply any ham radio item - phone for deal

in stock now.

New Icom Scanner

New Opto Mini Scout IC-R2

500kHz - 1310MHz FM - WFM - AM 400 Memories 25 Scan Pairs 10 dB Attenuator Cloning software option SMA Antenn connector Requires 2 x AA cells Size 58 x 86 x 27mm

£119.95

This is Icom's latest scanner offering a host of features i a very small package at a very small price. Just the tuning to take with you for the weekend! It features advanced circuitry with a highly sensitive front-end and ample volume from the built-in speaker. Able to operate from a very low voltage, it is very economical on batteries. If you want to know the full details, send for a brochure. As usual, Watees & Stanton PLC will offer you the nbest deal around.

eees.. On Banarias * Rechargeable Alkaline

£13.99 * 1.5V cells

* No memory effects * Charging mid cycle is OK * 5 year charge shelf life * 3 times capacity of ni-cads * Very low cost Price Down

This is a brand new technology which has major advantages over nicads. Now you get a 1.5v cell that will hold its charge for up to 5 years and has 3 times the current capacity of normal ni-cads. We are offering these at a very special price direct from Canada. In stock.

 Starter Kit comprising 4 x AA and AC charger
 £13.99

 4 x AA cells - fully charged
 £5.95

 8 x AA cells - fully charged
 £10.99

 4 x AAA cells - fully charged. ----- £6.25

PRICE

MATCH

MVT-7100 100kHz - 1650MHz

£249.95

- 100kHz 1650MHz
- NFM, WFM, SSB, AM 1000 Memories
- Signal Strength Meter Illuminated keypad display
- 500 Ch. pass memories 30 Ch. per second speed
- Unique mode scan

14525000 90766768

Ni-cads & AC Charger

£Phone!!

-

di.

Yupiteru MVT-9000

Buy from us and be confident - of legal UK stock!! Plus our back-up service

- * 530kHz to 2039MHz * 1000 Alphanumeric Memories
- * Duplex monitoring & tracking
- * USB LSB CW AM FM
- * Channel spectrum scope * Blistering scanning speed
- * Good performer on the SW bands
- * Totally programmable
- * Multiple tuning steps
- Extremely sensitive front-end
- * Good strong sugnal performance * Includes AC charger and Ni-cads

24 Hour Digital WallClock £34.95

- + Temperature & Date
- 265mm diameter 24/12 hours LCD
- 55mm digits
- * date day month * Celsius / Fahrenheit * 2 x AAA cells

In Stock NOW!

76

Any item in this magazine we can supply - phone for deal



10MHz - 1.4GHz £199.95 Hunts Signal & Auto

Tunes Receiver* Just connect up with suit-

able Icom or AOR receiver. As soon as the Mini Scout locks onto an unknown signal, the receiver is auto tuned.

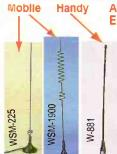
*Phone for list of receivers that operate with the Mini Scout

Sun Visor Speake **SP-2000**



What better place to put a speaker. Clips easily onto any sun visor. Robust builtin aircraft-style speaker with panel volume control. Supplies with 5m cable fitted 3.5mm plug.

Scanning Antennas



Aeronautical, Marine **Emergency Services** W-881 Super gainer

C5 - 1900MHz BNC 1cm long £19.95 VSM-1900 Mobile /ini magnet antenna :5 - 1900MHz plus cable tted BNC £29.95

VSM-225 Airband Mobile /lini magnet antenna /HF/UHF airband plus able fitted BNC £29.95

MFJ-784B DSP filter



- Works with any receiver or transceiver
- * This filter is fully programmable with memories * 16 factory pre-set positions for easy use
- * Plugs directly into the headphone socket
- * Drives speaker or headset to good volume
- * Requires 12v DC at approx. 500mA



0 30MHz * SSB AM FM * DSP Filter * Extensive filtering * Notch filter * Noise Blanker * Huge memory capacity * Pass Band Tuning * Our usual 10-day approval



- * The safe way to go mobile
- * Quick release feature
 - * Doesn't use nasty adhesive!



ICOM PCR-1000

FREE ACARS Software!

Probably one of the most underated receivers on the market. It covers the complete short wave spectrum and performs better than anyting else in this price bracket. With our 10-day approval you can't go wrong! Runs from12V. Suitable matching power supply £44.95.

Radio Controlled Clock RM-913 £19.95



ō

Locked to Rugby Ideal shack clock Time Day & Date Second time Zone 2 Alarm times 2-minute crescendo alarm Low battery indicator Requires 2 x AAA cells Size 110 x 86 x 42mm

Offered at an amzing price, this radio controlled clock will always be right! It automatically locks to the Rugby standard time signal. Ideal for radio rooms.

WMM-1 WAISON Multimode Modem Needs PC 286 or better Packet, AMTOR, CW

SSTV Fax, RTTY Includes software No external power required Transmit and receive





Ham Radio's Biggest Catalogue. £3.95 inc post. 25

Decoding Systems

Over the years a vast array of decoding systems have been produced and in this section I'll attempt to give you enough information to guide you through the maze. To help with this I have divided these decoding systems into three broad areas -Computer based, Data Controllers and Stand Alone Systems.

Computer Based Decoding: If you already have a computer at your disposal, particularly a PC compatible, then a computer

based decoding system is likely to be the cheapest option for you. This is because the processing power of your computer can be harnessed to do most of the hard work. However, you do need to be aware of the limitations of computer based systems as many of the older models can only be used to decode simple RTTY and c.w. signals. By far the best supported computer is the IBM PC and compatibles, but even with the PC you need to be sure you have a processor fast enough to handle your

requirements. The most demanding application for a PC is the direct decoding and display of FAX images using a program like JVFAX 7.0. When receiving this mode the processor not only has to process the incoming audio signal, but also has to decode the data and update the screen. All this demands a lot of processor time and you may find that computers with a 80286 or earlier processor

struggle to keep up. The problem can be overcome by using an external interface between the receiver and the computer, but this will typically cost £100 plus and doesn't offer a complete solution. The market leaders in this area are JVFAX 7.1 for FAX and amateur Slow Scan TV. Hamcomm 3.0 for RTTY, c.w. and ARQ systems. The newest program is Francois Guillot's RadioRaft which offers an extremely wide range of receive modes in a very well priced package. If you look around the second-hand ads you may well find software from many other suppliers such as ICS Electronics and Lowe Electronics.

At the very top end of the computer based decoding systems are the hardware cards that can be fitted to your PC. The market leaders in this area appear to be Wavecom with the excellently specified W41PC DSP Data Decoder Card. For other computer systems check out the adverts in this issue.

Data Controllers: These devices have been developed primarily for the amateur radio market, but can be used very successfully by short wave listeners. In most cases these systems take the audio signal from your receiver, process it and present the decoded output as a serial data signal. All the hard work is done by a dedicated processor built-in to the Data Controller. As a result all the computer has to do is display the decoded output. This very modest requirement means that the Data Controller can be connected to virtually any computer system or a even a dumb terminal.

In addition to carrying the decoded output, the serial connection is also used to carry keyboard commands to configure the Data Controller. One advantage of the Data Controller over a simple PC based system is the inclusion of well controlled audio filtering that can provide much improved performance when operating under poor conditions. Perhaps the most famous data controller is the AEA PK-232 and its derivatives, but this is balanced by very capable products from MFJ and Kantronics.

preferred choice for newcomers with no computing experience. This is because they offer by far the simplest solution to decoding h.f. data signals. The disadvantage being cost as these systems require their own built-in micro-processor and display systems. In addition to being simple to use, stand alone units generally offer much lower interference levels than computer based systems. For many this is a major advantage in itself and is particularly important if you are unable to erect an effective antenna. Popular examples are the Momentum MCL1100 for

simple modes or the Wavecom 4010 and Universal range for the more complex modes.

Receivers

For utility listening a receiver needs to have some features that are perhaps not required for many other aspects of the hobby. The first requirement is that of a single sideband (s.s.b.) receive mode. In

> most cases this will be selectable between upper and lower side band. If you are considering one of the older receivers such as an RA-17 you will find that s.s.b. reception is achieved using a b.f.o. and side band selection depend on the b.f.o. frequency. You will also find that with this type of receiver you get better results if you turn the volume

to maximum and use the r.f. gain control to set the sound level.

One of the next most important aspects of a utility receiver is that of frequency stability. Whilst RTTY reception is bearable on drifting receiver, FAX is just about impossible. This is because a typical FAX chart can take around fifteen minutes to receive. Stability is also very important when receiving some of the more advanced narrow-band modes. In these cases you may well have to leave your station monitoring for considerable periods to receive any interesting messages. This is normally done by leaving the receiver tuned to the chosen frequency and letting your computer store any received text to a disk file. At the end of the monitoring session you can then just quickly review the text file to see what's been going on. This operation is completely impractical if you have to chase signals up and down the band as your receiver drifts!

If you already have an older receiver that suffers drift problems you can take a few steps to minimise the problems. The first point to note is that frequency drift is almost always temperature dependant, so give your receiver plenty of time to warm-up before you start listening. You can also help by ensuring the receiver is kept in a dry environment with as constant a temperature as possible and well clear of any draughts.

Another important point for utility receivers is the minimum tuning steps. A step size of around 10 or 20Hz is ideal, but you can get away with much coarser steps with some decoding systems. If you're using a modern decoding package with an auto tune feature, the program can overcome quite coarse tuning steps at the expense of slightly slower set-up time. If your decoder cannot alter its centre frequency, then you really need to stick with 10 or 20Hz frequency steps. Just to illustrate the point, if you're trying to receive maritime SITOR stations, you will find that the signal has a shift of just 170Hz. If your receiver can only tune in 100Hz steps you can see that you will never achieve accurate tuning as your receiver will always be significantly off-set one way or another. The problem is magnified when you come to receiving those weak DX signals.

Stand Alone Decoders: These systems are usually the



HAMCOMM Receiving

Weather Data.

and ASS STORE **JVFAX Configuration**

screen

REGULAR NEWS FEATURE BROROCRST PROJECT SPECIAL COMPETITION OSL REVIEW BODHS SUBS PROMO

PECIAL...DECODE SPECIAL...DECODE SPECIAL...DECODE SPECIAL...DECODE SPECIAL...

Second-Hand Receivers

Now let's continue with a run down of some of the older models you may well find on the second-hand market.

Sony ICF-2001D - This amazing little receiver caused something of a stir when it was first launched as its performance rivalled that of some so called communication receivers. The frequency coverage extends from 150kHz through to 30MHz plus airband and the v.h.f. broadcast band. The tuning steps are selectable at 100Hz or 1kHz so you will need a decoder with automatic tuning. Although the ICF-2001D was originally designed to use the built-in whip for short wave reception, it also works well with an external antenna through the built-in jack. If you're buying second-hand, the one common failing is poor sensitivity. This is usually caused by static build-up from an external antenna blowing the front-end Field Effect Transistor. The failure is well known, so you shouldn't have a problem with repair.

Racal RA17 - This receiver was designed over 35 years ago and was truly state-of-the-art at the time. Although it's still much sought after by enthusiasts, there are many pit falls. The first point to note is that it's huge and weighs about as much as one man can lift! When a receiver gets to the age of the youngest RA17 you are bound to start getting problems as major components reach the end of their working life. Owning an RA17 is rather like owning a vintage car - its fine while its going, but constant maintenance and loving care is required. Having got all the bad points out of the way, if you really want one, the performance of a good model can still give many modern receivers a run for their money. Frequency steps are no problem as the coverage is continuous in 1MHz bands from 0 to 30MHz. The RA17 also features excellent i.f. bandwidth filters with six choices available. One useful extra to look our for is the s.s.b. module that includes a product detector for this mode.

Yaesu FRG-7700 - This was not a particularly good model from Yaesu with coverage from 40kHz to 30MHz and frequency steps of 100Hz. This model suffered with poor s.s.b. selectivity and an unusual front panel layout. If you're also interested in broadcast reception you will find the FRG-7700 is very weak. It's still usable for utilities but make sure the price is right and you're happy with the layout.

Yaesu FRG-8800 - This later model is a vast improvement over its predecessor and well worth the extra money. The frequency coverage is 150kHz to 30MHz and there is an optional v.h.f. adapter that adds air band coverage.

The FRG-8800 also features keypad frequency entry and 12 memory channels for your favourite frequencies. If you're into computers you will find that there are a number of shareware programs around to let you control the receiver from the computer. The tuning steps of the FRG-8800 are selectable at 25 or 500Hz which gives 6.25 or 125kHz per tuning knob turn.

Trio R-2000 - This receiver features continuous coverage from 100kHz through to 30MHz with tuning steps of 50, 500Hz or 5kHz. The 50Hz minimum steps is an unusual compromise but, for utilities, you will still need an auto-tune option on your decoder to receive narrow band signals. This was a very popular receiver with a good layout and very easy to operate. It's main failing was poor dynamic range which meant it was very prone to overload from strong local stations. You may be able to minimise this with a good preselector, but the money is probably better spent on a better receiver.

Icom IC-R71E - This is one of the classic receivers for utility listening with its excellent sensitivity and top quality selectivity. Frequency coverage extends from 100kHz to 300MHz with 10Hz/1kHz tuning steps. Rapid manual tuning is aided by a two speed system that increases the tuning steps to 50Hz when tuning rapidly. As well as excellent i.f. selectivity the IC-R71E includes pass band tuning and a very effective notch filter. The only weak points with the IC-R71E are the small controls and poor a.m. performance.

AR88 - Rather like the RA17, the AR88 was a great receiver in its day, but is not a serious contender for utility listeners. At fifty years old you are unlikely to find one in very good condition and even then they were liable to drift rather more than is required for utility reception.

Lowe HF-125 - This was the predecessor of the current Lowe HF range and caused quite a stir when it first appeared as a brand new all British receiver. Despite being first introduced in 1987 the HF-125 makes a fine utility receiver. It has s.s.b. tuning steps of 15.6Hz and exceptionally good frequency stability. The frequency coverage extends from 30kHz through to 30MHz, though the performance below 100kHz suffers quite badly from synthesiser noise.

Antennas

A good antenna system is crucial to any station, but the utility listener needs to take special precautions to ensure interference is reduced to a minimum. This is particularly important if you're using a computer based decoding system, as computers can cause serious interference problems. The secret is to use an antenna system with a coaxial feeder from the antenna to the shack. If you're using a simple random wire system, the conversion to a coaxial feed can be done using a magnetic longwire balun (MLB). Other than that, you are free to use what ever antenna system you like providing you keep it well away from other sources of interference such as TV antennas and power lines.

Running the Software

НАМСОММ

HAMCOMM opens-up the world of RTTY, CW and AMTOR/SITOR/NAVTEX signals and you will need the following to get started.

- 1. HAMCOMM V3.0 software.
- 2. Computer to radio interface either home-built or readymade.
- Short wave receiver capable of receiving s.s.b. signals, preferably with an external antenna. Although tuning steps of 50Hz or less are best, you can manage with 100Hz steps.
- 4. IBM compatible computer with *MSDOS 3.x* or later and 370Kb free memory.

Once you have the basic ingredients let's just run through getting the software running on your PC so that you can receive your first signal.

The very first step is to get the software loaded onto your PC and the way you do this will depend on where you obtained your copy. If you bought a copy from one of the reputable sources you should be supplied with clear instructions on how to load the software. If not, the main requirement is to get all the files into a new directory on your hard disk.

Once this is complete all you have to do is switch to the new directory and type HC to start the program. You are now ready to start configuring the program to work with your set-up.

The first task is to select the appropriate serial port to connect your interface lead. To do this press ALT P to activate the PORT menu. Now move the cursor to highlight the serial port you intend to use. This will normally be COM1 or COM2. If you have a serial mouse you will normally find that connected to COM1 so you should choose COM2. The next step is to adjust DECODE SPECIAL...DECODE SPECIAL...DECODE SPECIAL...DECODE SPECIAL.

the default shift setting. Just press Alt K, move the highlight bar to 425Hz and press ENTER.

Now we will set the baud rate to 50 baud by pressing Alt S and moving the highlight bar to 50 baud. All that remains now is to set the receive mode to Baudot. To do this type ALT M and move the highlight bar to BAUDOT and press ENTER.

Having completed the software you now need to move on to the interface.

Interface Connection

All you have to do here is plug the 3.5mm jack plug from your interface into the tape out or external speaker socket of your receiver. Next plug the D-type connector into your serial port. If you have a 25-way D-type connector and a 9pin socket on your computer, don't worry, you can pick-up an adapter from your local electronic or computer store. Make sure you take the interface lead with you and also make a note of whether your computer has a male or female socket. If you have to use the external speaker socket of your receiver you will have discovered that this action cuts out the internal speaker making tuning somewhat difficult!! The solution is to visit your local Tandy, Maplin or similar and buy a 'Y-adapter' and an external speaker. This lets you listen to your receiver through the external speaker and run your decoder from the spare socket. If you have a choice of using the external speaker or 'tape/line' output, always choose the 'tape/line' first. Not only does this overcome the problem of cutting-out the speaker, but it provides a constant level output for the decoder.

Receiver Set-up

This is the final part of the process which should see your first signal decoded. The signal I'm going to start with is not that interesting, but has been chosen because it's very reliable. Turn on your receiver, set the mode to s.s.b. (upper sideband) and tune to 7.646MHz you should hear a strong warbling signal - this is the Hamburg Meteo coded weather station. Depending on the accuracy of your receiver's tuning, you should find this station somewhere between 7.642 and

7.650MHz You will probably find that all sorts of rubbish is being printed on the screen - don't worry about this for now. The next stage is to adjust the

receiver's tuning so you are in perfect alignment with the signal. Fortunately, HAMCOMM has

some excellent tools to make this very easy.

On your computer you need to type ALT M followed by P on its own. This should take you to the spectrum analyser display. You should see a pair of fixed vertical lines with some moving lines close by as shown in Fig. 1.

HAMCOMM Tuning Display

The object is to adjust the receiver's tuning so that the signal aligns as closely as possible with the two fixed lines. Once you've done this you are correctly tuned to your station.

You now need to press ALT M then highlight Baudot and press ENTER. If you're lucky you should now find groups of five numbers being printed out on the screen. If not then press ALT K and try selecting NORMAL and then REVERSE. If you still don't have any luck run through this procedure:

1. Check the tuning by pressing ALT M then P. 2. Check the main settings e.g. Speed = 50 baud: Keying =

425Hz and Mode = Baudot.

3. Is the signal interference free? If not try again at a different time of day.

I know that receiving a string a five digit groups is hardly exciting, but you can spice this up a bit by pressing ALT T and selecting SYNOP. HAMCOMM will then attempt to decode the messages into plain text.

Now that you have had your first success try tuning to 7.658MHz where you will find the TANJUG news agency in Belgrade.

JVFAX

JVFAX version 7.1 is a sophisticated FAX and SSTV decoding and encoding system that can be used by amateurs and short wave listeners alike. One of the important points to note about this program is the interfacing requirements. If, like most, you are using the simple comparator interface you will find that JVFAX demands a lot of processor time and may even crash when using older 8088 or 80286 based computers.

Software Installation

As with HAMCOMM software installation rather depends on where the program came from. If you've just downloaded the basic compressed program file (normally called INSJV71.EXE) you can follow these steps to get it installed on the hard drive

First of all put INSJV71.EXE into the root directory of your C drive and type INSJV71.EXE. The self extracting program will then run and install all the program and support files in the appropriate directories on your hard drive. Once its

> completed you can then delete the main INSJV71.EXE archive file from the root directory.

Hardware Installation

This is exactly the same as for HAMCOMM so refer back to that section for guidance. The only point to note here is that although the latest design of comparator interface will work with

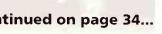
both JVFAX and HAMCOMM this is not the case with some of the very earlier designs. The older interfaces used a different method to extract the local power for the interface.

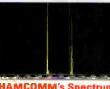
Selection.

Software Configuration We can now move on to

configure JVFAX to work with your computer system. To do this change to the JVFAX sub-directory by typing cd\jvfax71 from the C:> prompt. Now type JVFAX to start the program. If this is the first time you've run the program you will be taken straight to the configuration screen which can be somewhat daunting. Don't worry, there are very few items you have to alter to get started. Just to help you through this stage Fig. 2 shows a sample screen with the important boxes identified.

As you can see, there are just four sections that need to





HAMCOMM's Spectrum Tuning Display.



HAMCOMM Port Selection Menu.



RadioRaft Manual Mode

Continued on page 34...



Communications receiver
 150kHz to 30MHz base station
 AM, CW, USB, LSB
 communications receiver. Features
 include clock and timer, signal
 meter, 100+ memories, RF gain
 control and direct frequency entry.
 A steal at £149.95 + £7 P&P.



Yupiteru MVT-3300 – Latest Yupiteru scanner AM/FM switchable. Limited stock at £149.95 + £5 P&P.

Skyscan Desktop Antenna Model Desk 1300 disconne -

Built and designed for use with scanners. Coverage: 25 to 1300MHz. Total height 36" and 18" wide at widest point. Comes complete with 4m of RG58 coax cable and BNC connector. High performance antenna, ideal indoor or as a car antenna when vehicle is stationary. **£49.00** + £3 P&P.

Airband mini-mag antenna – Civil (108-137MHz) and military (225-400MHz) dual band receive antenna featuring super strong miniature magnet and coax cable terminated in BNC connector. £24.95 + £3 P&P



NEW 6th edition UK Scanning Directory

> £18.50 + £1.50 P&P

WE ALSO HOLD A LARGE RANGE OF SECOND USERS SHORTWAVE AND SCANNING RECEIVERS. PLEASE CALL WITH YOUR REQUIREMENTS

Data skip

Memory back-up

Frequency coverage: 66-88 Mhz

Yupiteru MVT-7100 – All mode switchable handheld HF/VHF/UHF scanning receiver. Covers 0.5-1650MHz.

Features 1000 memories, over 500 pass

telescopic antenna.

WINH

Rechargeable

memories, 10 limit search banks, 12 step sizes. Comes complete with earpiece, belt clip, wrist strap, rechargeable batteries, PSU, in-car adaptor and

RING FOR THIS MONTH'S SPECIAL OFFER

> Super Syncro 1300 – 1100mAH Nickel Metal Hydride (NiMH) AA size

> the capacity of NiCds. £3.00 inc P&P.

Skyscan DX-V1300 base disconne – Most disconnes only have horizontal elements and

with a scanner. Most of the transmissions that you

transmitted from vertically mounted antennas. The

DX-V1300 has both vertical and horizontal elements

this is the reason that they are not ideal for use

for maximum reception. Constructed from best quality stainless steel and aluminium and comes complete with mounting pole. **£49.95** + £3 P&P.

are likely to receive on your scanner are

Wideband mini-mag antenna – Wideband (25-

coax cable terminated in BNC connector. £29.95 + £3 P&P.

1300MHz) receive antenna featuring super strong miniature magnet and

rechargeable cells. No memory effect. Twice

108-174Mhz

406-512Mhz 806-956Mhz

Includes rechargeable batteries and charger





Listen to the World! Call SMC now on 01703 246222 for friendly impartial advice

Receivers

YAESU FRG-100 HF Receiver



One of our best selling HF Receivers

50kHz - 30 MHz, USB/LSB/CW/AM/FM*, 10Hz/100Hz (CW, SSB) 100Hz/1kHz (AM,FM) Tuning steps. 50 Memory Channels, CAT Compatible,

*Optional FM Unit available.

OUR PRICE £425.00 Including AC Adaptor

AOR AR8000 Scanner



The AR8000 offers the benefits of short wave & professional wide band VHF/UHF receiver. 500kHz - 1900MHz AM/NFM/WFM/USB/LSB/CW 1,000 nameable memories Internal Nicads, 12V DC and 240AC mains (PSU included)

NOW ONLY £275.00 INC. FREE CARRY CASE COMING SOON THE NEW AR8200 SCANNER ONLY £369.00

Lowe Receivers

SMC are proud to announce that we have now acquired the manufacturing and marketing rights for the Lowe receivers.

Our HF150 has been one of the World's best selling Short Wave receivers over the last 6 years, with over 10,000 units sold. Now we are pleased to announce the new enhanced version with even better performance - the HF150 europa. This is innovation at its very best The HF-150 europa is designed to be a survivor. Withsolid hard alloy casings, metal panels, and machined parts. The level of mechanical strength ensures excellent stability and shock proofing.



Tuning range is from 30kHz to 30MHz with a variable tuning rate according to the speed of rotation of the main tuning

knob. For large frequency shifts, a single press on the Fast button gives tuning in 100kHz steps; a second press returning you to ultra-fine tuning rate. In the dual conversion design there are two carefully chosen IF bandwidths of 2.6kHz and 6.5kHz, selectable at will by the user to suit reception conditions, whilst the use of guartz crystal master



oscillators ensures long term frequency accuracy. Tuning frequency is displayed on a clear 5 digit liquid crystal display which is also used to show all other important operating functions.

60 memory channels are provided, each storing frequency and mode. Memory access is easy and unambiguous, as are all the operating features of the HF150 europa. The whole concept of the HF150 europa is to provide every desirable feature for the listener whilst keeping operation as simple as

> possible. Call us for more

> > information

Worldband Radios

NEW SANGEAN ATS 909



SSB (USB + LSB), 40Hz Step Fine Tuning. Auto scan and preset in priorty of signal strength in FM/MW/LW bands. 306 Memories. RDS (Radio Data System) on PI, PS and CT for station time and clock. 42 world times built in.

> ONLY £139.00 Including AC Adaptor

SANGEAN ATS 818



After popular demand we now have the 818 back in stock.

Five tuning methods, direct frequency, auto scan, manual scan, memory recall and rotary tuning. 45 memory presets 9 on each of FM,LW,MW and 18 presets on SW • AM Wide/Narrow filter • Full coverage of the SW meter band 120m to 11m • Standby funtion • Adjustable RF Gain • BFO Control

Dual conversion design.

STILL ONLY £99.00 Including AC Adaptor

Data Products

SMC Multidata Interface Manufactured exclusively for SMC by SMC.

Our entry level offering into the exciting world of data over radio. DOS based multimode RS232 Receive Interface Module. Supports Colour SSTV, FAX (inc WEFAX), CW, RTTY and AMTOR.

Minimum requirement - 286 PC with VGA screen.

ONLY £29.95 - Plug and Play (CE Approved unlike some competitors

products). NOW INCLUDES WINDOWS

3.1/95 SOFTWARE ONLY £29.95 Plug and Play Minimum req. - 286 PC with VGA screen

GPS Systems



GPS-III The ultimate Global Positioning System with in built maps

The GPS III features an excellent on screen map resolvable down to 500 feet with up to 500 user definable way points. The map has details of millions of motorways, railways, rivers and shorelines.

The GPS III fits comfortably in your hand or on your dashboard.

GPS-12

An affordable alternative to the GPS III The GPS 12 has a rocker keypad design that provides true one-handed user friendly operation. It also features 500 available waypoints, 1024 track log points and nine proximity waypoints. With a host of other features including a moving map plotter displaying waypoint names and symbols plus average and maximum speed

The Garmin 12 parallel channel receiver will find your position fast and keep your position even in dense foliage.

CALL FOR OUR BEST PRICES



Saturday. E:mail: amateur@smc-comms.com Web: http://www.smc-comms.com Reg Ward & Co, 1 Westminster House, West Street, Axminster, Devon EX13 5NX.

Tel: (01297) 34918 Fax: (01297) 34949. Open 9-5.30pm Tuesday-Saturday. E:mail: regward@smc-comms.com

BOOK REVIEW DAVENTRY CALLING THE WORLD BY NORMAN TOMALIN

CONPETITION

OSL

REVIEW

SPECIAL

PUBLISHED BY CAEDMON OF WHITBY. £7.50

To anyone with even the slightest interest in broadcasting history this privately published, 95-page good quality and well illustrated booklet will provided fascinating reading. I say this because I think there must be many other people who like me, have passed many times up and down the old A5 and the nearby M1 admiring the extensive, and very famous 'aerial farm' that comprised the old Daventry transmitter site.

BADADCAST PHOJECT

And again like myself I've no doubt that they also wish they'd been able to visit the station 'as it was' before the multitude of h.f. masts disappeared forever...particularly the most fascinating structure - the giant 'anti-fading' medium wave radiator used for the original 'Third Programme' on medium waves. This incredible mast dominated the Northamptonshire countryside and like the author - I too witnessed it engulfed in a thunderstorm while in the area. Something to remember!

If you've not been fortunate enough to read *BBC Engineering History 1922-1972* by E. Pawley (long out of print but still on some public library shelves) this book provides a superb, personal, detailed and warmly written tribute to a pioneering broadcasting station which during its long service transmitted on long, medium and short waves and provided 'special services' including the famous 49 Metre band radar experiment. But even if you have read Pawley's massive tome (I recommended it) Norman Tomalin's account provides a very 'personal' account by someone who worked there.

Highly readable from the foreword (written I believe by the genuine 'Professor' Stanley Unwin' - the originator of the comical 'techno-speak' who entertained us for many years on radio and TV and who also started as a BBC Engineer) right through to the end pages I thoroughly recommend this book. A first class, fascinating read which conveys technical information,

Engineer) right through to the end pages I thoroughly recommend this book. A first class, fascinating read which conveys technical information, life on duty at the station and an inkling of what it was like to work perched up on the top of the famous Borough Hill. **Very highly** recommended.

Daventry calling the World is available from the publishers, post free. Contact: Caedmon of Whitby, Headlands, 128 Upgang Lane, Whitby, North Yorkshire YO21 3JJ. Tel: (01947) 604646. Price is £7.50.

The Association for International Broadcasting

REGULAR

NEUIS

FEATURE

The Association for International Broadcasting brings you a whole world of radio.

A World of Radio

For the complete tuning information source, choose the Global Radio Guide. Published twice a year, the Global Radio Guide is the comprehensive directory of all the world's English-language radio stations.

With complete and detailed frequency information, the Global Radio Guide allows you to tune to stations right across the world.


Combine the Global Radio Guide with The Channel, the Association for International Broadcasting's regular magazine, and you can keep up to date with the latest developments in the rapidly changing international electronic media scene, world-wide.

To order the Global Radio Guide, send a cheque or postal order for £4.25 to the Association for International Broadcasting, PO Box 4440, Walton, C014 8BX.

Or fax your Visa or Mastercard number and expiry to: 01255 676996.

The Association for International Broadcasting is a non-profit making organisation





SUBS

PROMO

DECODE SPECIAL...DECODE SPECIAL...DECODE SPECIAL...DECODE SPECIAL...DECODE

be adjusted and we will cover these in order here

SPECIA:

CODE

Ĕ

GIA

Ě

SPJ

曰

A

000

SPECI

DECODE

4

ECL

SP

ECODE

D

F A

SPECI.

DECODE

AL.

SPECI

CODE

Section 1 - This where new users often slip-up. Because the simple comparator interface connects to the serial port they often mistakenly assume that this setting should be serial - wrong! If you are using the simple comparator the settings shown in the diagram are correct, e.g. 8 bits on COMPARATOR.

Section 2 - This is potentially more troublesome but the vast majority of users should be able to use one of two possible settings. To know which settings to use, you really need to know which COM port your interface is connected to. For most users this will be either COM 1 or COM 2. If you have a serial mouse, this is usually connected to COM 1 so, by

default, you must be connected to COM 2. The following table shows the standard settings assigned to each COM port:

Address	IRQ
03F8	4
02F8	3
	03F8

Section 3 - This section is specific to your computer and printer but it's worth using some simple, less demanding, settings to start with. I recommend leaving the Graphics and T-C graph setting at the standard VGA setting unless you're sure you have 600 x 800 pixel capability. Although this may not fully exploit your display system, it can make for a simpler start. For the printer settings, you need to step through the various options until you see your own printer name or a printer type that your printer can emulate. If in doubt you will need to refer to your printer manual. However, Epson 9-pin is usually a safe starting point.

Section 4 - You will only need to adjust the interrupt frequency if you are using a slow PC. By lowering this value from the pre-set 7500 you progressively reduce the demand on the processor. The disadvantage is a reduction in image resolution.

When you've finished changing the settings in the Configuration screen, press Ctrl Enter to return to the main menu.

First FAX Picture

You're now ready to attempt your first FAX picture. For this exercise I'll take you through the steps required to receive weather charts from the Met Office at Bracknell.

- 1. Tune your receiver to around 4.610 or 8.040MHz u.s.b. where you should either hear a steady carrier or a cyclic grating sound. The carrier shows that the station is at rest, whilst the grating sound means a FAX image is currently being sent.
- 2. Select FAX option from the JVFAX main menu.
- 3. Press M and select mode 1 WEFAX 576 from the menu. 4. Now press D until the number 400 is displayed. This sets JVFAX for the standard h.f. shift of ±400Hz.
- 5. Press T to start the auto-tune function.
- 6. Next press F2 to enable quick save.
- 7. If you're happy that the previous steps went OK you can now press 'A' to start the picture capture. If all is OK you should see the picture start to build-up on the screen.

When you have a basic picture, you can carefully alter the receiver tuning to give the best picture. You only need to make

198 89156 FRUH 191 SUCHT EGRE METER ERY_____ ION ICE EDGE -----10/07/98 10/07/98 26

Hamburg Chart Received Using JVFAX. This is all you need for the Data modes.

very small adjustments and make sure you leave time for the result of each move to show through into the displayed image.

Once you've cracked your first image you can go back to the configuration screen and try optimising the settings for your set-up.

RadioRaft

This program is comparatively new to the radio scene, but offers the listener access to a wide range of data modes. Perhaps the most

attractive feature of the program, is its ability to automatically analyse data signals, establish the mode and data speed then start decoding the message. This is truly remarkable for a package in this price range and makes it very popular with new listeners. As well as offering excellent facilities RadioRaft is also one of the easier programs to set up. Installation of the software is simply a question of following the instructions in the README file and the interface required is the same as that for HAMCOMM and JVFAX.

Configuring the program for your system is simply a question of selecting the appropriate COM port and setting the appropriate interface. This latter setting has caused some confusion in the past but if you're using a HAMCOMM type interface you need to select 'AF Interface' from the SETTINGS menu.

One other tip concerns the tuning indicator. Rather than operating as a conventional frequency meter RadioRaft's tuning indicator has different functions for each side of the indicator. The indicator sits in the top right-hand corner of the screen and looks like this:

<SIGNAL>

The hyphens on the left-hand side are used to indicate the error rate of the signal whilst the right-hand side shows the degree of synchronisation. You don't need to get too bothered about this as you just need to make sure you get as many lines as possible for the best reception.

Getting The Software

There are lots of ways to get your hands on these software packages and the associated interfaces. You will find them on sale at just about every radio rally and many of the Internet software archives have ham radio sections with this software. You will also find plenty of adverts for data products in this issue. To help you get started with Internet sources, here are a few sites worth a visit:

www.btinternet.com/~mikespage ftp.funet.fi/pub/ham

www.pervisell.com

http://www.gem.net/~berri/wun

ourworld.compuserve.com/homepages/F6FLT

ourworld.compuserve.com/homepages/klingenfuss/ho mepage.htm

I should also make mention of Pervisell Ltd. who have provided excellent service to 'Decode' readers for may years now. They can supply registered versions of all the programs mentioned here and also supply a particularly good range interfaces at very reasonable prices. Pervisell can be found at: Pervisell Ltd., 8 Temple End, High Wycombe, Bucks HP13 5DR. Tel: (01494) 443033.

14.5857 14.6267 14.7183 14.8017 14.9267 15.9617 15.9617 16.0208 16.0777 16.2617 16.3518 17.55494 17.5509 17.5524 18.0427 18.3207 18.3802

18.5037 19.0487 19.1017 19.1311 19.1457 19.2047 19.2047 19.2167 19.2252

RETP

RFI

RFHI RFTJ RFTJ RFTJ

RFFA RFVI RFTJD

RFTJ RFTJ RFTJ RFTJD RFTJ RFFA

RFFA RFLI

FF Ndjamena FF FT DË France FF Nourmea FF Dakar FF Dakar FF Dakar FF Di DË France FF Di DË France FF Di DË France FF Dakar FF Dakar

FF Paris FF Paris FF FT DE France FF Unidentified FF Dakar FF Unidentified FF Fort-de-France FF Fort-de-France FF Unidentified

DECODE SPECIAL. DECODE SPECIAL...DECODE SPECIAL PECIAL. .DECODE SPECI

Frequencies for Complex Data Modes

Now you know how to drive your shareware decoder, here are some interesting modes to practice on. Don't forget, these are point-to-point links that don't operate 24 hours a day. You will need a bit of patience to catch signals on the frequencies listed. For your convenience, we've listed the channels in mode groups in frequency order. - Happy Listening.

3SC					
Freq	Callsign	Station	ITU	Mode	Settings
4.2035		Ship Dauria		35C	50/170
8.5800	RKLM	Arkhangelsk		3SC	50/170
8.6450	UAT	Moscow Radio		35C	50/170
10.2410		Unidentified		35C	50/250
12.5493		Pioner Wolkow		35C	50/170
12.5645		Ship		35C	50/170
16.7335		TH Timofeews SW5		3SC	50/170
16.7425		Ship		35C	50/170
16.8025		Morskaa Zwezda		3SC	50/170
16.9270	UIW	Kaliningrad Radio		35C	50/170
17.0200	UDK	Murmansk Radio		35C	50/170
17.1410	UFN	Novorossiysk		3SC	50/170

12.5645		Ship		35C	50/170	19.1311		FF Unidentified		ARQ-E3	192/400
16.7335		TH Timofeews SWS		3SC	50/170	19.1457	RFTJ	FF Dakar		ARQ-E3	200/400
16.7425		Ship		35C	50/170	19.2047		FF Unidentified		ARQ-E3	100/400
16.8025		Morskaa Zwezda		3SC	50/170	19.2047	RFLI	FF Fort-de-France	MRT	ARQ-E3	100/425
16.9270	UW	Kaliningrad Radio		35C	50/170	19.2167	RFLI	FF Fort-de-France	MRT	ARQ-E3	100/425
17.0200	UDK	Murmansk Radio		35C	50/170	19.2252		FF Unidentified		ARQ-E3	200/400
17.1410	UFN	Novorossiysk		3SC	50/170	19.5302	FJY2	DTRE Kerguelen		ARQ-E3	96/400
						20.1797	RFFA	FF Paris		ARQ-E3	100/400
ARABIC						20.3267	REVI	FF 5t. Denis	REU	ARQ-E3	100/425
						20.6337	RFVI	FF Le Port		ARQ-E3	100/400
Freq	Callsign	Station	ITU	Mode	Settings	20.8133		FF Unidentified		ARQ-E3	96/400
18.4961	CNM80X11	MAPRabat		ARABIC	50/400						
ARQ-6			-			ARQ-M	Callsign	Station	ITU	Mode	Settings
Freq	Callsign	Station	ITU	Mode	Settings	7.7552	RFQP	FF Djibouti	DJI	ARQ-M	200 bd.
14.8580		French Embassy Kinshasa		ARQ-6	200/400						
17.4140	RFGW	MFA Paris		ARQ-6	200/400		40				
18.2030		Unidentified	_	ARQ-6	100/400	ARQ-M-3	42				
18.3560	RFGW	MFA Paris		ARQ-6	200/400	Freq	Callsign	Station	ITU	Mode	Settings
18.5260	LRVL	French Embassy Libreville		ARQ-6	200/400	3.8327	REEP	FF Paris		ARQ-M-342	
19.1950		French Embassy Kinshasa		ARQ-6	200/400	3.8992		FF Paris			
20.1350	RFGW	MFA Paris		ARQ-6	200/400	5.2215	TYE	Contonou Air			
20.1820		French Embassy Conakry		ARQ-6	200/400	7.5240	TYE	Contonou Air			
20.5180		French Embassy Kinshasa		ARQ-6	200/400	8.0502	RFQP	FF Diibouti			
20.7420											
	RFGW	MFA Paris		ARQ-6	200/400	8 1082	REOP	FF Dilbouti		ARO-M-342	200/400
20.9250	RFGW NDJX	MFA Paris French Embassy Ndjamena	_	ARQ-6 ARQ-6	200/400	8.1082	RFQP	FF Djibouti RN Gibraltar		ARQ-M-342 ARQ-M-342	

ARQ-E	C. II. (-).
Freq	Callsign
3.1665	
3.2000	
3.2885	
3.3012	
20202	

ing -					
Freq	Callsign	Station	ITU	Mode	Settings
3.1665		GAF		ARQ-E	85.7/170
3.2000		Unidentified		ARQ-E	96/85
3.2885		GAF		ARQ-E	85.7/170
3.3012		Unidentified		ARQ-E	46.2/170
3.8585		GAF		ARQ-E	85.7/170
4.0242	_	Unidentified		ARQ-E	72/400
4.7980		GAF		ARQ-E	85.7/170
4.9440		GAF		ARQ-E	85.7/170
5.2840		Unidentified		ARQ-E	85.7/170
5,3010		Unidentified		ARQ-E	192/400
5.4300	REFHCB	FF Bastia		ARQ-E	192/400
5.7325		Unidentified		ARQ-E	72/430
5.9110		Unidentified		ARQ-E	72/400
6.8340	RFFXL	FF Nagoura		ARQ-E	184.6/400
6.8390		Unidentified		ARQ-E	72/400
6.9638	RFLIGA	FF Kourou		ARQ-E	192/170
7.5860		FF Dzaoudzi		ARQ-E	96/400
7.6225		FF Unidentified		ARQ-E	72/400
7.7160		Unidentified		ARQ-E	192/170
7.8417	RFFXI	FF Bangui		ARQ-E	96/400
7.9460	RFVI	FF Le Port		ARQ-E	96/400
8.0150	RFFX	FF Paris		ARQ-E	184.6/345
10.3640	RFTJD	FF Libreville		ARQ-E	48/850
10.6260	RFFXL	FF Nagoura		ARQ-E	184.6/400
13.5725	RFFX	FF Paris		ARQ-E	184.6/400
15.8617	RFFX	FF Paris		ARQ-E	96/170
15.8627	RFFX	FF Paris		ARQ-E	96/400
16.2170	WJI	Rome		ARQ-E	96/850
16.2277	REEX!	FF Bangui		ARQ-E	96/400
17,4227	REEVAE	FF Dhahran		ARQ-E	200/400

ANQ-L3	A	R	Q	Ц	E	3
--------	---	---	---	---	---	---

RQ-E3					
Freq	Callsign	Station	ITU	Mode	Settings
4.0121	5ST	Antananarivo Air		ARQ-E3	48/400
5.0717		Unidentified FF		ARQ-E3	192/400
6.8367	RFTPA	FF Ndjamena		ARQ-E3	200/400
6.9587		FF Unidentified		ARQ-E3	200/400
7.4567	RFTJ	FF Dakar		ARQ-E3	192/100
7.8222	RFFA	FF Paris		ARQ-E3	200/400
7.8315	5ST	Antananarivo Air		ARQ-E3	48/400
7.8967	RFLI	FF FT DE France		ARQ-E3	96/400
9.0767	RFFA	FF Paris		ARQ-E3	192/400
9.1267	RFTJD	FF Libreville		ARQ-E3	192/400
9.9837	RFFA	FF Paris		ARQ-E3	100/400
10.0487	RFFA	FF Paris		ARQ-E3	192/400
10.1777	RFFA	FF Paris		ARQ-E3	192/400
10.3937		FF Paris		ARQ-E3	200/400
10.4937	RFTJF	FF Port Bouet		ARQ-E3	48/400
10.5217	RFLI	FF FT DE France		ARQ-E3	192/400
10.8692	REVI	FF Le Port		ARQ-E3	100/400
10.8737	REVI	FF Le Port		ARQ-E3	100/400
10.9177	RFTJ	FF Dakar		ARQ-E3	48/400
11.1107	RFLI	FF Fort-de-France	MRT	ARQ-E3	192/425
11.1127	RFHJ	FF Papeete	OCE	ARQ-E3	100/425
12.2282		FF Unidentified		ARQ-E3	200/400
13.4442	RFQP	FF Djibouti		ARO-E3	100/400
13.5437	RFTJD	FF Libreville		ARQ-E3	193/400
13.5937		FF Paris		ARQ-E3	192/170
13.8467	REVI	FF Le Port		ARQ-E3	100/400
13.9777		FF Paris		ARQ-E3	200/400
13.9867	RFFA	FF Paris		ARQ-E3	192/400
14.4817	RFTJ	FF Dakar		ARQ-E3	48/400

Freq	Callsign	Station	ITU	Mode	Settings
3.8327	RFFP	FF Paris		ARQ-M-342	200/400
3.8992		FF Paris		ARQ-M-342	200/400
5.2215	TYE	Contonou Air		ARQ-M-342	96/400
7.5240	TYE	Contonou Air		ARQ-M-342	96/400
8.0502	RFQP	FF Diibouti		ARQ-M-342	200/400
8.1082	REOP	FF Diibouti		ARQ-M-342	200/400
10.4169	GYU	RN Gibraltar		ARQ-M-342	96/340
11.4167	RFFVAY	FF Sarajevo		ARQ-M-342	200/400
12.3271	GYU	RN Gibraltar		ARQ-M-342	96/340
13.4749	GYU	RN Gibraltar		ARQ-M-342	96/340
14.7609	GYU	RN Gibraltar		ARQ-M-342	
16.1652	RFFA	FF Paris		ARQ-M-342	200/400
16,1932	RFOP	FF Diibouti		ARQ-M-342	200/400
16.2802	REFA	FF Paris		ARO-M-342	200/400
7.4840	5NN299	MFA Warsaw		ARQ-POL	100/170
ARQ-POL	Callsign	Station	ITU	Mode	Settings
8.1479	5NN299	MFA Warsaw		ARQ-POL	100/170
9.2340		Polish Embassy Tehran		ARQ-POL	100/250
10.3140	SNN299	MFA Warsaw		ARQ-POL	100/250
10.9120		Polish Embassy Calro		ARQ-POL	100/250
11.4710	SNN299	MFA Warsaw		ARQ-POL	100/250
13.4460		Polish Embassy		ARQ-POL	100/250
14.6390		Polish Embassy		ARQ-POL	100/250
16.3220		Polish Embassy Baghdad		ARQ-POL	100/250
18.7251		Polish Embassy	_	ARQ-POL	100/300
ARQ-RS					
Freq	Callsign	Station	ITU	Mode	Settings
5.3450		Unidentified		ARQ-RS	228.6/200
8.0130		MFA Rome		ARQ-RS	228/200
9.2779	DMK	MFA Bonn		ARQ-R5	228.6/200
9.2940		MFA Rome		ARQ-R5	228.6/200
9.2960		MFA Rome		ARQ-R5	240
11,1490		Turkish Embassy		ARO-R5	240

8.0130		MFA Kome	AKQ-KS	228/200
9.2779	DMK	MFA Bonn	ARQ-R5	228.6/200
9.2940		MFA Rome	ARQ-R5	228.6/200
9.2960		MFA Rome	ARQ-R5	240
11.1490		Turkish Embassy	ARQ-R5	240
11.1630		MFA Rome	ARQ-RS	228.6/170
11.5365		MFA Bonn	ARQ-RS	228.6/200
13.5106	DMK	MFA Bonn	ARQ-RS	228.6/200
14.4100		Unidentified	ARQ-R5	228/200
14.8810		MFA Rome	ARQ-R5	228.6/200
15.8585		MFA Bonn	ARQ-R5	228.6/200
16.0204	DMK	MFA Bonn	ARQ-RS	228.6/170
17.4610	DMK	MFA Bonn	ARQ-R5	228/200
18.2893		Unidentified	ARQ-RS	228.6/170
19.2390		MFA Rome	ARQ-R5	240
19.8680		Unidentified	ARQ-RS	228.6/170
20.0200		MFA Bonn	ARQ-R5	228.6/200
20.4206		MFA Bonn	ARQ-RS	228.6/170

	Callsign	Station	ITU	Mode	Settings	
14.9704		Swedish Embassy		ARQ-SWE	100/400	
15.8217	SAM	MFA Stockholm		ARQ-SWE	100/400	
18.1874	SAM	MFA Stockholm		ARQ-SWE	100/400	

ARTRAC

Freq	Calisign	Station	110	Mode	setungs
13.3766		Hungarian Embassy		ARTRAC	125/170
13.3770	HGX21	MFA Budapest		ARTRAC	125/170
14.8404	HGX21	MFA Budapest		ARTRAC	125/170
14.8412	HGX44	Embassy Baghdad		ARTRAC	125/170
15.6766		MFA Budapest		ARTRAC	125/170
18.0404	HGX21	MFA Budapest		ARTRAC	125/170
18.0412		Unidentified		ARTRAC	125/170
18.4004		MFA Budapest		ARTRAC	125/170
19.8104	HGX42	Hungarian Embassy Tehran		ARTRAC	125/170

Continued on page 38...

Satt

200/400 192/400 100/400 100/400 192/400

192/400 192/400 192/400 192/400 192/170

192/380 192/170 192/400 193/380 192/400 192/400 192/400 192/400 192/400

192/400 192/400

ARQ-E3 AR

ARQ-E ARQ-E

NEW AR8200 The Superior Concept

The AR8200 is the 'first' and 'only' (so far) receiver to correctly implement the new 8.33 kHz airband channel step enabling spot on reception with correct tuning and searching. If your main interest is listening to airband it's worth considering the AR8200 as a safe investment beyond 1999.

8.33 kHz tuning step: International governing bodies have recently redefined the VHF airband tuning step to provide additional frequencies, **ultimately many older receivers will not be able to correctly receive these new channels.** Latest information suggests that the new allocation will come into effect on 01.01.1999 for parts of Europe (although this will probably be pushed back another year) and one year later in the UK. Being at 'the cutting edge' the AR8200 supports **8.33 kHz** correctly implemented as eight-and-one-third kHz. This means that the AR8200 will tune the VHF airband displaying the following steps 118.0083(3), 118.0166(6), 118.0250(0) MHz, the end numbers are correctly forced to **33** then **66** then **99** as the last digits so would quickly drop out of channel synchronisation, further tuning of other receivers would result in the end digits displaying 32, 65, 98 then 31, 64, 97 then 30, 64, 96 etc. If your radio cannot tune in 8.33 kHz steps, you cannot correctly search the new allocation, although tuning within 1 kHz (or tuning in 1 kHz steps) will enable you to hear the traffic, you will not be able to search. not be able to search.

not be able to search. Selectivity is not a problem with the AR8200 as a narrow AM bandwidth is also supported (although undoubtedly the geographical allocation of tightly allocated channels will be taken into consideration by the governing bodies??). The AR8200 channel steps may also be programmed in multiples of 50 Hz in any mode. Extensive step-adjust and frequency offset facilities are also provided to ensure accurate tracking of the most obscure band plans. A wide frequency coverage is available from 530 kHz to 2040 MHz with no gaps. A.F.C.: Automatic Frequency Control is included for spot on tuning ensuring that nothing is missed, this is especially useful for monitoring offset transmissions of London ATC etc without the need to retune. Alpha text: A larger than average back lit LCD with contrast control provides operational data. Alphanumeric text

AR 8200

SRC



Alpha text: A larger than average back lit LCD with contrast control provides operational data. Alphanumeric text comments of up to 12 characters may be added to memory channels, memory banks and search banks (for example **MANCHEST APP**) for easy identification reducing the need for a complex list or data base

A text search feature simplifies recall of stored information.

Band scope: A high resolution signal meter and **multi-function band scope** is provided, this enables you to visually interrogate up to 10 MHz bandwidth at a time for activity, peak hold assists location of unusual or sporadic transmissions. **Flexible dynamic memory bank layout** is provided (memory banks may be varied in size between 10 and 90 channels each i.e. bank 'A' 80 channels / bank 'a' 20 channels with bank 'B' 40 channels / bank 'b' 60 channels etc). 1,000 memories, 20 memory banks, 40 search banks, select scan list, priority and lockout facilities are included. It is also possible to edit and delete individual memories, swap, copy, move and delete whole banks including dumping all data. Computer control is available via a metallic side mounted robust

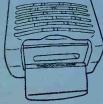
connector and optional lead, an extensive RS232 command list is supported. A software package is under development which will be made available as an internet **free** download over the coming months. This connector also supports clone of data between two AR8200 along with tape output, detector output, mute and AGC. Optional internal SLOT CARDS (which fit into the AR8200 base) extend the AR8200 capability even further: *Memory slot card* (increase storage to 4,000 memories, 160 search banks). CTCSS slot card squelch & search. Record chip slot card (records up to 20 capability and the search and the s 20 seconds of audio). Tone eliminator slot card, Voice inverter slot card. The side keypad provides four arrow keys presented as a single 'rocker' resulting in more natural and intuitive navigation through the on-screen menus. Tuning is accomplished via a variety of controls including a side panel indented main tuning dial, arrow keys and keypad. The scratch resistant "military green" cabinet has a quality

feel.

Supplied with: NiCads, charger, cigar lead, whip aerial, MW bar, belt hook & screws, strap, operating manual



4E East Mill, Bridgefoot, Belper, Derbyshire, DE56 2UA England Tel: 01773 880788 Fax: 01773 880780 info@aor.co.uk www.demon.co.uk/aor E&OE





Spectrum monitoring for AOR ICOM and KENWOOD receivers... It is not a common sight to see an ICOM receiver featured in an

It is not a common sight to see an **ICOM receiver** featured in an AOR advertisement, this is a special occasion demonstrating the *COMPATIBILITY* between the AOR SDU5000 Spectrum Display Unit with both AOR and ICOM receivers (AOR AR5000, AR3000A, ICOM R8500, R7100, R7000, R9000).



The SDU5000 Spectrum Display Unit adds a variety of features to extend your receiver's capabilities, such as visually identifying new active frequencies and taking measurements. The SDU5000 may be used with a number of receivers (which have a 10.7 MHz I.F. output) and provides a bandwidth up to ± 5 MHz in 1 kHz

AOR products are sold by many dealers large and small. Below is a sample of the most "active" dealers in the UK who procure stock and have the full after-sales support of AOR (UK) LTD. All main equipment supplied by AOR (UK) LTD carries a silver label on the carton stating that distribution has been via AOR (UK), this is your assurance of after-sales service. The list appears in no particular order.... It is advisable to contact dealers prior to travelling to check availability of products.

• Waters & Stanton Essex Tel: 01702 206835 • ASK Electronics Ltd London Tel: 0171 637 0353

• Martin Lynch & Son London Tel: 0181 566 1120 • Haydon Communications London 0181 951 5781 West Mids Tel: 01384 481681 • Nevada Communications Portsmouth Tel: 01705 662145 South Midland Comm. Ltd Eastleigh Tel: 01703 255111 Reg Ward & Co Devon Tel: 01297 34918 ARC - Amateur Radio Comms Merseyside Tel: 01925 229881 Lowe Electronics Matlock Tel: 01625 580800 Newcastle Tel: 0191 214 5424 Bristol Tel: 017931 5263 Plymouth Tel: 01752 257224

Newcastle 10: 017 21 5424 Bristol Tel: 0117 931 5263 Plymouth Tel: 01752 257224 S.R.P. Trading Worcestershire Tel:01562 730672 Birmingham Tel: 0121 460 1581

Photo Acoustic Ltd Bucks. Tel: 01908 610625

Javiation West Yorkshire Tel: 01274 732146 Northern Shortwave Centre Cumbria Tel: 01228 590011 Jaycee Electronics Ltd Frife Tel: 01592 756962

The Shortwave Shop Dorset Tel:01202 490099

Air Supply Leeds Tel: 0113 250 9581 RAS

Nottingham Tel: 0115 928 0267 CB37 Communications Cheshire Tel: 01270 588440

Link Electronics Peterborough Tel: 01733 345731 OSL Communications Weston Super Mare Tel: 01934 512 757

EARS Essex Tel: 01268 752522 Micron Services Belfast Tel:01232 438610

Radio & Electronics Services Guernsey Tel: 01481 728837 Belgar Ltd Jersey Tel: 01534 877067

Long Communications Co. Donegal Tel: 00 353 733 7323 Waterford Communications Centre Waterford Tel: 00 353 88 532656 increments with a resolution of 5 kHz or 30 kHz. When using selected AOR and ICOM receivers, the frequency, mode (& attenuator with some sets) may be controlled from the SDU5000 so that a displayed frequency may be easily monitored and the cursor frequency of the SDU5000 is equal to the receive frequency of the radio. Of course the SDU5000 also makes an excellent band scope so that adjacent channel activity may be constantly monitored, this is particularly popular with frequency management organisations. The SDU5000 may also be connected to a PC where all controls are accessible and display data can be downloaded for record and later analysis, you may measure the frequency and signal strength of historical events! Other receivers. It is also be possible to connect the SDU5000 to other receivers which provide a suitable (wide) I.F. output at 10.7 MHz (or in the range of 5.7 to 15.6 MHz) such as the KENWOOD TS870S.



You can reprogramme the SDU5000 centre frequency (front panel) when using other receivers which use different IF frequencies (Kenwood, Yaesu etc). In the case of the **Kenwood TSB705** the I.F. frequency is set to 8.83 MHz and results are good over a 50dB range. See the note at the end of the specification section of the revised sales leaflet for more examples... in practical terms the IF should be between 8.2 - 13.2 MHz for a 5 MHz span. **SDU5000 £699**

HAWK5000 is an optional Windows PC software package designed specifically for the SDU5000. £49

For further details please contact your dealer. Dealers currently participating in a SDU5000 promotion are identified by a star * AR5000 True high performance, voted best wide band receiver by readers of the German "funk" magazine in 1997. £1345



The enhanced **AR5000+3** includes AFC, Synchronous AM and noise blanker, voted best wide band receiver by readers of the German "funk" magazine in 1998. £1574



AR7030 High dynamic range, short wave receiver, awarded table-top receiver of the year 1996/97 by WRTH and 5-star editor's choice by Passport to World Band Radio 1997 & 98. Supplied with mains power unit, infrared hand control & comprehensive operating manual. **£799**

AR7030 PLUS Enhanced version, fitted with narrow AM filter, optical encoder, features CPU with 400 memory channels with alpha-tag, optimised components for highest performance. **£949**



AR3000A Evolution at its very best. Wide band all mode receiver, high performance, respected best seller. *£699*

AR8000 Although the AR8200 has arrived, the AR8000 is still in production and in great demand, a

testimony to its carefully thought-out design concept.

This unit provides a cost effective answer to those seeking wide frequency coverage, all mode reception and computer control features in a hand-held package. Frequency coverage is

500kHz to 1900MHz with no gaps, AM, NFM, WFM, USB, LSB, CW. Computer port and Opto Scout compatibility (optional leads & interface required).

£299



ARD-2 ACARS & NAVTEX decoder and display unit. Very simple to use, only one audio connection is required from a suitable receiver. Can be used portable from internal batteries or external 12V. A computer port is provided for enhancement but is not required for operation.

FREE display software is available from the AOR web site £295



Short Wave Magazine, September 1998

DECODE SPECIAL...DECODE SPECIAL...DECODE SPECIAL...DECODE SPECIAL...DECODE

QSL REVIEW

BODHS

SUBS

PROMO

FEATURE BROADCAST PROJECT SPECIAL COMPETITION

:
IAL.
PEC
E
DECODE SPEC
Ë A
L.
E SPECIA
E
DECODI
1
DE SPECIAL.
2
.DECODE
, ii
ECIA
SP
ODE
DEC
IAL.,
SPEC
DE
ECO
DE DE
LL.
CIL
PE
E
DH
ECO
D

REGULAR

NEUS

:00-8						8.700	9AR PKN	Rijeka Radio Balikpapan Radio		CW CW
Freq	Callsign	Station	ITU	Mode	Settings	12.662	7TF8	Boufarik Radio	ALG	CW
6.7213 6.8113		Unidentified Algerian Customs		COQ-8 COQ-8	26.7 26	12.675	SAA 9MG	Karlskrona Radio Penang Radio	S MLA	CW CW
9.1186		Algerian Embassy Rabat		COQ-8	26/6	12.6825	PKE	Amboina Radio	INS	CW
10.4673 13.4284		Algerian MOI Net MFA Algiers	_	COQ-8 COQ-8	26.6 26.6	12.6938	OFJ32 ZRQ5	Helsinki Radio Ny Capetown	FNL AFS	CW CW
16.2786		Unidentified		COQ-8	26.6	12.697	USU XSQ4	Mariupol Radio	UKR	CW
16.2813 16.3412		MFA Algiers MFA Algiers	_	COQ-8 COQ-8	26.6 26.6	12.709	A9M	Guangzhou Radio Bahrain Radio	CHN BHR	CW CW
16.3413		Unidentified		COQ-8		12.712	HLW	Seoul Radio	KOR	CW
18.1834 18.2026		MFA Algiers MFA Algiers	_	COQ-8 COQ-8	26.6 26.7	12.721	SPH61 LGJ	Gdynia Radio Rogaland Radio	POL	CW CW
18.5294		Algerian Embassy Genev	а	COQ-8	26.6	12.735	URL	Sevastopol Radio	UKR	CW
19.0336		Algerian Embassy Accra MFA Algiers	_	COQ-8 COQ-8	26.6 26.7	12.7385	PPR IRM	Rio Radio Roma Medici Radio	8	CW CW
19.0364		Algerian Embassy Yaoun	de	COQ-8	26.67	12.765	UCW4	St. Petersburg Radio	RUS	CW
19.0564		Unidentified		COQ-8	26	12.771 12.780	UHP5 D3E61	St. Petersburg Radio Luanda Radio	RUS	CW
101						12.7803	9AR	Rijeka Radio	HRV	CW
Freq	Callsign	Candian.	4774.1			12.7995	PCH51 TAH	Scheveningen Radio Istanbul Radio	HOL	CW
2.5795	9VG	Station Singapore Radio	SNG	Mode CW	Settings	12.8085	VTG7	Ny Bombay	IND	CW
4.213	VIP	Perth Radio	AUS	CW		12.8235	CTP GKB5	Ny Oeiras Portishead Radio	POR	CW
4.2285 4.2325	VIM VRX8	Melbourne Radio Hong Kong Radio	AUS	CW		12.838	URK9	Kertch Radio	G UKR	CW
4.245	VIS	Sydney Radio	AUS	CW		12.843	HLO Z\$J5	Seoul Radio	KOR	CW
4.2633 4.274	ZLO GKB4	Waiouru Radio Portishead Radio	NZL G	CW		12.856	XSG	Ny Capetown Shanghai Radio	AFS CHN	CW
4.274	KFS	Palo Alto Radio	USA	CW		12.864	XSW	Kaoshiung Radio	TWN	CW
4.275	HPP JNA	Panama Radio JMSA Tokyo Radio	PNR	CW CW		12.8875 12.891	EAD44 UFN	Madrid Radio Novorossiisk Radio	E RUS	CW
4.3055	ANL	JMSA Tokyo Radio	1	CW		12.910	UAT	Moskva Radio	RUS	CW
4.340 5.2375	XSQ FDI22	Guangzhou Radio AF Narbonne	CHN	CW		12.9165	OXZ6 HLW2	Lyngby Radio Seoul Radio	DNK KOR	CW CW
5.270	FDG	AF Bordeaux	F	CW		12.935	HLG	Seoul Radio	KOR	CW
5.342 5.880	FDY RMP	AF Orleans	F	CW		12.939	SPE61 LZW51	Szczecin Radio Varna Radio	POL	CW CW
5.880 6.330	RMP XSG	RUS Ny Kaliningrad Shanghai Radio	CHN	CW	_	12.9525	VIP	Perth Radio	AUS	CW
6.3865	ZSJ3	Ny Capetown	AFS	CW		12.965	USO5 UIW	Ismail Radio	UKR	CW
6.389 6.470	CTP SXA34	Ny Oeiras Ny Spata Attikis	POR GRC	CW		12.9885	LPD88	Katiningrad Radio General Pacheco Radio	KAL ARG	CW CW
6.4845	WSC	Tuckerton Radio	USA	CW		13.012	AQP6 IAR3	Ny Karachi	PAK	CW
6.4915 7.335	JOS FDC	Nagasaki Radio AF Metz	J	CW		13.0245	ASK	Roma Radio Karachi Radio	PAK	CW
7.3355	FDC	AF Metz	F	CW		13.029	SVB5	Athen Radio	GRC	CW
7.4705	FDC FDG	AF Metz	F	CW		13.050	UDK2 CLA32	Murmansk Radio Havana Radio	RU5 CUB	CW
7.668	8BY	AF Bordeaux INTEL	F	CW		13.0695	JOS	Nagasaki Radio	J	CW
8.4175	XSV	Tianjin Radio	CHN	CW		13.5279	S	Ny Arkhangelsk Ny Moscow	RUS	CW
8.420 8.4215	KHF VRX	Agana Radio Hong Kong Radio	GUM	CW CW		16.807	9VG	Singapore Radio	RUS	CW CW
8.422	NRV	USCG Guam	GUM	CW		16.8075 16.8075	GKE6 ZLA	Portishead Radio	G	CW
8.423 8.4265	UFL 9VG	Vladivostok Radio Singapore Radio	RU5 SNG	CW		16.8095	EAD	Awanui Radio Madrid Radio	NZL	CW CW
8.427	KPH	San Francisco Radio	USA	CW		16.8095	VIP	Perth Radio	AUS	CW
8.4295 8.430	NMO XSG	USCG Honolulu	HWI	CW		16.8115	A9M NRV	Bahrain Radio USCG Agana	BHR GUM	CW CW
8.4305	WLO	Shanghai Radio Mobile Radio	CHN USA	CW		16.813	UAT	Moskau Radio	RUS	CW
8.435	XSQ	Guangzhou Radio	CHN	CW		16.8185	9VG VRX	Singapore Radio Hong Kong Radio	SNG	CW CW
8.437 8.4406	4XZ UAT	Ny Haifa Moskva Radio	URS	CW	_	16.8225	9VG	Singapore Radio	SNG	CW
8.4445	KFS	Palo Alto Radio	USA	CW		16.880	XSQ	Guangzhou Radio Shanghai Radio	CHN	CW
8.448 8.450	A9M RUF	Bahrain Radio Sevastopol Radio	BHR	CW		16.910	XSG HLW	Seoul Radio	CHN	CW
8.450	SAA	Karlskrona Radio	S	CW		16.9112	JNA	JMSA Tokio	J	CW
8.457 8.457	OFJ	Helsinki Radio Dumai Radio	FNL	CW		16.9155 16.932	CBV 7TF10	Playa Ancha Radio Boufarik Radio	CHL	CW CW
8.473	PKE	Amboina Radio	INS	CW		16.9332	JOS	Nagasaki Radio	1	CW
8.4735 8.484	A7D HLF	Doha Radio	QAT	CW		16.940 16.9426	XSW 9AR	Kaoshiung Radio Rijeka Radio	TWN	CW
8.487	XSG	Seoul Radio Shanghai Radio	KOR CHN	CW		16.966	SVB6	Athen Radio	GRC	CW
8.491	AQP5	Ny Karachi	PAK	CW		16.974	SPE	Szczecin Radio	POL	CW
8.502 8.505	UFZ UFZ	Shanghai Radio Vladivostok Radio	CHN RUS	CW CW		16.986	CTP VRX81	Ny Oeiras Hong Kong Radio	POR	CW CW
8.510	UBB4	Kaliningrad Radio	KAL	CW		16.9928	UAT	Moskva Radio	RUS	CW
8.511 8.514	XSW2 XSO	Tai-chung Radio Guangzhou Radio	TWN	CW		17.011	TBO3 XSX	Ny Izmir Keelung Radio	TUR	CW CW
8.515	SAT	Tripoli Radio	CHN LBY	CW		17.013	5BA	Cyprus Radio	CYP	CW
3.521	VIP 9WW20	Perth Radio	AUS	CW		17.0216	TAH 1PD46	Istanbul Radio General Pacheco Radio	TUR	CW
8.522 8.532	9WW20 LZW40	Kuching Radio Varna Radio	MLE BUL	CW CW		17.0503	4XZ	Ny Haifa	ISR	CW
3.540	USU	Mariupol Radio	UKR	CW		- <u>17.0504</u> - 17.053	ASK	Karachi Radio	PAK	CW
8.542 8.5515	PKX2 CTP	Jakarta Radio Ny Oeiras	POR	CW CW		17.0648	EDZ6	Keelung Radio Madrid Radio	TWN E	CW CW
8.555	TBB7	Ny Ankara	TUR	CW		17.0742	LGX	Rogaland Radio	NOR	CW
3.5595 3.565	GKB4 D3E51	Portishead Radio Luanda Radio	G	CW CW		17.0948	SVA6 XSG	Athens Radio Shanghai Radio	GRC	CW CW
8.566	ZSJ4	Ny Capetown	AFS	CW		17.105	1RM	Roma Medico Radio	1	CW
3.570 3.571	WNU53	Slidell Radio	USA	CW		17.113	GKB6 USU	Portishead Radio Mariupol Radio	G UKR	CW CW
3.573	JNA CLA21	JMSA Tokyo Radio Havana Radio	CUB	CW CW		17.145	LZW72	Varna Radio	BUL	CW
.577	HLO	Seoul Radio	KOR	CW		17.147	URL 9MG	Sevastopol Radio	UKR	CW
3.584 3.586	VRX WCC	Hong Kong Radio Chatham Radio	USA	CW CW		17.1752	A9M	Penang Radio Bahrain Radio	BHR	CW
.589	HPP	Panama Radio	PNR	CW		17.177	URK9	Kertch Radio	UKR	CW
3.593 3.605	UUI	Odessa Radio Kaliningrad Radio	UKR	CW CW		17.1989	KF5 PCH	Palo Alto Radio Scheveningen Radio	HOL	CW CW
3.6165	URK9	Kertch Radio	UKR	CW		17.206	IAR	Rome Radio	1	CW
3.618	KPH 1150	San Francisco Radio	USA	CW		17.2397	PKX XSX	Jakarta Radio Keelung Radio	IN5 TWN	CW CW
8.624 8.632	1150 XSW	Guangzhou Radio Kaoshiung Radio	CHN TWN	CW CW		22.512	UAT	Moskva Radio	RUS	CW
3.634	PPR	Rio Radio	В	CW		22.5637 22.5755	9AR9 PKX	Rijeka Radio	HRV	CW
8.634 8.6365	VTG6 HLW	Ny Bombay Seoul Radio	KOR	CW CW		22.5755	JNA	Jakarta Radio JMSA Tokyo Radio	INS	CW CW
8.650	SPB43	Szczecin Radio	POL	CW						
B.658 B.661	ASK XSQ	Karachi Radio	PAK	CW		CW + SIT	R			
3.6642		Guangzhou Radio unknown	CHN	CW		EVV + SITC	Callsign	Station	ITU	Mode Settings
8.665	XSG	Shanghai Radio	CHN	CW		6.467	LF!	Rogaland Radio	NOR	CW + SITOR
8.6885 8.691	ZSC6 XST	Capetown Radio Qingdao Radio	AFS CHN	CW		8.417 8.418	GKE4	Portishead Radio	G	CW + SITOR
	7TF6	Boufarik Radio	ALG	CW		0.410	LMAR	Rome Radio Rogaland Radio	- 1	CW + SITOR

DECODE SPECIAL...DECODE SPECIAL...DECODE SPECIAL...DECODE SPECIAL...DECODE

PECIAL...DECODE SPECIAL...DECODE SPECIAL...DECODE SPECIAL...DECODE SPECIAL.

	Ы
• •	E
in sector	0
	9
- g	\Box
	Ħ
	S T C
	म
	CHI C
	2
	CIAL
	-
	ь. Р
	1
	E
	.DECO
	ົດ
	õ
	H
	H
	S
	5
	H
	Ω
	hand
	A
	5
	•
	PECIALD
	3
	ECODE SPECIALDEC
	H
	H
	1221
	S
	5
	E
	2
	-
	4
	ц. 1. С
	•
	5
	H
	õ
	õ
	Đ
	Ĭ
	S S S S S S S S S S S S S S S S S S S
	С
	B
	A
	ma
	1
	Ы
	E
	Q
	0
	CIALDECODE
	E
	07
	FU
	Ê
	ã
	Ĩ
	P
	H
	Н
	E
	EH O
	3
	9
	E
	Ω
	Р
	E
1	2
-	IA
	F
	•
	-

.419	VIP33 PPR	Perth Radio	AUS	CW + SITC			RPN 75	Kiyev Meteo Centro Met Ed Frei		FAX FAX	90/S76 120/576	
4205	9VG78	Rio Radio Singapore Radio	5NG	CW + SITC	DR	5.3360	RBW 41	Murmansk Meteo	RUS	FAX	120/576	
4205	HEC18 OXZ	Bern Radio Lyngby Radio	SUI DNK	CW + SITC CW + SITC	DR	5.3470 5.4050	RSW 71 JMJ 2	Arkhangesik Meteo Tokyo Meteo 1	RUS	FAX FAX	60/576 120/576	
.4215	9AR ESA	Rijeka Radio Tallinn Radio	HRV EST	CW + SITC CW + SITC		\$.5264 5.7050	BAF 6 LOR	Beijing Meteo Puerto Belgrano	CHN	FAX	120/576	
4225	USU HEC28	Mariupul Radio Bern Radio	UKR SUI	CW + SITC CW + SITC		5.7550	AXI 32 ZKLF	Darwin Meteo Wellington Meteo	AUS	FAX FAX	120/576	
4265	WCC OXZ	Chatham Radio Lyngby Radio	USA	CW + SITC CW + SITC	DR	5.8071	ZKLF	Auckland Meteo Copenhagen Meteo	NZL	FAX	120/576	_
4275	A9M	Bahrain Radio	BHR	CW + SITC	DR	5.8577	HLL 8	Seoul Meteo	KOR	FAX	120/576	
4275	SPA46 NMN	Gdynia Radio USCG Camslant	POL	CW + SITC CW + SITC	DR	S.869S 5.9080	RBV 78 AFS	Tashkent Meteo 2 USAF AWS Elk Horn	UZB USA	FAX FAX	90/576 120/576	
4285	PCH46 EAD	Scheveningen Radio Madrid Radio	HOL	CW + SITC CW + SITC		6.3405 6.4451	NMF	USCG Boston Murmansk Meteo	USA RUS	FAX FAX	120/576	_
431	TAH UAT	Istanbul Radio Moskau Radio	TUR RUS	CW + SITC CW + SITC		6.4525 6.4530	GYA NPG	RN London USN San Francisco	G USA	FAX	120/576	
433	8PO LPD	Barbados Radio General Pacheco Radio	BRB	CW + SITC	DR	6.4560 6.4964	CKN CFH	CF Vancouver CF HaliFfax	CAN	FAX	120/576 120/576	
435	VCT	Tors Cove Radio	CAN	CW + SITC	DR	6.7200	RPN 71	Kiyev Meteo	UKR	FAX	90/576	
459 541	LSD836 A9M	Argentina Radio Bahrain Radio	ARG BHR	CW + SITC CW + SITC	DR	6.7900 6.9060	YMA 20 AFS	Ankara Meteo USAF AWS Elk Horn	TUR USA	FAX FAX	90/576 120/576	
578 7565	LFI A9M	Rogaland Radio Bahrain Radio	NOR BHR	CW + SITC CW + SITC		6.9151 6.9170	XL1763 CZW	Charlottetown Radio Maritim Air Group	CAN	FAX	120/576	
8145 8155	CBV 9VG	Playa Ancha Radio Singapore Radio	CHL	CW + SITC	R	6.9500 7.3050	RJK 78 JMH 2	Kiyev Meteo Tokyo Meteo 2	UKR	FAX	90/576	
8155	OXZ	Lyngby Radio	DNK	CW + SITC	DR	7.3950	HSW 64	Bangkok Meteo	THA	FAX	120/576	_
8195 825	NMN WCC	USCG Camslant Chatham Radio	USA USA	CW + SITC CW + SITC	DR	7.3980 7.4050	ATP 57	USAF AWS Roosevelt Delhi Meteo	PTR IND	FAX FAX	120/576 120/576	
826 8265	ESA PCH6S	Tallinn Radio Scheveningen Radio	EST HOL	CW + SITC CW + SITC		7.4200	BDF HLL S	Shanghai Meteo Seoul Meteo	CHN KOR	FAX	120/576 120/576	
B385 B415	9AR 8PO	Rijeka Radio Barbados Radio	HRV BRB	CW + SITC CW + SITC	DR	7.4650	SYE	Nairobi Meteo Casey Meteo (summer)	KEN	FAX	120/576	
868	9VG48	Singapore Radio	SNG	CW + SITC)R	7.4950	RDK 23	Tbilisi Meteo	GEO	FAX	90/576	_
869 879	KHF LZW67	Guam Radio Varna Radio	GUM BUL	CW + SITC CW + SITC	R	7,5080 7,5350	ZRO 2 AXI 33	Pretoria Meteo Darwin Meteo	AFS	FAX	120/576 120/576	_
886 893	TAH USU	Istanbul Radio Mariupol Radio	TUR	CW + SITC CW + SITC	DR DR	7.5700	RBX 72 NKW	Tashkent Meteo 2 USN Diego Garcia	UZB	FAX	90/S76 120/576	
8985 976	UAT LSD836	Moscow Radio Argentina Radio	RUS	CW + SITC CW + SITC)R	7.5950 7.6300	AOK RNR 78	USN Rota	ERUS	FAX	120/576	
0665	A9M	Bahrain Radio	BHR	CW + SITC	DR	7.6700	NNK / B	Rostov na Donu Moscow Meteo	RUS	FAX	90/576 120/576	
685 692.5	WLO ZSC	Mobile Radio Capetown Radio	USA AFS	CW + SITC CW + SITC	DR	7.6950 7.7020	RTP 72	Moscow Meteo Irkutsk Meteo	RUS	FAX	120/576 90/576	
697 726	5VN63 A9M	Athens Radio Bahrain Radio	GRC BHR	CW + SITC CW + SITC		7.7100	VFR RGH 77	CCG Resolute Arkhangelsk Meteo	CAN RUS	FAX	120/576 60/576	
						7.8450	Null 77	Khabarovsk Met USAF AWS Roosevelt	PTR	FAX	90/576	
2						7.8800	DDK 3	Hamburg Meteo	D	FAX	120/576	
eq 1875	Callsign	Station GMDSS Afert Chan	πu	Mode DSC	Settings 100/170	7.9088 7.9680	RFU 7	Murmansk Meteo Rostov na Donu	RUS	FAX	120/576 90/576	_
3120 4145		GMDSS Alert Chan GMDSS Alert Chan		DSC DSC	100/170	8.0400 8.0800	GFA 23 NAA	Bracknell Meteo USN Cuttler	GUSA	FAX	120/576	
						8.0830 8.1039	RIJ 75 SVA 4	Tashkent Meteo 1	UZB	FAX	90/576	
<						8.1220	8AF 36	Athens Radio Beijing Meteo	CHN	FAX	120/576 120/576	
eq 1225	Callsign CFH	Station CF Halifax	CAN	Mode FAX	Settings 120/576	8.1400 8.1466	BMB IMB 55	Tai-pei Meteo Rome Meteo	TAI	FAX	120/576 120/576	
0520 3420	NOJ DHJ S1	USCG Kodiak Grengel Meteo	ALS	FAX FAX	120/576 120/576	8.1760 8.3022	FZR 81	Saint Denis Meteo Beijing Meteo	REU	FAX	120/576	
4010 6185	LSB GEE 25	Centro Mt.Marambio Brackneli Meteo	ATA G	FAX	120/576	8.3315 8.4440	GYA	RN London Murmansk Meteo	G	FAX	120/576	
6280	AXM 31	Melbourne Meteo	AU5	FAX	120/576	8.459	NOJ	Kodiak Meteo stn	RUS ALS	FAX	120/576 120/576	
7545 2315	CKN DHJ 51	CF Vancouver Grengel Meteo	CAN D	FAX FAX	120/576 120/576	8.4675 8.4940	JJC NUD	Tokyo Radio USN Adak	ALS	FAX	120/576 120/576	_
2320 2530	AFS VFF	USAF AWS Elk Horn CCG Igaluit	USA CAN	FAX FAX	120/576	8.5039 8.6772	NMG CBV	USCG New Orleans Valparaiso Radio	USA CHL	FAX	120/576 120/576	
2530 2800	VFR RBX 70	CCG Resolute Tashkent Meteo 1	CAN	FAX FAX	120/576 90/576	8.682	NMC	USCG San Francisco USN Rota	USA	FAX	120/576 120/576	_
3570	NAA	USN Cuttler	USA	FAX	120/576	9.0450	SYE	Nairobi Meteo	KEN	FAX	120/576	_
3600 3650	RPN 71 JMJ	Kiyev Meteo Tokyo Meteo 1	UKR	FAX	90/576 120/576	9.0502 9.0900	AOK NPG	USN Rota USN San Francisco	E USA	FAX	120/576 120/576	
3774 6100	YMA 20 ROO 70	Ankara Meteo Rostov na Donu	TUR RUS	FAX	90/576 90/576	9.1000	ROO 72 NMF	Rostov na Donu USCG Boston	RUS USA	FAX FAX	90/576 120/576	
6225 6520	JMH GYA	Tokyo Meteo 2 RN London	J G	FAX FAX	120/576	9.1500	RCH 73	Tashkent Meteo 1 Seoul Meteo	UZB	FAX	90/576	_
6570	RVZ 73	Arkhangelsk Meteo	RUS	FAX	60/576	9.3180	NRK	USN Keflavik	ISL	FAX	120/576	-
6900 7450	RBV 70 RIS 70	Tashkent Meteo 1 Tbllisi Meteo	GEO	FAX FAX	90/576 90/576	9.340 9.3600	RCH72 OXT	Tashkent Meteo Copenhagen Meteo	RUS DNK	FAX FAX	120/576	
8205 8550	NRK DDH 3	USN Keflavik Hamburg Meteo	ISL D	FAX	120/576 120/576	9.4300 9.4380	3MA 34 JMJ 3	CNA Tai-pei Tokyo Meteo 1	TAI	FAX	120/576 120/576	
8630 0140	ZRO	Moscow Meteo	RUS	FAX	120/576	9.4586	ZKLF	Auckland Meteo	NZL	FAX	120/576	-
2280	CBV	Pretoria Meteo Valparaiso Radio	CHL	FAX	120/576	9.9510 9.9700	JMH 3	Centro Mt.Marambio Tokyo Meteo 2	ATA J	FAX	120/576 120/576	
2680 2710	CKN CFH	CF Vancouver CF Halifax	CAN	FAX FAX	120/576 120/576	9.9825 10.1070	KVM 70 ATE 60	Honolulu Meteo Delhi Meteo	HWA IND	FAX	120/576 120/576	_
2980 3070	NOJ GYA	USCG Kodiak RN London	ALS G	FAX	120/576 120/576	10.1170	BAF 4 SUU 2	Beijing Meteo Cairo Meteo	CHN EGY	FAX FAX	120/576	
3160 3170	JJC NMG	Tokyo Radio USCG New Orleans	J U5A	FAX	120/576	10.1300	RBW 48 RTP 78	Murmansk Meteo	RUS RUS	FAX	120/576	-
346	NMC	USCG San Francisco	USA	FAX	120/576	10.2423	LOR	Puerto Belgrano	ARG	FAX	90/576	
3650 4810	RPJ 78 SVA 4	Tashkent Meteo 2 Athens Radio	UZB GRC	FAX FAX	90/576 120/576	10.2533 10.2567	NPN NPN	USN Apra Harbour 1 USN Apra Harbour 2	GUM GUM	FAX FAX	120/576 120/576	
5245 5700	SUU 36 DHJ 51	Cairo Meteo Grengel Meteo	EGY	FAX FAX	120/576	10.5360	CFH AOK	CF Halifax USN Rota	CAN E	FAX FAX	120/576 120/576	
5980 6100	DHJ 51 GFA 22	Grengel Meteo Bracknell Meteo	DG	FAX	120/576 120/576	10.555	ZKLF AXI 34	Wellington Meteo Darwin Meteo	N2L AUS	FAX	120/576	
6160	XL1763	Charlottetown Radio	CAN	FAX	120/576	10.8650	NAA NAA	USN Cuttler	USA	FAX	120/576	-
6180 7775	CZW IMB 51	Maritim Air Group Rome Meteo	CAN I	FAX FAX	120/576 120/576	10.9800	AXM 34	Moscow Meteo Melbourne Meteo	RUS AU5	FAX	120/576	
7850 7905	NDT 6VU 23	USN Yokosuka Dakar Meteo	J	FAX	120/576	11.0900	KVM 70 AFS	Honolulu Meteo USAF AWS Elk Horn	HWA USA	FAX	120/576	_
8070 8550	LSB	Centro Mt.Marambio	ATA	FAX	120/576	11.4200	BDF	Shanghai Meteo	CHN	FAX	120/576	-
9670	NDT	USN Pearl Harbour USN Yokosuka	HWA J	FAX	120/576 120/576	11.455.0	HMF 52	Casey Meteo (summer) KCNA Pyongyang	ATA KRE	FAX	120/576 60/352	
9955 1000	ATA 55 AXM 32	Delhi Meteo Melbourne Meteo	IND AUS	FAX	120/576 120/576	11.6179		Moscow Meteo USAF AWS Roosevelt	RUS PTR	FAX FAX	90/576 120/576	_
	BDF	Shanghai Meteo	CHN	FAX	120/576	11.6625	5YE	Centro Met Ed Frei Nairobi Meteo	ATA KEN	FAX	120/576 120/576	
1000 1210 2500	BMB	Moscow Meteo Tai-pei Meteo	RUS TAI	FAX	120/576	12.6620	PWZ	Rio de Janeiro	В	FAX	120/576	
1210												

SPECIAL...DECODE SPECIAL...DECODE SPECIAL...DECODE SPECIAL...DECODE SPECIAL... Short Wave Magazine, September 1998

COMPETITION

DSL

BOOHS

SUBS

PROMO

SPECIAL

- Herij	
4	
[man]	
O	
63	
57	
-	
S	
T.	
\cap	
8	
2	
0	
DECODE SPECI	
6	
- Jerred	
-	
1	
1	
5	
(inc.)	
Pur	
S	
62	
0	
hond	
0	
0	
6-1	
DECODE SPECI	
A	
٠	
السر	
-	
SPECIA	
5	
2	
24	
in	
V +6	
62	
S	
H	
0	
(7)	
FAT.	
find	
1	
janos	
A	
1	
8	
2	
E.	
0.	
SPE(
01	
5	
-	
\square	
0	
õ	
E	
A	
1.1	
<u> </u>	
2	
4	
5	
E	
0	
SP	
~~	
57	
~	
A	
GO	
COD	
ECOD!	
SEC CE CE CE CE CE CE CE CE CE	
DECODI	
SEC CE CE CE CE CE CE CE CE CE	
SEC CE CE CE CE CE CE CE CE CE	
DEC.	
SEC CE CE CE CE CE CE CE CE CE	
ALDEC	
DEC.	

AEGULAA

NEWS

FEATURE (BADADCAST)

PROJECT

12.7767	NDT	USN Yokosuka		FAX	120/576	18.7600	RFGW
12.7899	NMG	USCG New Orleans	USA	FAX	120/576	18.9740	TAD
12.8060 13.5100	NKW CFH	USN Diego Garcia CF Halifax	DGA	FAX	120/576	19.3570	
13.5380	ZRO 3	Pretoria Meteo.	AF5	FAX	120/576	-	
13.5501 13,5800	ZKLF HMY 33	Auckland Meteo KCNA Pyongyang	NZL KRE	FAX	120/576 60/352	FEC-RO	U
13.5970	JMH 4	Tokyo Meteo 2	J	FAX	120/576	Freq 6.8200	Callsign
13.5974 13.6713	IMB 56 6VU 73	Rome Meteo Dakar Meteo	SEN	FAX	120/576	7.8200	V5G
13.7660	3MA 26	CNA Tai-pei	TAI	FAX	120/576	8.0280	V5G
13.8550	DDK 6	Copenhagen Meteo Hamburg Meteo	DNK	FAX	120/576 120/576	10.4930	V5G V5G
13.9000	BMB	Tai-pei Meteo	TAI	FAX	120/576	15.8331	
13.9005	RPN 75 AXM 35	Kiyev Meteo Melbourne Meteo	UKR	FAX	90/576	16.0550 16.0571	V5G V5G
13.9470	ROM 5	Tashkent Meteo 1	UZB	FAX	120/576 90/576	16.3220	VSG
14.3670 14.4360	BAF 8	Beijing Meteo	CHN	FAX	120/576	16.3250 16.3270	V5G
14.5450	GFE 23 BAF ?	Bracknell Meteo Beijing Meteo	G	FAX	120/576 120/576	16.3320	V5G V5G
14.6260	CZW	Maritim Air Group	CAN	FAX	120/576	16.3420	V5G
14.6850 14.6925	3MA 25 JMJ 4	CNA Tai-pei Tokyo Meteo 1	TAI	FAX FAX	120/576	18.5520 18.7605	V5G V5G
14.8410	ATV 65	Delhi Meteo	IND	FAX	120/576	18.7620	VSG
14.9825	RBV 76	Tashkent Meteo 2 Tbilisi Meteo	UZB GEO	FAX	90/576 90/576	18.7621 19.8530	V5G V5G
15.4700	-	Centro Met Ed Frei	ATA	FAX	120/576	19.8531	VSG
15.6150 15.7810	AXI 35	Darwin Meteo	AU5	FAX	120/576	-	
15.8780	3MA 24	USAF AWS Roosefelt CNA Tai-pei	PTR	FAX	120/576 120/576	DACT	
15.9590 16.025	NAA	USN Cuttler	USA	FAX	120/576	PACT	Callsign
16.025	BAF9 NPN	Beijing Meteo USN Apra Harbour 1	GUM	FAX	120/576	- Freq 20.7544	HBC88
16.0325	BAF 7	Beijing Meteo	CHN	FAX	120/576		
16.0350 16.1350	9VF 252 KVM 70	KYODO Singapore Honoiulu Meteo	5NG HWA	FAX	50/576 120/576	PICC	
16.1870	5YE	Nairobi Meteo	KEN	FAX	120/576	Freq	Callsign
16.3350	FZS 63 ZKLF	Saint Denis Meteo Auckland Meteo	REU	FAX	120/576	6.8050	GYU
16.9040	ZREF	Victoria Harbour	NZL HKG	FAX	120/576	6.8059	GYU
16.9075	JFA	Chuo Fisheries	J	FAX	120/576	10.2615	MKK A10
16.971 17.0696	JIC	Tokyo Meteo Tokyo Meteo	J	FAX	120/576	13.9970	MT5
17.1420	PWZ	Rio de Janeiro	В	FAX	120/576	14.4065	MKD MKD
17.1444 17.1512	CBV NMC	Valparaiso Radio USCG San Francisco	CHL USA	FAX	120/576	15.8555	MTS
17.4300	9VF 209	KYODO Singapore	SNG	FAX	120/576	15.8559 16.2055	MTS MKK
17.4455 17.5100	5YE OXT	Nairobi Meteo	KEN	FAX	120/576	16.2690	MKK
17.5200	HSW 61	Copenhagen Meteo Bangkok Meteo	THA	FAX	120/576	16.3328	MKD
18.0020	VNA	VNA Vietnam	VT	FAX	60/375	16.3333	MKD
18.0600 18.220	AXI 36 JMH5	Darwin Meteo Tokyo Meteo	AUS	FAX	120/576 120/576	17.5205	MKK
18.2200	JMH 5	Tokyo Meteo 2	Ĵ	FAX	120/576	18.0570	MKK
18.237 18.2370	BAF33 BAF 33	Beijing Meteo Beijing Meteo	CHN	FAX	120/576	18.0579	MKK
18.2380	ZRO 4	Pretoria Meteo	AFS	FAX	120/576	18.0583 18.0587	MKK
18.2610	GFE 24	Bracknell Meteo	G	FAX	120/576	20.6005	MTS
18.4412	JMJ 5 JMJ5	Tokyo Meteo 1 Tokyo Meteo	1	FAX	120/576 120/576	20.9770	MKD
18.5600	BM8	Tai-pei Meteo	TAI	FAX	120/576	20.9775	MKD
18.9400	BDF AF5	Shanghai Meteo USAF AWS Elk Horn	CHN USA	FAX	120/576	23.8505	MKK
19.3630		USAF AWS Roosevelt	PTR	FAX	120/576 120/576		
19.6800 19.7520	3MA 23	CNA Tai-pei	TAI	FAX	120/576	DTTV	
19.8617	6VU 79 NPN	Dakar Meteo USN Apra Harbour 1	SEN GUM	FAX	120/576		Callsign
20.0150	NAA	USN Cuttler	USA	FAX	120/576	0.1113	50A211
20.3020 20.469	NKW AXM	USN Diego Garcia Melbourne Meteo	DGA AUS	FAX FAX	120/576 120/576	4.271 4.583	FUJ DDK2
20.4690	AXM 37	Melbourne Meteo	AU5	FAX	120/576	6.347	HWN
21.7850 22.3265	NPM NDT	USN Pearl Harbour USN Yokosuka	HWA	FAX	120/576	8.4781	FUF
22.5270	NMC	USCG San Francisco	USA	FAX	120/576	8.535 8.6463	UFZ FUJ
22.542	JJC	Tokyo Meteo	J	FAX	120/576	16.9577	FUJ
22.5420	JJC 3MA 36	Tokyo Radio CNA Tai-pei	J TAI	FAX	120/576	18.4961 18.8016	CNM80 JKT
22.8690	SYE	Nairobi Meteo	KEN	FAX	120/576	22.4614	FUJ
23.0075 23.0117	NPN	USN Apra Harbour USN Apra Harbour 2	GUM GUM	FAX	120/576 120/576		
23.3315	KVM 70	Honolulu Meteo	HWA	FAX	120/576	SITOR-B	
23.5229	JMH 6	Tokyo Meteo 2	1	FAX	120/576	Freq	Callsign
						8.4225 14.9125	KPH 500291
FEC							500051
Freq	Callsign	Station	ITU	Mode	Settings	SITOR-A	
8.431	KEJ	Hoolehua Radio	HWI	FEC	100/170	Freq	Callsign
						14.4617 16.831	ASP32 VRX
FEC-A						10,031	VIA
Freq	Callsign	Station	ITU	Mode	Settings	TWINPL	FX
5.8120 9.3800	RFGW	Unidentified MFA Paris	-	FEC-A FEC-A	144/400 192/400	Freq	Callsign
10.8020	DFZG	MFA Belgrade		FEC-A	144/400	7.4679	OZU25
10.8220		MFA Belgrade		FEC-A	144/400	8.0805 9.3279	
11.0581 11.0850	RFGW	Unidentified MFA Paris		FEC-A FEC-A	192/850 192/400	11.3279	_
11.1735	RFGW	MFA Paris		FEC-A	192/400	11.4199 11.4379	
11.4830 13.5515	RFGW	MFA Paris MFA Paris		FEC-A	192/400	12.1125	EAE220
13.9530	P6Z	MFA Paris		FEC-A FEC-A	192/400	13.3879	
14.4860	RFGW	MFA Paris		FEC-A	192/400	13.4579 15.9465	OZU25
14.5530 14.5580	U3H Z4D	French Embassy Moscow Embassy Nouakchott	_	FEC-A FEC-A	192/850 192/850	16.2099	-
14.5750	RFGW	MFA Paris		FEC-A	192/400	16.2099 18.5139	OZU25 OZU25
14.9750 15.7170	RFGW TAD	MFA Paris MFA Ankara		FEC-A FEC-A	192/400 144/850	18.5975	02023
15.8980	RFGW	MFA Paris		FEC-A	192/400	19.0317	_
16.2040 16.2450	TAD D7A	MFA Ankara		FEC-A	144/850	19.2309	OZU25
16.2450	RFGW	Addis Ababa MFA Paris		FEC-A FEC-A	192/400	22.8185	
16.2630 18.3085	T6S	French Embassy Tripoli		FEC-A	192/400		
18 31185	RFGW	MFA Paris		FEC-A	192/400		
10.3003							

18.7600	RFGW	MFA Paris		FEC-A	192/400
19.3570	IND	MFA Ankara Nigerian Embassy Stockholr	n	FEC-A FEC-A	144/850 96/750
EC-RC	U				
Freq 6.8200	Callsign	Station	ITU	Mode	Settings
7.8200	VSG	MFA Bucharest Unidentified		FEC-ROU FEC-ROU	164.5/400 218.3/400
8.0280	V5G	MFA Bucharest		FEC-ROU	164.5/400
10.4930	V5G	MFA Bucharest		FEC-ROU	164.5/420
14.6810 15.8331	VSG	MFA Bucharest MFA Bucharest	_	FEC-ROU	164.5/400
16.0550	V5G	MFA Bucharest		FEC-ROU FEC-ROU	164.5/400 218.3/440
16.0571	V5G	MFA Bucharest		FEC-ROU	218.3/430
16.3220	VSG	MFA Bucharest	_	FEC-ROU	164.5/400
16.3250	V5G V5G	MFA Bucharest MFA Bucharest		FEC-ROU	164.5/400
16.3320	V5G	MFA Bucharest	_	FEC-ROU FEC-ROU	164.5/400
16.3420	V5G	MFA Bucharest		FEC-ROU	164.5/400
18.5520	V5G	MFA Bucharest		FEC-ROU	164.5/400
18.7605 18.7620	V5G V5G	MFA Bucharest		FEC-ROU	164.5/400
18.7621	VSG	MFA Bucharest MFA Bucharest		FEC-ROU FEC-ROU	164.5/400
19.8530	V5G	MFA Bucharest	_	FEC-ROU	164.5/440
19.8531	V5G	MFA Bucharest		FEC-ROU	164.5/425
DACT					
	Callsign	Station	ITU	Made	F
20.7544	HBC88	IFRC Geneva	110	PACT	Settings 100/200
PICC	Callein	Chasing			
6.8050	Callsign GYU	Station RN Gibraltar	ITU	PICC	Settings VFT
6.8059	GYU	RN Gibraltar		PICC	VEI
10.2615	MKK	RAF Londond		PICC	
10.3380	A10	Unidentified	_	PICC	VFT
13.9970 14.4065	MT5 MKD	RAF Port Stanley RAF Akrotiri	_	PICC	VFT
14.407.0	MKD	RAF Akrotiri		PICC	411
15.8555	MTS	RAF Port Stanley		PICC	_
15.8559	MTS	RAF Port Stanley		PICC	
16.2055	MKK	RAF London		PICC	
16.3328	MKD	RAF London RAF Akrotiri		PICC	VFT
16.3333	MKD	RAF Akrotiri		PICC	***
16.3337	MKD	RAF Akrotiri	_	PICC	
17.5205	MKK	RAF London		PICC	1.000
18.0570	MKK	RAF London RAF London	-	PICC	VFT
18.0579	MKK	RAF London	100	PICC	VFT
18.0583	MKK	RAF London	-	PICC	
18.0587	MKK	RAF London		PICC	
20.6005 20.9770	MTS	Port Stanley		PICC	
20.9770	MKD MKD	RAF Akrotiri RAF Akrotiri	_	PICC	VFT
20.9779	MKD	RAF Akrotiri		PICC PICC	
23.8505	MKK	RAF London		PICC	_
Freq	Callsign	Station	1711	Mar da	F
0.1113	50A211	Warsaw Meteo	POL	Mode	Settings 50
4.271	FUJ	FF Papeete	OCE	RTTY	75/850
4.583	DDK2	Hamburg Meteo	D	RTTY	425/50
6.347	HWN	Ny Paris	F	RTTY	850/150
8.4781 8.535	FUF	Fny Fort de France	MRT	RTTY	75/850
8.6463	FUJ	Vladivostok Radio FNy Noumea	RUS NCL	RTTY RTTY	50/170 75/850
16.9577	FUJ	FNy Noumea	NCL	RTTY	75/850
18.4961	CNM80	MAP Rabat	MRC	RTTY	425/50
18.8016 22.4614	JKT	MFA Jakarta	INS	RTTY	50/170
62.90 14	FUJ	FNy Noumea	NCL	RTTY	75/850
ITOR-E					
Freq 8.4225	Callsign KPH	Station San Francisco Radio	U5A	Mode SITOR-B	Settings
14.9125	500291	PAP Warschau	POL	SITOR-B	100/170
ITOR-A					
Freq	Callsign	Station	ITU	Mode	Settings
14.4617 16.831	ASP32 VRX	MFA Islamabad Hongkong Radio	PAK	SITOR-A SITOR-A	
		. Terrigitoring realio	CON	JILONA	
WINPL		Station	1999		e
Freq 7,4679	Callsign OZU25	Station MFA Copenhagen	ITU	Mode	Settings
8.0805	04043	MFA Copenhagen MFA Madrid	-	TWINPLEX	100
9.3279		MFA Copenhagen		TWINPLEX	100
11.3279		MFA Copenhagen		TWINPLEX	100
11.4199		MFA Copenhagen		TWINPLEX	100
12.1125	EAE220	MFA Copenhagen MFA Madrid	_	TWINPLEX	100
13.3879	LALCEV	MFA Madrid MFA Oslo	_	TWINPLEX	100
13.4579	OZU25	MFA Copenhagen	_	TWINPLEX	100
15.9465		MFA Madrid		TWINPLEX	100
16.2099	0.0017-	MFA Oslo	-	TWINPLEX	100
16.2099	OZU25 OZU25	MFA Copenhagen		TWINPLEX	100
18 5120	02023	MFA Copenhagen MFA Madrid	_	TWINPLEX	100
18.5139				TWINPLEX	100/170
18.5139 18.5975 19.0317		EMB Harare			
18.5975 19.0317 19.2309	-	Unidentified		TWINPLEX	100
18.5975 19.0317	OZU25			TWINPLEX TWINPLEX TWINPLEX	100 100 100

DECODE SPECIAL...DECODE SPECIAL...DECODE SPECIAL...DECODE SPECIAL...DECODE SPECIAL...DECODE SPECIAI

DECODE SPECIAL...DECODE SPECIAL...DECODE SPECIAL...DECODE SPECIAL... Short Wave Magazine, September 1998



Short Wave Magazine, September 1998

HAYDON COMMUNICATIONS



(NEXT DAY DELIVERY £10 TO MOST AREAS)

W. Midlands showroom

Unit 1, Canal View Ind. Est., Brierley Hill, W. Mids. Showroom now quadrupled in size. Open Mon-Fri 9.30-5pm. Sat 9.30-2pm

ALL ENQUIRIES BY PHONE TO 0181-951-5782



SCANNING ACCESSORIES SCANNING ACCESSORIES

O-TEK HF INDUCTIVE

Allows the connection of any HF antenna to any scanner that has a BNC connector. Simply connect the long wire antenna to the push terminal on the top of the interface and attach to your scanner in



I mounted this on my AR-2000 and was well pleased with the results on HF. Verdict? A clear winner and well worth the reasonable

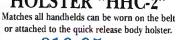
SCANMASTER SP-55 Boost reception of your scanner with this preamp. 25-1500MHz, variable gain, band pass

Superb quality short wave ATU. Ideal for scanners. Out performs any other tuner of its size. 100kHz-30MHz. BNC input/output. Connect to a long wire and you'll notice the

ONLY £49.95 P&P £3.50

Results were able to be looked at in terms of a cheap, law cost ATU and I can report that it is certainly good! At under £50, it must be the cheapest on the market and would suit an enthusiast looking at putting







Air vent holder£9.99 P&P £2

with all handhelds. Fitted coaxial fly





THE O-TEK **INTRUDER MODEL OT-2000**

Superb quality wideband receiving antenna. Covers 100kHz-2GHz (all mode). * Size only 290 wide x 430 high x 45mm deep. * Can be mounted like a picture frame on a wall * Can be

loft mounted * Mounted externally like an alarm box * 2 x SO239 sockets.

For HF:- this unit utilises 6 independent HF "inductively" shortened verticals and has a separate wire connection for using the internal MLB (Magnetic Balun).

For VHF/UHF:- that's a semi-secret, although a clever mixture of fan dipole arrays and inductively fed elements help maximise its performance:- It's the most compact all round aerial that works very well! Ideal indoor or out.

£99.95 + £6 P&P.

Comments from John Griffiths In rounding up, the intruder performed better than I expected and with In rounding up, the intruder performed oener inda 1 expected and when little first in mounting and connecting up. It appears rugged enough to live out of doors and will also fit nicely on the wall - perhaps an outside wall being the ideal though 1 have to admit having no problems with my inside one. I found it a pleasing addition to my set-up - with cable correctly mounted and run - it should look professional and very much have fithe bit in the check. Lyond suggest that this is the enterna a part of the kit in the shack. I would suggest that this is the antenna many of us have long been looking for and therefore have no hesitation at all in saying it is definitly the business.



		-
GPS-12XL	(Includes Europe C.P.D.)	£209.95
GPS-II	New version	
Cigar power	lead	£20.00
Optional act	tive magmount antenna	£39.95

Short Wave Magazine, September 1998

OUR PRICE £16.99 P&P f1

The secret of our success lies in our massive buying power which has given us the best possible deals from the manufacturers. These we then pass on to you, the customer. Even though we have two shops we have always kept our overheads to the minimum enabling us to give our customers the lowest UK price. We pride ourselves on our first class advice, sales and service. If you are one of the hundreds of existing customers that already deal with us then you'll already know this. If you are not, then why not give us a call and find out for yourself.

RECOMMENDATION AND PRICE ARE TWO GOOD REASONS WHY YOU SHOULD BUY FROM US!

FREQUENCY COUNTERS

New: OPTO

OPTO ELECTRONICS

MF ACCESSORIES

O-TEK HF-30

An amazing new design concept in compact HF antennas. Thanks to its six-stage multi resonant coil system stacked vertically utilising a magnetic balun at the base you can obtain better results than ever experienced from a compact-vertical HF antenna. (S0-239 fitting:- 4' high - clamps to any mast up to 2" dia). 0-30MHz.

> ONLY £79.95 (DEL £8.50) SUPERB HF SHORTWAVE ANTENNA Send SAE for review

NEW SP-1 SPYWIRE

Ideal for any receiver. Receives all short wave bands. All mode, no ATU required. Built in balun. SO239 connection.





Covers 0.3-30MHz with adjustable sensitivity. Simply connect to a receiver and away you go. £69.95 P&P £4 New low price £69.95

(includes pre-selector)

NEW O-TEK BALUN

Short wave magnetic long wire adaptor for any short wave receiver. Simply screw onto receiver & connect the wire via supplied screw terminal. (It's brilliant).



Deluxe SW ATU 0-30MHz. SO239 fittings. ONLY £85.00 P&P £4 (Probably the best ATU around)

HOWES CT-U9 SW ATU with built-in balun. SO239 fittings. ONLY £69.95 P&P £4 £49.95 P&P £4 CT-U8 SW ATU

AN-71 PORTABLE ANTENNA 1.8-30MHz unwinds to 28ft. Supplied with clip adaptor. Winds back in seconds. Great for portable use,

indoors etc. Connects to any receiver. OUR PRICE £9.95 P&P £1

MINI SCOUT 10MHz-1.4GHz with bargraph & "Reaction
Tune". £199.00 (Incls nicad & charger). Opto Scout MkII (as above + 400mems)£349.00
OperationFirst PropertiesFirst Properties<
AOR & Icom receivers). £299.00 REACTION TUNE COMBOS
Mini Scout + AR8200 Complete with lead ALL FOR £549.00 Mini Scout + AR8000 (all leads/mods included)£449.00
Scout MkII + AR8200 Full Scout with reaction lead £679.00 Scout MkII + AR8000 (lead modification included)£599.00
LOW PRICED COUNTER. HUNTER (10MHz-3GHz) includes nicads/charger and antenna. £59.95

NEW PRODUCTS O-TEK "WSK-100"

Weather station picture & fax reception kit includes: a) A 2 element crossed dipole for receiving weather satellite pictures live from orbit

b) A long wire HF antenna for receiving weather fax pictures c) Free software for your PC. No interface needed (uses

your PC's sound card) d) Requires scanner or receiver





OTEK SKY SPY A new high performance (extremely directional) Log

Periodic for the real scanner enthusiast. 100-1650MHz (11-15dB gain). 15 elements and superb construction (fits 2" boom) N-type fitting.



DELUXE G5RV



ŀ

Multi-stranded plastic coated heavy duty antenna wire. All parts reusable. Stainless steel and galvanised fittings. Full size - 102ft. ONLY £39.95

Half size 51ft. ONLY £34.95 Carriage £6.00. **STANDARD G5RV**

Full size	102ft	£24.00	P&P	£6
Half size	51ft	£21.00	P&P	£6

COPPER ANTENNA	
Enamelled (50 mtrs)	£11.00 P&P £5
Hard drawn (50 mtrs)	£12.00 P&P £5
Multi-Stranded (Grey PVC) (50 mtrs)	£8.95 P&P £5
Extra H/duty (Clear coated) (50 mtrs)	£22.00 P&P £5
Flexweave (H/duty) (50 mtrs)	
Flexweave H/duty (20 mtrs)	£13.00 P&P £5
Flexweave (PVC coated 20 mtrs)	£16.00 P&P £5

BITS & PIECES

Nylon dog bone insulators.....£1.00 ea P&P £1 30m pack nylon guy rope£10.00 P&P £2 CECTIONAL MASTS

SE	uno	NAL MASIS Carriage £	8.50
4 x 5 foo	ot alumin	ium sections each swaged at one	end.
1%" dia	£19.95		

1/4		the second s
1½"	dia £29.95	
1%"	dia £36.95	
2" d		
WAI	L BRACKETS + M	IAST BASE PLATES
2"		£12.00 P&P £5
6"	Stand off	£6.95 P&P £5
9"	Stand off	£8.95 P&P £5
12"	T&K Brackets	£12.00 P&P £8
18"	T&K Brackets	£18.00 P&P £8
24"	T&K Brackets	£20.00 P&P £8

DECODE SPECIAL...DECODE SPECIAL...DECODE SPECIAL...DECODE SPECIAL...DECODE

MIKE RICHARDS GAWNC, PO BOX 1863, RINGWOOD, HANTS BH24 3XD E-MAIL: decode@pwpublishing.ltd.uk E Web: http://www.btinternet.com/~mikespage

Decode

oerg Klingenfuss has just sent me the brand new sixteenth edition of his Radio Data Code Manual, this excellent reference manual for data enthusiasts includes some major changes that have taken the page count from the present 600 up to a whopping 784 pages for the new edition, so I was keen to see what caused the changes.

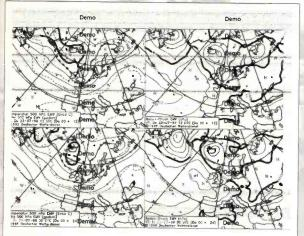
For those of you who never encountered this book, let's start with a look at what it covers and why it's so useful. The book actually started life as two separate publications the first was called the Air and Meteo Code Manual and was a comprehensive reference on the various message coding systems used in aeronautical and meteorological transmissions. This coding systems fall into the family known as off-line coding because the coding is carried-out before the message gets to the radio system.

The second book was the Radioteletype Code Manual. This was a comprehensive reference containing technical details of the various transmission systems that can be heard around the bands. Here the coding is on-line which means that the coding system is an integral part of the radio link.

Anyway, enough of the technicalities. As both of these books dealt with codes and transmission systems, it made sense to bring them together in one reference publication - hence the Radio Data Code Manual. Let's take a look at why you might want a publication such as this.

To understand this you need to appreciate what it is that attracts listeners to the more complex transmission mode. After all, there are very few messages that can be resolved.

In my experience, the common factor is the thrill of the hunt! A bit grand perhaps but what I really mean is that most enthusiasts enjoy the detective process of identifying a station and its transmission type rather than deciphering the message itself. This is a good job really because the traffic on most of the more sophisticated modes is encrypted anyway!



Hamburg FAX chart using JVcomm32.

In order to make a reasonable shot at identifying a new station you need access to some form of reference data so that you can compare the characteristics of the new station with

other known signal types. This is where the Radio Data Code Manual really comes into its own as

it's packed with technical data on a very wide range of data modes.

Rather than just comprising the pure technical data, the Manual includes a good introduction to the technicalities with some very clear explanations on the characteristics of different groups of signals. These explanations include short wave propagation,

error rates and protection systems.

There is also a very handy baud rate look-up system. This is a simple cross reference where you look-up the baud rate of the signal you're tracing and you can then see the range of modes that commonly use that baud rate. Whilst in some cases there may be six modes that use that speed some are very specific, a good example being 125 baud synchronous. If you come across one of these it will almost certainly be a DUP-ARQ signal.

This introductory section concludes with a useful review of some of the current decoding systems with lots of screen shots of an assortment of data modes received using Wavecom's impressive W41PC decoder card.

Moving on to the mode descriptions, each topic starts with an excellent introduction that provides an over view of the mode's characteristics. This is then followed by a detailed description of how the mode operates including all the vital timing detail. This is exactly what you need to help identify new signals.

To make this potentially very heavy material as user friendly as possible the technical descriptions are supplemented by timing charts and screen shots. In addition to the detailed mode descriptions, the Manual includes a comprehensive analysis of the various alphabets that are used in teleprinter and Morse systems. These alphabets are really just look-up tables that convert a conventional text character into one of the codes that are accepted by the mode in question.

The simplest example I can think of is in Morse code. Whereas 'dot-dash' is normally used for the letter A, if you were communicating in Cyrillic, Greek, Hebrew or Japanese the translation would have to be different. It is because of this that you will occasionally need this reference data.

This same problem exists in teleprinter or computer based communication links. One of the better solutions comes in the form of the Unicode system. This has been developed to meet the huge demand for international information exchange.

The system is very comprehensive and includes support for the full range of Asian languages. Moving back to the early sections of the manual you will find very comprehensive details of most of the off-line coding systems that are used extensively for meteorological and Aircraft communications.

The Met section is particularly comprehensive with details of the World Meteorological Organisation and it's comprehensive communications network. This is followed by detailed breakdowns of the various codes and message systems.

The Aeronautical section follows similar lines with lots of useful information. Overall, the Radio Data Code Manual is an excellent reference source of hardto-find technical data on the data modes - every serious listener should have a copy. Copies are available from the SWM Book Store price £30.00.

New JVFAX!

Yes, at long last Eberhard has developed a Windows version of his famous JVFAX FAX decoding program. The new program is still in development phase and the example tested here was at version 0.95.

The name has changed to JVcomm32 to better describe it's role as a true 32 bit application designed to run in Windows '95 or later. Let's start with a quick look at what you need to run the program.

First of all you need a PC with at least a 486DX66 processor and 16Mb of RAM. You will also need a high or true colour graphics system with at least 800 x 600 video resolution. The operating system needs to be

PECIAL...DECODE SPECIAL...DECODE SPECIAL...DECODE SPECIAL...DECODE SPECIAL....

SPECIAL

Windows '95 or Windows NT 4.0.

The connection to the receiver has changed from the DOS version of *JVFAX* as the new program supports reception via a standard 16 bit sound card. This latter option gives the program great flexibility and certainly helps to reduce the cost of trying out FAX and SSTV reception.

REGULAR NEWS FERTURE BADADCAST PADJECT

On the receiver front, the requirement is again pretty straightforward but you will need tuning steps of 20Hz or less to receive the best images. This is because there is no automatic tuning option in *JVcomm32* as there was in the old *JVFAX*.

The reason for excluding this feature rests with *Jvcomm32*'s prime role as a transceive program. Whilst automatic tuning compensation can be a real boon for the listener, it causes havoc when transmitting as it's very easy for two stations to drift well out of tune and take up far more of the spectrum than necessary.

JVcomm32 can also handle signals from the low orbiting satellites and the METEOSAT range, but you will obviously need the appropriate 137MHz or 1.7GHz receiver. As well as providing sound card support, *JVcomm32* can also deal with a number of the specialist interfaces that are available.

Those currently supported are EasyDSP, DF6JB, PTC-II DSP (multimode PACTOR controller). There are other manufacturers developing interfaces and if you're into electronics Eberhard describes the interface functionality very well, so you could even put together your own design.

When receiving a conventional h.f. FAX signal the interface is required to convert the incoming tone into a simple eight bit number. The scale is a linear one running from 0 for 1100Hz through to 255 for 2700Hz. The data bytes from the conversion are sent to the computer via the standard serial port.

Getting back to the review version of *JVcomm32*, it was supplied as a .ZIP file which needs to be unpacked to a temporary directory before installation. Once unpacked the program used the standard Windows installation protocol to decompress the program components and create the necessary directories and sub-directories.

The full set of program files occupied a relatively modest 4Mb of hard disk space. For most, I'm sure the connection to the receiver will be via the sound card which simply requires a screened cable with a 3.5mm jack at each end. You need to make sure you don't overload your sound card and the easiest way to do this is to connect the tape or aux output of your receiver to the Line input on your sound card.

If you only have a microphone input on your PC then you can use this, but you need to check for overload. The easiest way to do this is to connect your receiver without running *JVcomm32* you should find you can hear the receiver through the PC's speaker system.

Next, open up the Windows '95 volume control panel (usually available from the tool bar). Now adjust the mic volume to give as a clear and clean a signal as possible from the speaker. You can now close the volume panel and run JVcomm32.

Once the program is running you need to select the Configuration option from the File menu to set-up a few parameters. The most important task is to select the interface Tab and choose the type of interface you're intending to use. If it's to be the PC sound card then click on the pull down menu and select sound card. That's really all you have to do if your going to use the program for FAX reception.

If you are a licensed radio amateur then you will also need to go to the SSTV/FAX Tab and enter your personal details. Receiving your first picture is now pretty simple, just tune to a strong FAX station and select the FAX mode from the menu. You can then either wait for the automatic picture reception software to recognise the start of a new FAX image or doubleclick the right arrow button to start straight away. If you choose this latter option you will usually find that the edge of the received image appears somewhere other than the edge of the screen. Don't worry about this, unless you're very lucky this will happen every time you start manual reception.

COMPETITION OSL

REVIEW

600HS

5085

PROMO

To correct the problem in *JVcomm32* all you have to do is move the cursor (which will have taken-on a different shape) to the normally black line that represents the edge of the image and click. The image will then reform itself with the left-hand edge of the image aligned with the edge of your screen. This proved to be a very quick and easy way to overcome this otherwise very irritating problem.

If you're unlucky you may find that the received picture is skewed across the screen. If you're particularly unlucky, as I was, you might find the image is so skewed you can hardy recognise a picture at all. Don't panic! This is simply a timing error where your PC's internal oscillator clock is outof-line with what JVcomm32 expects to see.

The easiest way to overcome the problem is to tune to one of the many frequency standard signals that can be found on the h.f. bands. My favourite is to use the l.f. transmission from Rugby which can be found on 60kHz. This provides a very accurate 1 second pulse that's ideal for setting-up FAX timing.

You need to start manual FAX reception with a drum speed of 60 rpm and adjust the receiver's tuning so that you can see a clear black bar running (probably diagonally) across the screen. If your timing is correct the bar should be parallel with the edge of the screen. Don't rush this operation as you may have to wait a while for the bar to start to show.

Once you have clear sight of the bar you need to hit *Jvcomm32*'s slant correction button which is to be found at the top left- hand corner on the program's tool bar. You will then be presented with some instructions and you can start the slant correction process.

All you have to do is place the cursor in-line with the edge of the image at the top of the screen then move to the same point at the bottom of the screen. Once this is done you just press OK and the alignment should improve significantly.

You will again need to be patient making fine adjustments so that the black bar stays parallel with the edge of the screen for at least five minutes. Once the system has been set-up, FAX reception really is very well automated. Not only does *JVcomm32* recognise all the standard start and stop tones, but it automatically stores received pictures into separate FAX and SSTV directories that are sub-divided into modes.

By way of example, if you received an HF-FAX image as I did on July 21 at 8.36 in the evening the image would be stored as follows: JVCOMM32/FAX-lastreceived/HF-Fax/980721 2036. As you can probably see, the naming structure works on the date and time the image was received so providing plenty of data to catalogue and manage your images at a later date.

This is a big improvement on the *JVFAX* system of just giving the images a serial number. One other very useful feature of *JVcomm32* is the ability to add external programs to the Mode menu.

Probably the first thing you will want to add is a graphics program to enable you to view the received images. To do this all you do is select External programs from the Configuration menu and type-in the name and location of the program you want to run.

A favourite image viewing and manipulating program of mine is *Lview Pro*. I like it mainly because it contains all the basic image processing features you're likely to need, but runs very much quicker than many of the heavy-weight graphics packages that are on offer these days.

Readers Special Offers

If you'd like a copy of Hamcomm/JVFAX, etc. I've arranged a very special offer with the Public Domain and Shareware Library (PDSL). They have put together a library set of all five disks for just £12.00, all inclusive. Using PDSL also makes ordering simpler as they accept all the usual credit cards so you can order by 'phone - you don't even have to write a letter. Please direct all orders and enquiries about this disk set to PDSL Winscombe House, **Beacon Road**, Crowborough, Sussex TN6 1UL Tel: (01892) 663298 and request library volume: H008739abcde. IBM PC Software (1.44Mb disks): Disk A - JVFAX 7.1, HAMCOMM 3.1 and WXFAX 3.2. Disk B - DSP Starter plus Texas device selection software. Disk C - NuMorse 1.3. Disk D - UltraPak 4.0. Disk E - Mscan 1.3 and 2.0. Don't forget to keep an eye on my Web page for all the latest hot software!

DECODE SPECIAL...DECODE SPECIAL...DECODE SPECIAL...DECODE SPECIAL...DECODE

Bits, Bauds & Bandwidth Phil Cadman **G4JCP** clarifies some complicated areas of data communications by illustrating the differences

between 'bit rate' and 'baud' with the toss of

was prompted to write this feature by the apparent confusion between the terms 'bits per second' and 'baud rate'. However, rather than simply defining the two terms, I thought a more in-depth look at data transmission may be useful.

The Bit

Let's clear one thing up straight away, the bit, short for binary digit, is actually a measure of information. For example, a message telling of the outcome of a flipping of a coin has an information content of one bit.


This is for two reasons: either the message will always be just one of two possibilities - either heads or tails; or there is an equal probability of a heads or tails result. (Unless, of course, you have a dodgy coin).

That last remark is not as flippant as it sounds. In order for the message's information content to equal exactly one bit, a heads result must be equally as probable as a tails result. Put another way, if a message tells of one of two, equally probable, events the information content of that message is equal to one bit.

A formula exists for determining the information content of a message which tells of events that have more than two possible outcomes and when the probabilities of each outcome are not the same. The example above is simply a special case of the general situation.

Binary digits are usually denoted by the numbers '1' and '0'. '1' is usually regarded as 'true' and '0' as 'false'. To communicate the result of one throw of a coin we can ask the question "was it heads?". If the answer is 'yes', then that answer can be represented by the symbol '1', meaning true. An answer of 'no' can be represented by a '0', meaning false. This also demonstrates one other vitally important thing about encoding: both sender and recipient have to agree on the meaning of each symbol beforehand.

Imagine the coin is flipped ten times per second. In order to communicate the results, a channel that can pass information (data) at a rate of ten bits per second is required.



Baud Rate

Before defining baud rate, let's look at the characteristics of a real channel. By channel, I mean a telephone line, a radio link, a fibre optic link, even two empty baked bean cans connected by a piece of string. Any channel over which information can flow.

In order for the symbols '1' and '0' (representing heads or tails) to be passed over a real channel they also have to be represented by a physical quantity. That quantity may be voltage, current, tones of different frequencies, for instance. I'll choose a voltage of +12V to represent a '1' and a voltage of 0V to represent a '0'.

To communicate ten throws per second these symbols have to be sent at a rate of ten per second, as shown in Fig. 1. If, by chance, alternate throws give an alternating heads-tails-heads-tails pattern, then the voltage will change ten times per second. In fact, it will look just like a squarewave, as the last few throws in Fig. 1 demonstrate.

Now is the time to tell you that baud rate is simply the number of symbols communicated per second. In this example, ten symbols are sent every second. That makes the symbol rate equal to ten baud. We don't say ten bauds per second because the term baud already includes the 'per second' qualification.

Because each symbol represents one bit (a binary signal) the data rate is also equal to ten bits per second. This point is most important - it is only over a binary channel that the baud rate is numerically equal to the bit rate.

Bandwidth & Baud Rate

Take a rather idealised telephone channel as an example. It possesses two very important parameters: its bandwidth (b.w.) and its signal to noise ratio (s.n.r.).

This telephone channel will easily pass symbols at a rate of 10 baud and the far-end voltage waveform will look very sharp, as in Fig. 1. Telephone-types please note, I'm assuming, for arguments sake, that the frequency response of this telephone connection extends down to d.c.

If the symbol rate is increased sufficiently then the time taken for the voltage to change from one level to another will become significant compared with the symbol time. The reason the voltage cannot change instantaneously is

because the channel has a finite bandwidth

Things could get mathematical now but instead, imagine sending the symbols at 6000 baud. At the transmitter, the signal will look all nice and sharp, as in Fig. 2a. All that's changed from Fig. 1 is the symbol time - from 1/10th of a second down to 1/6000th of a second.

In the worse case, 6000 baud can give rise to 6000 changes in voltage per second. That's equivalent to a frequency of half that, 3000 cycles per second or 3000Hz.

Assuming the telephone channel has a bandwidth of 3000Hz, the signal will look rather like that shown in Fig. 2b

46

PECIAL...DECODE SPECIAL...DECODE SPECIAL...DECODE SPECIAL...DECODE SPECIAL...

once it has passed over the channel. It now resembles a 3000Hz sine-wave. That's understandable because the telephone channel is going to behave like a 3000Hz low-pass filter.

If you are familiar with Fourier analysis then you'll know that a 3000Hz square-wave consists of a 3000Hz sine-wave plus a series of odd-order harmonics. If passed through a 3000Hz low-pass filter all the harmonics will be filtered off leaving just the fundamental sine-wave.

If the symbol rate is increased beyond 6000 baud then the channel will begin to attenuate the fundamental signal as well as all the harmonics. Depending on the rate of attenuation beyond 3000Hz, the signal will eventually be attenuated so much so that the symbols will be detected incorrectly.

Varying a voltage to represent the symbols '0' and '1' is called amplitude shift keying (a.s.k.). I could have chosen to vary the frequency of a tone. That's called frequency shift keying (f.s.k.). Finally, there's phase shift keying (p.s.k.) when it's the phase of a tone which represents the symbols.

For example, using f.s.k., a tone of 1200Hz could represent a '0' and a tone of 2400Hz could represent a '1'. Even so, the theoretical maximum symbol rate would still be 6000 baud - twice the channel bandwidth.

Multi-level Signalling

If the symbol rate over a telephone channel is limited to the relatively low figure of 6000 baud, how do modems manage 28800 bits per second and above? The answer to that is for each symbol to have more than two possibilities. I'll use the coin throwing analogy to illustrate the point.

Instead of asking just one question - is it heads? - the results of two successive throws are used to answer a multipart question. The table in **Fig. 3** shows all the possible results of two consecutive throws. Each individual throw still gives a 0 or 1 result but this time four symbols, the letters a, b, c and d, represent the four possible outcomes of any pair of throws.

Each symbol now represents two bits of information. If a varying voltage is again used to represent these new symbols then four voltage levels, as shown in **Fig. 4**, are needed.

Fig. 4 also shows how voltage transitions only occur, at most, every two throws. Keeping the symbol rate at 6000 baud the results of 12000 throws, or bits per second, can now be communicated.

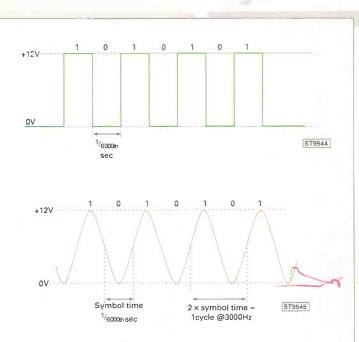
Just as in the binary case, different tones could be used to represent the four symbols. For example,

symbol a - 600Hz symbol b - 1200Hz symbol c - 1800Hz symbol d - 2400Hz

Here, twice as many bits per second could be communicated in the same bandwidth.

Going one step further, we could send the results of three consecutive throws at a time. If so, eight symbols will be needed to represent the outcome of the three throws. The combinations are shown in the table in **Fig. 5**. The data rate is now up to 18000 bits per second whilst the symbol rate is still 6000 baud.

You should have guessed by now that the data rate is equal to the number of bits of information that are encoded into each symbol multiplied by the number of symbols communicated every second. In this last case three throws are encoded into each symbol - three bits per symbol - and the symbol rate is 6000 baud. Multiplying 3 by 6000 gives 18000 bits per second. Encoding four throws (four bits) per symbol (needing 16 different symbols) would give a data rate of 24000 bits per second and so on.



Signal To Noise Ratio

If all this seems too good to be true then you'd be right. In the table in **Fig. 5**, the last column shows the voltage levels that could be used to represent each of the eight symbols. Compare those eight voltages with just the two required to communicate the result of one throw at a time.

In the latter case only a simple comparator is required to differentiate between a '0' and a '1'. Just set the comparator to compare the input voltage to a fixed +6V reference. If the voltage is lower than +6V then take it as a '0' (0V) and if it's above +6V then take it as a '1' (+12V). Even if the channel were noisy it would take a noise spike of 6V or more to move the 0V level up above +6V or the +12V level down below +6V.

When there are eight voltage levels, seven comparators

Second Throw	First Throw	Binary Representation	Sym <mark>bol</mark>	Voltage (v)
tails	tails	00	а	0
tails	heads	01	b	+4
heads	tails	10	с	+8
heads	heads	11	d	+12
				ST9547
_				
Syr	nbol= b	с а	d	С
+12	2V · · · · ·	• • • • • • • • • • • • • • • • • • •	11	

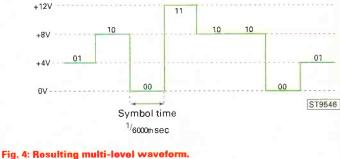


Fig. 2: a) Now we've speeded up to 6000 baud.

b) The 'real-world' signal via a 'phone line.

Fig. 3: Encoding to improve the amount of data that can be transmitted in the same bandwidth.

b

a

SPECIAL...DECODE SPECIAL...DECODE SPECIAL...DECODE SPECIAL...DECODE SPECIAL.

Short Wave Magazine, September 1998

DECODE SPECIAL...DECODE SPECIAL...DECODE SPECIAL...DECODE SPECIAL..

ST9548

Third Throw	Second Throw	First Throw	Binary Representation	Symbol	Voltage (V)
tails	tails	tails	000	а	0
tails	tails	heads	001	b	+1.71
tails	heads	tails	010	С	+3.43
tails	heads	heads	011	d	+5.14
heads	tails	tails	100	е	+6.86
heads	tails	heads	101	f	+8.57
heads	heads	tails	110	g	+10.29
heads	heads	heads	111	h	+12

Fig. 5: Higher level of encoding, 3-level.

SPECIAL

SPECIAL...DECODE

SPECIAL...DECODE

CODE

Ē

are needed (and a bit of logic) to identify the transmitted voltage level. Actually, the number of comparators and the associated logic is no great hardship. The real problem is the small difference in voltage levels. It now only requires a noise spike of about 0.85V (half the step size) to cause an error. That's only a seventh of the 6V required to produce an error in the binary case.

While the data rate has gone up by a factor of three the noise immunity has gone down by a factor of seven. This loss of noise immunity happens regardless of how the symbols are physically encoded; voltage, frequency, phase or whatever. The more levels a multi-level system uses then the higher the channel's signal to noise ratio has to be for (essentially) error-free communication.

Hybrid Systems

Rather than varying just one physical quantity in order to represent the symbols in a multi-level system there

is nothing to stop there being two (or more) varying quantities. For example, instead of having eight voltage levels, I could pick a series of four tones, each of which could have two voltage levels. This is an extension of the 4-level f.s.k. case above. The combinations could be as shown in **Fig. 6**.

Symbol.	Freq. (Hz).	Amplitude (V)
а	600	12
b	1200	12
c	1800	12
d	2400	12
e	600	6
f	1200	6
g	1800	6
h	2400	6

Fig. 6: A 4-level example.

Of course, the receiver is more complicated because this time it has to detect both the frequency and the amplitude of each tone.

Real Modems


I've used simple examples, yet similar methods involving frequency shift keying were commonly used until very recently. Indeed, 1200 bits per second over a telephone line was considered fast just a few years ago. Since then, most telephone exchanges have been upgraded to fully digital operation so giving better, more consistent, connections. The incorporation of inexpensive digital signal processing (d.s.p.) within the modems have done the rest.

DECODE SPECIAL...DECODE SPECIAL...DECODE SPECIAL...DECODE SPECIAL.

Book Review THE COMPLETE SHORT WAVE LISTENER'S HANDBOOK

NEW 5TH EDITION

Short wave radio may be the most fun you can have sitting down and this A-Z guide for everyone from absolute beginners to advanced hobbyists is your all-in-one partner in listening. It gives you complete, up-to-date information on equipment, world-wide

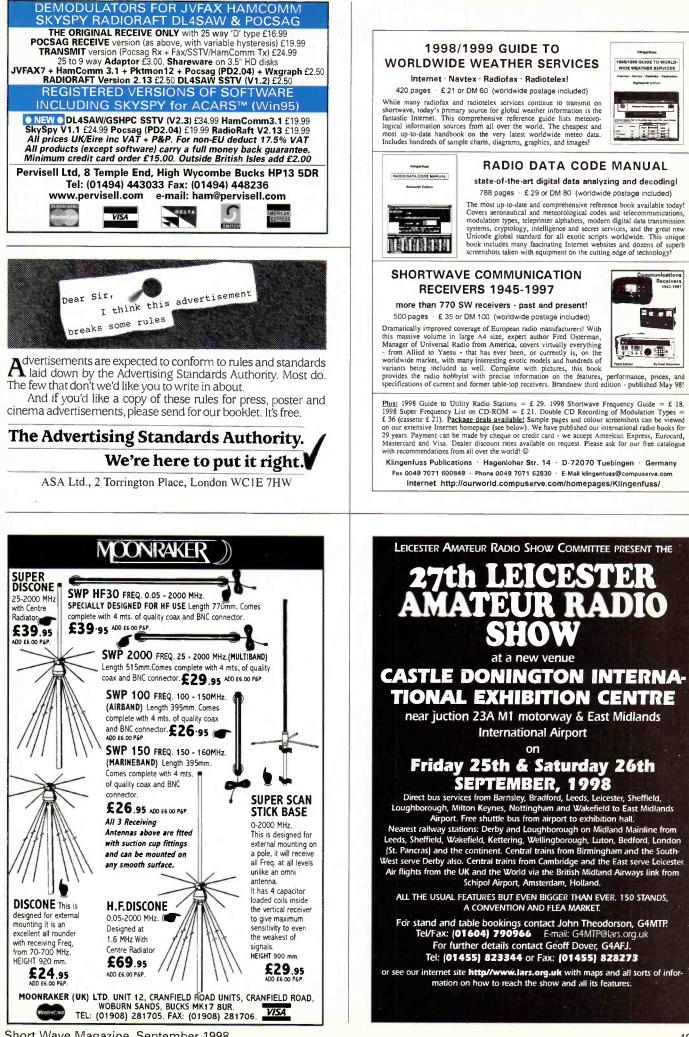


stations, clubs, satellites, computers and much, much more!

This book, now fully updated with a new chapter on computers and short wave listening, will help you choose and use equipment, from the simplest to the most sophisticated, it will give you guidance on finding hot, newsworthy stations, espionage broadcasts and pirate and illegal frequencies, you'll find up-to-date listings of stations and

> frequencies for all inhabited portions of the globe, information on web sites with shareware for translating audio Morse code to text, simple cheap ways to improve reception and much, much more!

Order your copy of The Complete Short Wave Listener's Handbook **before 31st October 1998** for the **SPECIAL PRICE** of **£18.95** (£1 P&P UK, £2 P&P Overseas). Order after 31st October and the price will be £20.95!





FINANCING AVAILABLE



* * RECEIVERS * *

THE Y3S SOBOOD CA ASSNE



YAESU FT-847 This is the most remarkable set available today. Full DSP, all mode, 100kHz-460MHz. Tx disabled. OUR PRICE £1599.00 or 36 mths @ £52.22

KENWOOD TS-570D This set started life as a transceiver. We disabled the transmit so that it would be legal for use as a short wave receiver. Full DSP technology, all mode. GREAT VALUE! OUR PRICE £999.00 or 36 mths @ £32.63

REALISTIC DX-394 Excellent value for money. Covers 150kHz-30MHz. AM CW & SSB. SPECIAL PRICE £145.00

YAESU FRG-100 GREAT beginner's receiver. Easy to operate. GREAT VALUE for money. 50 memories. 50kHz-30MHz. 2 year guarantee with PSU. OUR PRICE £425.00 or 36 mths @ £13.88

DRAKE R8-B Drake's latest flagship, all mode. 100kHz-30MHz. 1000 memories, notch filter. Great performer. OUR PRICE £969.00 or 36 mths @ £31.65 JRC NRD-545 This receiver is set to take the market by storm. Rave reviews. DSP as standard. 1000 memories, all mode, high sensitivity and wide dynamic range.

OUR PRICE £1549.00 or 36 mths @ £50.59

JRC NRD-345 This smart little set is JRCs entry point into the receiver market. It features syncronous detection as well as all mode.

OUR PRICE £669.00 or 36 mths @ £21.85

AOR AR7030 The receiver you LIKE or DISLIKE. We don't consider this to be a beginner's receiver. OUR PRICE £679.00 or 36 mths @ £22.18

DRAKE SW-2 LOW COST American made short wave receiver. Syncronous detection. 100 memories. 100kHz-30MHz easy tuning. OUR PRICE £459.00 or 36 mths @ £14.99

ROBERTS R-861 All mode, short wave plus VHF portable receiver. RDS. AM narrow filter, stereo. OUR PRICE £165.00



LOMBARD

CHARGE CARDS ACCEPTED











The UK Scanning Directory Bit Editor The Met Competition for the Concerner The Met Concerner The UK Scanning Concerner The

£18.50



Ferrells Confidential Frequency List 10th edition

£19.95

Short Wave Internet Resident Particle Level

Short Wave International Frequency Guide £12.95

Al Branchave Bas HARTWAVE FREQUENCY GUIDE Second Easter Retrieve Evention and Job Mark

FINANCE

ARRANGED

1998 Frequency Guide

FINANCE

ARRANGED

£23.00







OUR SPECIAL PRICE £1399.00 or 36 mths @ £45.69

BEARCAT 9000XLT

An amazing receiver at an amazing price. 25-1300MHz. 500 memories. Alpha numeric display. 100 channels per sec scan speed. Auto store AM/FM selectable. **OUR SPECIAL PRICE** £229.00 or 36 mths @ £7.48

AOR AR5000 10kHz-2GHz. All mode. 1000

memories DTMF decoder. Direct PC connection. 45 channel per sec scan speed. This receiver has it all in one.

OUR SPECIALPRICE £1189.00 or 36 mths @ £38.83

AOR AR3000A

A great value for money receiver covering 100kHz-2036MHz. 400 memory channels. Multimode. Direct PC connection. The full frequency spectrum coverage. **FOR ONLY £645.00** or 36 mths @ £21.07





ONE STOP SPECIALIST SHOP







ICOM PCR-1000 For something a little bit different, this PC controlled multimode super-wideband receiver offers incredible value for money. Now available with DSP. **OUR SPECIALPRICE £325.00** or 36 mths @ £10.61



MVT-9000EU The best full range all mode hand-held scanner ever produced. OUR PRICE £319.00 or 36 mths @ £10.42

YUPITERU



YAESU VX-1R Amazing miniature set TX disabled by us. 76-999MHz

> **OUR PRICE** £235.00

USED EQUIPMENT ALWAYS WANTED!



AOR **AR8000** Popular 1000 channel scanner. (Not for the

HAND-HELDS

beginner) **OUR PRICE** £269.00 or 36 mths @ £8.79

YUPITERU **MVT-7100** The greatest value for money scanner ever produced. OUR PRICE £199.00

ALINCO DJ-X10

Our favourite. All mode full frequency coverage scanner. 100kHz-2000MHz. **OUR PRICE**

£259.00 or 36 mths @ £8.46

AOR AR8200 Latest release from AOR. **ORDER YOURS NOW!**

OUR PRICE £345.00 or 36 mths @ £11.27

PRICES DO NOT INCLUDE P&P BUT THEY DO INCLUDE VAT

UNIT 5-7, 86 CAMBRIDGE STREET, ST. NEOTS, CAMBS PE19 1PJ FAX: 01480 356192 **SALES HOTLINE 01480 406770** EMAIL: Sales@multicomm2000.com WEBSITE: www.multicomm2000.com

Short Wave Magazine, September 1998

DECODE SPECIAL...DECODE SPECIAL...DECODE SPECIAL...DECODE SPECIAL...DECODE

Commercially Sp

This month JW takes a look at the first of two very desirable exprofessional receivers. The Racal RA1792 is an ideal choice for the serious data mode enthusiast, but you don't have to specialise to own one.

DECODE SPECIAL

DECODE SPECIAL...

DECODE SPECIAL..

DECODE SPECIAL.

SPECIAL.

DECODE

SPECIAL

t's true - they don't build 'em like they used to. It all comes down to this: if you had £15,000 to spend and you could have a brand new Ford or a 15 year old Rolls-Royce, which would you choose? If you are serious about the hobby of short wave listening, that is the choice you can make, because out there on the market (occasionally) are classic receivers from major manufacturers which are being sold for around £1000 and therefore come head to head with new receivers in that well subscribed price spot around £700 to £900.

Given the opportunity to get my hands on just such a classic, in this case the Racal RA1792, I just couldn't resist the chance to review it on your behalf and see if the stories which surround these professionally engineered receivers are true or false, and also to find out how they behave in the context of hobby listening.

Detailed History

I don't know the detailed history of the development of the RA1792 but there are lots of people around who do. According to the dates on the accompanying literature, this sample comes from around 1983, but of course the development must have taken place before then and so represents what was professional thinking and performance in the late '70s or early '80s.

Inevitably some of the then advanced design filtered into general use and many of today's hobby receivers clearly show the influence of these designs, particularly in the r.f. and first mixer configuration. Bear in mind that it took five to ten years for the hobby to catch up, so it does make one wonder if today's professional receivers are still five to ten years ahead - I have reason to doubt it.

As an example of retrograde engineering, let me quote the transition from the Collins 51S-1 to the Collins 651S-1, the move being from crystal controlled first conversion using valve technology and analogue frequency readout to solid state, synthesised, digital display in the 651S-1. Not a happy transition at all, and as a general hobby receiver I found the 651S-1 a pretty sorry design.

However, let's get on with the review. It's worth keeping in mind that I am reviewing the RA1792 as a hobby receiver even though it was designed for other purposes and some of my comments on functionality would not apply in a professional operating environment, for example, in point to point

monitoring service.

Simplicity & Elegance

To my eyes the RA1792 is most attractive in its simplicity and elegance, and a glance at the photographs should show you what I mean. I

know that a 19in rack mount unit may not fit on your coffee table, but the fact that you can't get the Rolls in your single garage shouldn't put you off owning it - just build a bigger garage (or coffee table).

As I'm writing these first lines I am already thinking about looking at medium wave 'monkey chatter' and wondering how the '1792 will sound...sorry, just mentally rambling. Not only is the '1792 19in wide, it's also 19in deep which makes it quite a lump to heave around, but nevertheless it looks attractive because of the quality of the finish on the front panel and the pleasantly restrained colour scheme.

The layout of the panel seems very straightforward, although the tuning knob is on the left hand side. I think that this is the first receiver I have reviewed for *Short Wave Magazine* with this arrangement and I was interested to find that despite my thoughts in the past about left handed operators finding a right hand knob difficult to use, I found as a right handed operator that the left hand knob was relatively easy, although I still used my right hand when it came to fine tuning.

The two large (custom made) l.c.d. panels show frequency and channel number in the left hand window over the tuning knob, with the right hand window devoted to mode display, filter bandwidth, a.g.c. time constants, signal strength/audio level, b.f.o. offset and other minor annunciators including one labelled 'fault' which fortunately never lit for me - but it did trigger a thought which I will mention later.

The signal strength display is calibrated in dB relative to one microvolt, as one might expect on this type of equipment, but being a bargraph with a limited number of segments is of little practical use, even though the points are accurately calibrated. The rear panel is plain and simple, carrying BNC connectors for connection of an external frequency standard, i.f. output, local



Short Wave Magazine, September 1998

PECIAL...DECODE SPECIAL...DECODE SPECIAL...DECODE SPECIAL...DECODE SPECIAL...



oscillator output and the all important antenna input, together with D-type connectors for the various audio outputs and, if fitted, the remote control line.

Since the RA1792 was probably produced for many different users, it is possible that the rear panel accessory connectors may change, so don't be surprised if your sample has more than I have described (or less of course).

General Operation

In the centre of the front panel is a 3 x 5 matrix of keys of which the numerals 0 to 9 are dual function. Alongside and under the right hand display are six keys which select mode of operation, and all the keys are large enough and clearly labelled to (a) hit first time and (b) read without needing a magnifying glass (minireceiver makers please take note!. The only other controls are i.f. gain and volume, but since the RA1792, in common with many receivers today, has no r.f. amplifier as such, the i.f. gain control satisfies the function of what used to be labelled 'RF Gain'.

General operation of the receiver is made easy by the clear and unambiguous key legends, but there are some facilities which for the hobby user have probably been better implemented in recent, more familiar receivers. For example, when you switch on for the first time you are presented with a row of zeros in the left hand display, and you have to tell the receiver what you want it to do.

Pressing the 'Tune' key enables the main tuning knob which allows you to use the '1792 just like any other receiver. The basic tuning step is 1Hz which gives a tuning rate of about 1kHz per knob revolution. Automatic speed-up takes place as you rotate faster, and the changes of tuning rate are so smooth that it's difficult to notice them take place.

If you know where you want to go you can enter frequency directly using the numeric keypad, but you first of all have to press 'Freq' followed by the numbers - and that isn't all, you have to enter all leading zeros which can cause you to think a bit when listening to medium wave where



909kHz has to be entered as 00909.

It's a little easier above 10MHz because all the digits are used, for example keying 1-4-2-5-8 will put you on to 14.258MHz. Quick - what do you key in to get to the new 73kHz amateur band? See what I mean!

Memory Channels

If, when presented with the row of zeros you turn the tuning knob, you find that you are in memory channel mode, and my word how you can whiz through the memories with the tuning knob. Just for the record there are 100 memory channels, each one storing frequency, mode, filter bandwidth and a.g.c. time constant, much like the current h.f. receivers - but remember that this receiver did it all in the early 1980s.

Memory entry is a mite awkward and involves holding down a 'store' key whilst entering the channel number but it's all logical and easily grasped without referring to the handbook at every turn. Once a memory channel has been selected, you can change any of the settings and tune away from the original frequency, again as in modern practice.

There is even a channel scan facility with selectable dwell time on each channel, but the channel scan is limited to any group of ten channels. In practice, choosing a group of interesting frequencies and having the receiver step through each one, pausing for, say, five seconds on each one is a very easy way to monitor what is going on whilst you get on with something else - such as writing this!




An excellent feature of the scan process is that you may change the dwell time by pressing any numeric key from 0 to 9 at any time during an active scan, with dwell times of anything from 100 milliseconds to 10 seconds being available.

A facility is provided for each mode to have its own set of parameters programmed so that as the mode is selected the a.g.c. time constant, filter bandwidth, b.f.o. offset and so on are all recalled. When I received the RA1792 for review I noticed that the settings for upper and lower sideband were different, and I had to delve into the operating instructions to find out how to change them.

The instruction reads 'To pre-set

DECODE SPECIAL...DECODE SPECIAL...DECODE SPECIAL...DECODE SPECIAL...DECODE







the mode parameters, a board mounted d.i.l. switch S1a located on the front panel memory board must be temporarily set to the CLOSED position. If this switch is permanently left in the CLOSED position, then the pre-set mode parameter facility is inhibited.'

All well and good, but in order to find \$1a you have to remove the receiver from its cabinet or rack mount, take off the top cover, find the DIL switch which is not one switch but a bank of three, and then discover by casting the runes that you do not move one of the three switches but two - and which two? after which you can set the mode parameters to your choice and reset the switches, restore the top cover to the receiver, the receiver to its cabinet, and resume listening.

No it's not ideal, but this is after all a professional receiver and I'm testing it in a hobby environment.

Perfect Filters

I imagine that the RA1792 can appear with different i.f. filtering depending on its original application, but the sample I had contained what for me was a perfect set of filters, 300Hz, 1kHz, 3kHz, 6kHz and 16kHz. When I had the lid off locating the mysterious S1a I noticed with approval that the i.f. filters were all top specification Collins mechanical types, so it did not surprise me to find that the receiver performed superbly under real listening conditions.

Do I prefer this traditional approach to Digital Signal Processing (DSP)? You bet your life I do, the receiver was a joy to listen to whatever the mode and whatever the band conditions, and the recovered audio was smooth and sweet in all modes, helped by the excellent a.g.c. system which is a proper 'hang' type where the a.g.c. 'hangs' to the end of a predetermined period before restoring full receiver gain.

For listening to nets on 80m or air traffic on s.s.b. the long time constant is perfect because it effectively removes the background noise between transmissions, whilst the intermediate and short time constants fit well with other modes. Single sideband also sounds excellent because the u.s.b. and l.s.b. filters are fitted as a matched pair, as is common practice in this class of receiver, and the filter shapes are not symmetrical, falling from -6dB to -60dB in 650Hz on the carrier side of the filters but falling in 1.1kHz on the other slope of the

passband.

This has the effect of improving rejection of residual incoming carrier and better low frequency audio recovery, and is largely a requirement brought about by the need for professional receivers to operate in ISB (independent sideband) mode in which the upper and lower sidebands of a common supressed or reduced carrier are actually carrying different audio information.

The presence of these filters in the RA1792 make ECSS listening to a.m. signals very pleasant indeed because of the better low frequency response obtained and the fact that switching between sidebands on the same signal is perfectly balanced. If you happen to have the optional ISB unit fitted then the situation is even better, but I didn't have this so can't comment further.

Bandwidth selection is available at the touch of a key on the keypad, and in s.s.b. modes you have an i.f. shift facility which works well but sadly not in other modes. Now to r.f. performance. I approached the RA1792 with some awe because of its rumoured superiority, and soon realised that this was a remarkable performer. Figures are as follows, and I have normalised the intermodulation measurements for direct comparison with all my previous reviews.

Sensitivity measurements were taken at 14.200MHz, and 3rd order intermodulation measured at 20kHz signal spacing 14.038MHz and 14.058MHz. FM sensitivity was measured with 3kHz deviation at 1kHz modulation REGLILAR NEWS FEATURE BADADCAST PROJECT SPECIAL COMPETITION DSL REVIEW BOOHS SUBS PROFID

PECIAL...DECODE SPECIAL...DECODE SPECIAL...DECODE SPECIAL...DECODE SPECIAL

frequency whilst a.m. sensitivity was measured with 60% modulation at 1kHz.

Sensitivity Measurements

See tables (right).

Third order intercept point was +37dBm after normalisation, and 2nd order intercept point using my standard frequencies of 6.5MHz and 7MHz, resolving the intermodulation product at 13.5MHz was +74dBm.

Phase noise performance measured using a wanted signal giving 12dB SINAD and introducing an unwanted signal at a level which degraded the wanted by 3dB. 3kHz bandwidth in u.s.b. mode.

What does all this jargon tell you? It shows that the RA1792 is a terrific h.f. performer, as one would expect considering its pedigree. The 3rd order intercept is way above anything on the current hobby market, with only the AOR AR7030 coming close, whilst the 2nd order intercept shows the effects of a non preselection frontend, but with a modest tuned preselector ahead of it the RA1792 would be very good indeed.

The reciprocal mixing performance which shows the cleanliness of the synthesiser was bettered by the dear old R-820, but the R-820 benefited from being a limited coverage receiver with a PLL for each band, whereas the RA1792 is a wide range general coverage design, so no black marks need be given.

Monkey Chatter

What about the 'monkey chatter'? I obviously had to take a listen to the BBC on 909kHz and compare audible results with those obtained using other receivers, and my feeling is that the conventional filtering of the RA1792 produces cleaner audio with less of the offcarrier chatter, but it isn't outstandingly different.

Two things spring to mind, firstly that the ultimate stop band rejection of the mechanical filter is probably better than that of a d.s.p. system - look at typical d.s.p. responses in works such as Ulrich Rohde's book on receiver design.

Secondly, and this may explain why the RA1792 didn't seem overwhelmingly better, all JRC receivers pre NRD-545 used a homodyne type of a.m. detector in which the incoming a.m. signal was passed through a limiting amplifier to effectively strip off the modulation component and the resultant carrier then used in an s.s.b. detector to demodulate the non-limited a.m. signal.

Because the 'carrier' used in the demodulator is the actual incoming carrier, no heterodyne beats are produced, so most operators never realise that an s.s.b. demodulator is being used. It was interesting to find that Racal have used a homodyne detector in the RA1792, and if by chance the JRC a.m. decoding algorithm in the NRD-545 is intended to reproduce the effect of a homodyne detector so as to maintain JRC previous practice, could it be that the common denominator in all this 'monkey chatter' is the use of a homodyne?

A further thought (and I'm simply thinking aloud) is that I don't know how a homodyne detector behaves when a) the receiver is off-tuned from the carrier, and b) the depth of amplitude modulation is as high as that produced by the 'Optimod' type of processor used in broadcast transmissions, bearing in mind that Optimod can achieve greater than 100% modulation on positive modulation peaks. Please discuss, and have your reports on my desk by next month!

Satisfying To Use

But back to the RA1792. What more can I say? This is a receiver which is incredibly satisfying to use, even

though some of the operational	Sensit	ivity Measurement	s
facilities are clearly designed	Mode	dBm for 12dB SINAD	
for professional,	SSB	-123	(Hz) 3000
probably unattended use,	AM	-114	6000
and yet it	C10/	-117	3000
performs with	CW	-126 -132	1000 300
such easy grace that it is a	FM	-120	6000
delight.		-118	16000

At its original

price on the market it was good value for money, but with its current price at around £1000 it is a bargain. And yet - there has to be a caveat.

There are specimens of the RA1792 around which are not all that they seem, and it is good advice to check very carefully before parting with money to ensure that all the necessary

Phase Noise Performance filters are fitted, that the l.c.d. Spacing from wanted signal **Reciprocal mixing** display units are ratio dBc/Hz (kHz) (dB) working on all +5 70 104 segments, and +10 84 118 that the receiver 95 +20 129 is in every way +50103 137 complete and +100108 142 original.

Many years

ago RCA produced a receiver designated the AR-8516L, and in the middle of production something happened which resulted in the receivers being sold out on to the disposal market. If you managed to get hold of a complete example you had a good receiver, but oh dear, there were many incomplete units around which were cobbled together into 'working order' by unskilled technicians, and these were simply awful.

Similarly, a release of Collins R-390s on to the surplus market resulted in many stories of heartbreak when it was discovered by unfortunate owners that the i.f. strips had been 'decommisioned' by the US Government by driving sharp instruments into the i.f. sections and wrecking the unobtainable i.f. transformers.

Fault Indicator

Earlier on I mentioned the 'fault' indicator and remarked that it was a good thing it never appeared during my brief operating sessions. Assuming that you are fortunate enough to obtain a working sample of a receiver like the RA1792, you must seriously consider what you will do should it go faulty and require service or spare parts.

If, like me, you are skilled and experienced enough to carry out repairs to a reasonable standard, fine, otherwise be careful. When you enter the world of professional service and spares you are potentially stepping into a very expensive environment, and you must be prepared for some lip-licking prices.


The silver lining to the cloud is that receivers in this category are designed to work without failure for a very long time, but they are coming up for 20 years old, so don't say I didn't warn you.

The bottom line is this: I want an RA1792 for myself, but the owner of this immaculate specimen won't sell it to me. What's even worse is that he also owns the receiver which will be the subject of a future review which promises to be even more impressive - and he won't dispose of that one either. Mind you, I could always refuse to let them go ... Anyone want an immaculate Collins 51S-1?

Happy listening!

"When you enter the world of professional service and spares you are potentially stepping into a very expensive swm environment"

PECIAL...DECODE SPECIAL...DECODE SPECIAL...DECODE SPECIAL...DECODE SPECIAL



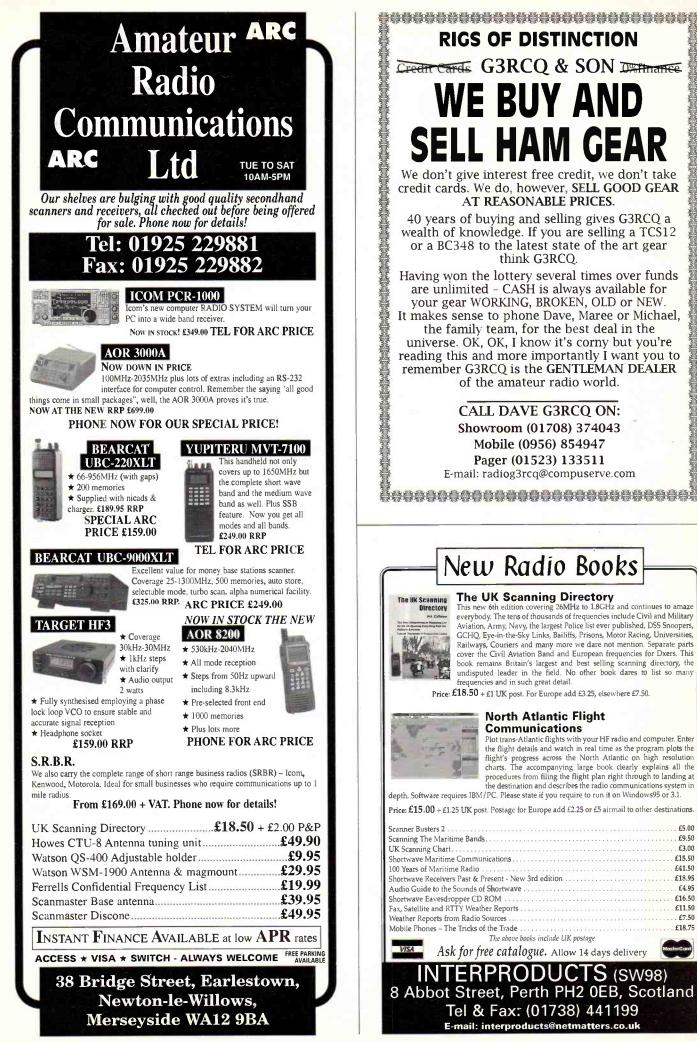
ibject to chan

Coming in Coming in October SWM Next Month is our Broadcast Special...

Toroids, Binoculars, Rods & Beads · More on Ferrites in Part 2 by Joe Carr. In Part 2 of Commercially Speaking, John Wilson reviews the Plessey PRS 2280 h.f. receiver. Receiving Loop Antennas. Commtel COM214 Reviewed. Build a Loop Antenna for the h.f. bands.

and much, much more. ...Miss it, Miss out!

4th September



£5.00

£9.50

£3.00

€15.50

£41.50

£18.95

£16.50 £11.50

67 50

£18.75

£4.95

DECODE SPECIAL...DECODE SPECIAL...DECODE SPECIAL...DECODE SPECIAL...DECODE S

Wavecom W41PC Review

he W41PC is an Analogue-to-Digital (A/D) converter that will allow users to decode a majority of the signals currently found in the h.f./v.h.f./u.h.f. spectrum (mostly h.f., and all nonencrypted).

How Does It Work?

The W41PC has three inputs: a.f., h.f. and i.f. (all BNC). The a.f. (Audio Frequency) input takes the 4kHz output from a receiver's phono or DB-9 "mini" jack. The h.f. (High Frequency) input takes the 455kHz output from a receiver. This output is only available on certain receiver models.

The i.f. (Intermediate Frequency) input takes the 10.7MHz output from a receiver. This output is only available on certain receiver models (normally v.h.f./u.h.f. receivers and scanners).

Whatever the input, the incoming signal is "sampled" at 48kHz, which allows for a maximum Fast Fourier Transformation (FFT) bandwidth of 24kHz without signal degradation. This sampling process takes the analogue signal and turns it into a digital (1 or 0) signal. Wavecom engineers state that the decoder can sample at a rate of 96kHz, but that rate has not yet been implemented in the software.

The now digital signal (constantly being sampled from the analogue input) is scanned for purposes of analysis and decoding.

First Impressions

When I first looked at the decoder board, I was quite impressed with it. A very professional looking product indeed. I was equally impressed with the user manual. It was very well organised and packed with tons of useful information (each signal had at least a page dedicated to it).

I quickly installed the board and powered up my 200MHz Pentium PRO4. I inserted BNC to RCA type plugs onto the three W41PC inputs and hooked the appropriate cables to my h.f. (Kenwood R-5000) and v.h.f./u.h.f. (Icom IC-R7000) receivers. I then started installing the software (from two 3.5in 1.44Mb disks).

The software is *Win-95* Graphical User Interface (GUI) based and installed using the standard installation 'wizard'. The installation instructions in the user manual were spot-on and I had absolutely no problems with setting up the W41PC

31/2/17 Jones Cot 2 31/2 card. After you have successfully installed the software, the interface is "downloaded" (this takes about 15 seconds). I was now looking at the main operation screen of the W41PC software. The interface is uncluttered and very easy to understand if you are already used to using Win-95.

I first had to select a valid W41PC card before I could actually begin doing anything. This was easily done and I was now ready to go.

The first thing I did was check each of the three inputs (a.f./h.f./i.f.) to ensure that they were working properly. I powered up my R-5000 and tuned up a signal. I then started the 'FFT mode' (this was done by simply clicking the FFT button). I clicked the demodulator button (a sub-function of the FFT Mode) and chose 'AF'. I was greeted by a 4kHz wide screen that displayed the incoming signal.

I was able to quickly get the idea of what functions were available to me, and I chose an average of '20' to slow down the FFT display. This allowed me to clearly see the frequency components of the signal. I will go into further detail of the FFT screen later.

I next went to the 'Signal Analysis mode'. This mode actually does three things:

1) It shows the detected baudrate of the signal (note: when using this function on asynchronous teleprinter systems with 7.5 bits, the actual baudrate will be one-half of the indicated baudrate). This function is similar to the Code-3/30's shift-speed measurement module. You can select an 'average' or 'peak' display and you can zoom 1000 or 500 baud (for precision measurements).

2) It displays a 4kHz spectrum (basically the FFT mode again, but now the signal is sampled for several seconds providing for a 'snapshot' of the signal's frequency components). You can select an 'average' or 'peak' display and you can also zoom in 1000Hz and 500Hz (for precision measurements).

3) Alongside the baudrate and spectrum displays, are 'waterfall' displays. These are zoomed when you zoom the adjacent baudrate/spectral display. You can also select several colour schemes (like 'HOT', 'COLD', 'COPPER' and 'RGB').

I was initially impressed with these two analysis modes.

Lastly, I went to the "Code analysis" screen. This mode takes the parameters that were determined in previous modes and performs a correlation bit analysis against it (basically it checks the cycle length of the signal against a table set into the software - it then selects the most likely candidates).

Again, asynchronous systems threw this mode off, you must know to choose the correct baudspeed. It is with this mode that I have a few complaints:

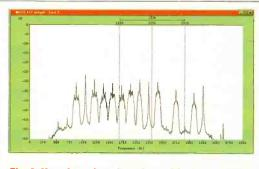


Fig. 2: Here is a nice shot of a multi-channel VFT system. You can easily see the number of channels present.

DECODE SPECIAL...DECODE SPECIAL...DECODE SPECIAL...DECODE SPECIAL...DECODE ;

PECIAL...DECODE SPECIAL...DECODE SPECIAL...DECODE SPECIAL...DECODE SPECIAL...

SPECIAL COMPETITION

1) If you find a new signal, you **cannot** find out what the cycle length is because no such analysis function is built into the software (at least not yet).

NEWS

FEATURE BROROCAST PROJECT

REGULAR

2) The code analysis function only works with about 90% of the h.f. modes that the W41PC can decode and none of the v.h.f./u.h.f. systems.

Because the signal I was monitoring was asynchronous, I had to manually select the 'baudot' module (if you change the baudspeed to its asynchronous rate, then the W41PC will 'figure out' that the signal is indeed RTTY). This brought up the actual decoding screen (if the W41PC determines the mode, then It will automatically jump to the proper decode module).

Assuming you follow the steps I outlined above, (FFT mode, Signal Analysis mode, Code Analysis mode) you should not have any problems with decoding the monitored signal (all the optimum decoding parameters are auto-selected by the W41PC). If you jump directly to the decode screen, by-passing the FFT and signal/code analysis modules, then you must manually set all of the various demodulator options (shift/centre/demod, etc.).

I would like to point out **one very big advantage** to the W41PC's decode modules - a **Timestamp** feature! This is very well implemented, and really gives the user unprecedented analysis opportunities. Just make sure your system time is correct. Otherwise that guy who you thought started sending at 12:00:00pm might be stamped 06:15:17!

I now began testing the h.f. and i.f. inputs. Although I do not have a 455kHz output on any of my receivers, I was able to take my R-5000's a.f. output into the W41PC's h.f. input.

I saw a display similar to the a.f. display, but it was weaker and did not properly drive the board. I would recommend that you do not use the h.f. input unless your receiver specifically outputs at 455kHz.

On testing the i.f. input, I had quite a bit of a problem! Although my Icom IC-R7000 had a 10.7MHz output, it hardly drove the card at all! Luckily I was able to find another user who gave me some instructions that allowed me to cut the 12V wire that was being fed to the 10.7MHz output. (Thanks Fabrizio!). This modification allowed me to use my R-7000 with the W41PC card well enough to get the modes associated with the i.f. input to work.

Simply put, my first impression was a good one.

1) Nyquist rule - sampling must be at 2x the highest modulated frequency.

2) A higher sampling rate will allow for a larger FFT bandwidth.

3) The board fits into a free 16-bit ISA slot. Depending on your computer's casing, you may have to make some adjustment to get the BNC outputs to fit comfortably against the frame. I actually had to 'cut' the back of my casing so I had a snug fit. Others filled down their casing.

4) Note: A 100MHz (or higher) Pentium processor is the suggested minimum processor for using a W41PC card.

5) The software is capable of controlling up to 8 W41PC cards (it is strongly suggested that if you actually have more than four cards installed, that you use *Windows NT 4.0* as your operating system).

6) Only works on h.f./f.s.k. based systems. On v.h.f./u.h.f. systems you have to guess what system is being used.

7) The 12V voltage on the i.f. output is used to supply power to the external TV adapter. If you don't own it, then you can safely cut this wire without degrading the receiver's performance.

8) Owners of the Icom IC-R7000 will need to build a small general purpose amplifier and connect it to the 10.7MHz output to properly drive the W41PC card.

After several weeks of 'testing' the W41PC, I had a pretty good feel for the software Interface. Here are some of my observations.

The FFT Mode

I was originally pretty dismayed with this mode - it appeared that it was simply a 4kHz spectrum without a whole heck of a lot of uses outside of tuning. I was wrong! One of the first

things that you need to do, before you begin

logging anything, is to discover your receiver's centre freq. The reason for this is one-fold: you simply will not know if your signal is properly tuned to its true frequency without doing this!

QSL

REVIEW

BOOHS

SUBS

PROMO

You do not actually have to have your signal tuned at all, because the W41PC **automatically** senses where the signal is, and properly adjusts all of the main parameters for optimum decoding, **but** your signal will be off-tuned.

So what you do is tune up to a known frequency and then move the 'tuning cursors' until they give you the measured centre frequency. This centre frequency is the centre frequency of your receiver's filter.

For example, I tuned up to 252kHz, which is an a.m. station here in the UK, and selected the 'FSK' filter on my receiver. This gave me a nice steady tone (the a.m. carrier) with which I could use to find my FSK filter's centre frequency (each of your receiver's filters must be separately tested to find their centre frequencies).

I adjusted my tuning cursors until they were centred over this tone. When I read the centre frequency it stated 2290Hz. Now when I tune up a signal to 2290Hz in the FFT mode, I know that it is properly tuned to it's true frequency.

So what else does the FFT mode do? For VFTs it is a dream come true! You can easily centre the entire signal into the FFT's window. Select the bandwidth you want: 0.5, 1, 4 or 24kHz and tune from there. I selected the 4kHz bandwidth and centred the VFT in the middle of the window.

I set my averaging factor to 60. You can set it anywhere from 1 (the screen is constantly refreshed) to 64 (the screen is refreshed as an average factor of 64). I now selected the type of 'window' I wanted. You can choose 'rectangle', 'hamming', 'hanning' and 'blackman'.

For simplicities sake, I will not go into what each window type actually does (the real tech heads reading this will probably be salivating over this info). I choose the 'rectangle' option. I could now very clearly see the seven active channels and the pilot tone.

Using the tuning cursors, I could easily measure the entire bandwidth of the signal (2.4kHz -accurate to \pm 8Hz in a 4kHz spectrum), the location of the pilot tone (3310Hz), and the number of channels present (7). I now tuned in the first channel and I moved the cursors (using the mouse) so

that they were spaced evenly on either side of the channel and then I zoomed to a 500Hz spectrum (you must input the centre frequency of the channel you are interested in before you zoom, otherwise the W41PC zooms to the last input centre frequency). I could take a very

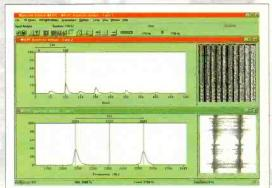


Fig. 3: A close-up of a 50 Baud, 450Hz shift, teleprinter. Measurements of ±1Hz can be taken using the Real-Time FFT Analysis module.

Fig. 4: Another 50

using the Signals

baud teleprinter, this

time being analysed

Analysis module. The

top screen displays

baudspeed, and the

bottom screen the

signal spectrum.

the detected

DECODE SPECIAL...DECODE SPECIAL...DECODE SPECIAL...DECODE SPECIAL...DECODE {



accurate measurement of the channel's shift (200Hz) and if I wanted to, I could proceed to analyse this channel further with the signals analysis tool. This mode also works well on h.f. modems.

Signal Analysis Mode

This mode has **some** fine measurement tools on it,

but they are all geared towards the external parameters of a signal. Unfortunately, the software implementation of the W4100 analysis tools is not yet ready? But I have been told by the Wavecom engineers that having improved analysis tools is very much on their mind, it is just a matter of when. You should keep this in mind if you are planning to purchase a W41PC.

Code Analysis Mode

As I have mentioned previously, this mode has (in my opinion) some problems with it. With a good clean signal, you will be waiting **at least** 30 seconds before a 'signal determination' is made. This tool scans the incoming signal and produces a list of those modes it believes the signal to be.

NUME Description Description 20 ALL MD 20 ALL	- 1012
	- ioi,
Yan Yung, Yung Yung, Yung Yung Yung Yung Yung Yung Yung Yung	2
3 3	
1 1	
3 1 2	
2 2	
Variation Variation <t< td=""><td></td></t<>	
3 3 11 11	
3 10 </td <td></td>	
9 Yang 197 21 10 40 111222 1222 121100 9 Yang 197 21 10 40 11222 1222 1221 1221 1222 12000 000 00	
17 Jul 19 J 1 10 C LL LL 1914 17 Jul 19 J 1 10 C LL LL 1914 20 J 1 10 C J 1 10 C LL 1914 20 J 1 10 J 1 10 J 1 10 J 11 10 J	
27 200 80, 27 30 87 76 76.20 41186 72.109 1222 7007 40.047 41012 71522 82848 197 201 90 72 11 (27) 73 41146 41346 197 201 90 72 11 (27) 7146 41246 81145 10082 20078 (0148 7218 7648 8877- 197 201 90 72 11 (27) 7146 41246 81145 10082 20078 (0148 7218 7648 8877-	
19 Jul 99 23 11 02 19 Jul 23 11 02 19 Jul 23 11 02 10 Jul 24 12 107 10 Jul 24 12 107 10 Jul 28 Jul 24 12 1002 20078 40149 52018 74016 8557~- 10 Jul 28 Jul 28 Jul 24 1245 78219 10051 20024 40155 52016 8557d-	
19 Jan 98. 22 21 01 07 19 Jan 98. 22 22 25 04097 42569 9219 10053 20076 40149 52018 76058 8557-	
9 Jul 90 23 23 23 power	
9 Jul 98 37 33 37 202 222	
19 Jul 90. 23 81 30 510421 EDMI 192100	
19 Jul 40 23 33 34 AAJI 19214	
19 Jul 99. 28 25 36 04030 H11 +	
9 Jul 90, 23.31 30 06040 32475 62405 10327 20122 30071 60135 52558 65553	
19 Jul 90. 23 23 07 311 01415 05425 05876 +	
19 Jul 90. 23 71 51 06070 72785 42705 15124 20183 30104 40131 52518 81503	
19 Jul 48, 22 12 00 331 81650 86375 -	
19 Jul 90. 22 12 02 04810 \$2570 52405 20115 20106 30588 60145 \$2004 8183	
9 Jul 90, 23 12: 13 101025 05160 -	
	2
sedulater MS Shill: 152 Transport 3 Hz	AF

Fig. 6: Here is the onscreen output of a Meteo transmission from Germany (DDH7). Notice the time-stamp feature to the left of the decodel Sometimes (like when the signal is in an idle condition) the W41PC will list several possible modes - you must choose the correct one. The main problem with this method of 'auto-analysis' is that 30 seconds is 20 seconds too long!

I must admit that I am prejudiced against the method that the W41PC employs in the first place. My Code-30 can 'record' up to 30 minutes of baseband (in memory)

that you can 'replay' years later. There is no need to do anything but let the signal 'roll' into memory.

This would be a **great** thing to implement in a future W41PC software build! My Code-30 also completes the auto-id process in under 10 seconds. Since 70% of all signals only stay up a short time, it would be good if the W41PC could either record them to memory or speed up the ID process.

Note: the amount of time it takes this tool to determine a signal type is directly based on your processor's speed and on-board memory. Other users have told me that it took up to five minutes for this process to be completed because of the slower speed of their computer's processor and/or lack of RAM.

On Decoding

So far, I have attempted not to compare the W41PC to any other decoders. But when it comes to the decoding of signals, I need to have some benchmark with which to tell you, the readers of this review, how good the W41PC is (or bad depending on your point of view). In the this case, the benchmark I used was the Hoka Code-3/30.

Let me start with the v.h.f. modes. Due to where I reside, I could only receive the following signals: ACARS MPT-1327 POCSAG Packet 1200.

The W41PC decoded each of these quite well. I was especially impressed with the POCSAG and MPT-1327 modules. The W41PC out-performed the Code3/30 on both of these.

I found the Code-30 to be better at decoding the ACARS and 1200 bd Packet but only by a few garbled characters here and there. I have also been told that the W41PC decodes the GOLAY mode nicely (by another W41PC user).

On the h.f. side, I am going to make a generalisation about the capabilities of the W41PC (mainly because I do not want to go through every mode and how well/poor it decoded them). The generalisation is this: the W41PC was every bit as capable as the Code-3, but not as capable as the Code-30.

As I said this is a **generalisation**! I have not actually had the time (or signals) to test each and every mode available to the W41PC. Instead I found that the DSP/MS demodulators on the W41PC's board were more susceptible to noise/distortion than the Code-30's matched (FEK) filters.

This was especially true with RTTY, SITOR-A, and FEC-A. A 'hit' of a few dBs (10+) would cause the W41PC to lose those characters that were transmitted during it. The Code-30 would occasionally lose a few characters, but for the most part outperformed the W41PC in a noisy and distorted environment.

I would say that the W41PC, in general, did not handle noise and distortion as well as the Code-30 (no matter what system was being decoded). When the incoming signal was 5 by 5 the W41PC did very well - I had no complaints.

Now I should point out that the W41PC did **outperform** the Code-30 in two areas: FAX and c.w. Hands down, if you are a lover of h.f. FAXes, you will enjoy the W41PC. Once all of the parameters are set, the FAX module will continue decoding until you stop the program.

You could easily decode dozens of high-quality FAXes due to the flexibility of the software. It was also very easy to save these FAXes for later viewing. On c.w., the W41PC copied the code only as good as the Code-30 - but it does have one very useful feature: it has an auto-speed setting that follows changes in speed.

For anyone who likes to listen to the various Russian users of c.w. this is a boon! You do not need to continuously monitor the speed of the c.w. transmission -the W41PC does it for you.

Wrap-Up

All in all the W41PC is a very able decoder. It can decode almost every non-encrypted signal found in the h.f.! And the developers are working hard to make sure that they keep on the cutting edge of decoding technology.

There several h.f./v.h.f./u.h.f. modes that can only be decoded using the W41PC (albeit they are quite rare). The W41PC also incorporates some very good analysis features. I am however forced to point out that the main failing of the W41PC is it's lack of 'bit-level' analysis features.

For any 'die-hard' analysts out there, I would say look seriously at the Hoka Code-3/30 before you decide to purchase a W41PC. They are both SUPERIOR products in the analysis department. And the Code-30 outperforms the W41PC in most decode modes.

For those 'die-hard' decode types, I would say take a good look at the W41PC before you decide to buy another product. With its vast range of decode modules for h.f./v.h.f./u.h.f. systems it may be worth your hard saved money.

DECODE SPECIAL...DECODE SPECIAL...DECODE SPECIAL...DECODE SPECIAL...DECODE

Fig. 5: This shot shows the Code Analysis module after it has successfully determined the incoming signal to be a 50 baud RTTY.

4

SPECI

ECODE

AL

SPECI

DECODE

SPECIA

DECODE

SPECIAL ...

ECODE

ECL

되

DECOD

SPECIAL

ECODE

SPECIAL...DECODE SPECIAL...DECODE SPECIAL...DECODE SPECIAL...DECODE SPECIAL...

In the end, the W41PC is a double edged sword: it is expensive but it has potential. At \$4000 USD it is \$1500 more than a Hoka Code-30 and much much more expensive than anything less. On the other hand, it is relatively inexpensive compared to 'professional grade' products such as the 'ELVIRA' system from Applied Signal Technology (\$10000+ USD).

So what makes a very happy Code-30 user buy a WAVECOM W41PC (besides the fact that I did not need another Code-30)? Potential! The W41PC board is cutting edge technology.

It certainly has the potential to become the successor to the Code-30 within the next two years. That coupled with the capability to control up to 8 W41PC cards in one Win-NT Pentium computer gives users an unprecedented flexibility. The designers at WAVECOM have some really **big** ideas for this, their mainstream flagship product.

The following modes will be added as soon as possible: FELDHELL, SSTV and BULG-ASCII (this would be cool!!!)

Modes that are being discussed: PACTOR-II, HF-ACARS, ALIS-II, CIS-36, FLEX, FAX G2/G3 (HRPT signal, 2048 pixels/line), CALSEL, CODAN and TETRA.

It is planned to add following analysis tools for the h.f. modes: 3D-Waterfall, Oscilloscope, Autocorrelation, FSK Signal Analysis, MFSK Signal Analysis, Bit Analysis, Bit Analysis F7B, Bit Length and Raw FSK Data.

And following tools for the v.h.f./u.h.f. modes: 3D-Waterfall, Oscilloscope, Autocorrelation, FSK Signal Analysis direct, FSK Signal Analysis indirect, Code Analysis direct, Code Analysis indirect, Bit Analysis and SELCAL Analysis.

Another analysis tool planned: Eye diagram (vector-scope).

Planned Miscellaneous features: Remote control for shoc's RadioManager, Alphabets such as Cyrillic (TASS, ITA-2 3rd Shift), Greek, Arabic, (ATU-80), and Hebrew, The online help is nearly ready, Export option to give customers the ability to edit stored data.

As you can see by this list, WAVECOM has a lot planned for this decoder. Readers of this article should understand that the above bulleted items **are not available** at this time! Some of these are going to be released in a new software build this spring, others may never see the light of day.

I hope this article has been informative, and I would like to hear from readers out there on it's contents.

New items for Version 4.10 of the W41PC software

July saw the first new release of the W41PC software in seven months, here's what is new:

Alarm Monitor

Most hobbyists that have used a decoder have wanted the capability to monitor incoming text for items of interest, be that a string of RY's or a keyword. This capability is now available for the W41PC through the implementation of an 'Alarm Monitor'.

The Alarm Monitor allows you to input up to TEN 'alarm strings' such as 'ZCZC' or 'cq cq cq'. When the string is "seen" in the text of the decode output, an alarm pops-up alerting you to it (along with all text on that line of the output). You can also tell the Alarm Monitor to play a favourite .WAV file whenever the text string alarms.

The alarms, or the entire decode session, can be saved to a text file for later viewing. The Alarm Monitor also works with the Server Control feature, from any other card connected to the 'network' (network being all those cards connected to any computers on your LAN).

Server Control

The Server Control application monitors all W41PC connections to the computer that houses the card(s). This computer is known as 'the server'.

The server manages the W41PC cards, and all connections made to those card(s). The server control application must be started before any W41PC card can be used on the server.

As far as I could tell, this application is intended for use by those individuals that own two or more W41PC cards installed in the same computer (obviously, most amateurs will not have more than one card, so I don't quite understand its inclusion in this software build).

New 'Alphabets'

The following 'alphabets' are now available:ITA-1 Latin3rd-Shift ofITA-2 Latin3rd-Shift ofITA-2 TransparentArabic-BaITA-3 LatinArabic-BaTASS CyrillicHebrewITA-2 CyrillicHebrew

3rd-Shift Cyrillic 3rd-Shift Greek Arabic-Baghdad-70 Arabic-Baghdad-80 (ATU-80) Hebrew

The last item included with the new software was a standard *Win-95* help file for the W41PC hardware/software. This file was quite in-depth, and contained almost all of the information that was contained in the previous version of the hard-copy W41PC manual.

You can visit the Wavecom site at:

http://www.wavecom.ch/

You will find tech specs and other W41PC info at their site.


Or, try the Klingenfuss Publications site:

http://ourworld.compuserve.com/homepages/klingenfuss/wavecom.htm

Lastly let me say that these observations are strictly **mine**! All of them or none of them may be accurate. The above article is for informational purposes only and if you are seriously considering purchasing the W41PC, you should chat with other users and the folks at WAVECOM for more information. Have a spin and remember to keep your grin!

	and we'll show you how to make a 12-month year grou
hobby alive Sign up fo thre	tant ingredient in the formula - without you there is no amateur radio. Together are a winning combination and will ensure that amateur radio continues to the and grow into the next millennium. We put you, the radio amateur and short wave listener first - help us to fight you ect your amateur radio bands, and keep this
Fax: 01707 I would like Name	iociety of Great Britain, Lambda House, Cranborne Road, Potters Bar, Herts EN6 3JE. Tel: 01707 659015, 645105. Web: www.rsgb.org. E-mail: Sales@rsgb.org.uk to join the RSGB. My payment for £36 is enclosed with this form (Over 65 years of age - £27). Callsign (if licensed)
Fax: 01707 I would like Name	bociety of Great Britain, Lambda House, Cranborne Road, Potters Bar, Herts EN6 3JE. Tel: 01707 659015, 645105. Web: www.rsgb.org. E-mail: Sales@rsgb.org.uk to join the RSGB. My payment for £36 is enclosed with this form (Over 65 years of age - £27).
Fax: 01707 I would like Name	Society of Great Britain, Lambda House, Cranborne Road, Potters Bar, Herts EN6 3JE. Tel: 01707 659015, 645105. Web: www.rsgb.org. E-mail: Sales@rsgb.org.uk to join the RSGB. My payment for £36 is enclosed with this form (Over 65 years of age - £27). Callsign (if licensed) Post/Zip Code: Number:





REGULAR

FERTURE

NEHIS

BROADCAST PROJECT

SPECIAL

COMPETITION

Short Wave Communications is a compact self covered book containing international frequency listings for aviation, marine, military, government, space launches, search and rescue and much, much more. So what are you waiting for? Order your subscription today, that way you won't miss out on this offer of a free book.

Subscription Offer

OSL

REVIEW

BODHS

SUBS

PROMO

Order a one year subscription to *Short Wave Magazine* now and get a **FREE** copy of *Short Wave Communications* by Peter Rouse GU1DKD.

By subscribing to *SWM*, you also get the extra benefits of:

- Checking out the 'Trading Post' bargains first.
- Having SWM delivered direct to your door every month.
- Getting your copy before SWM goes on general sale.
- Avoiding cover price rises during the period of your subscription.
- And what's more, when you subscribe this month, you'll get a free copy of Short Wave Communications.

Offer open until 30th September 1998.

Subscription Rates (1 Year)

£30
£35
£38
£45

You can now order on-line. See **www.pwpublishing.ltd.uk/books/** for more information

TELEPHONE ORDERS TAKEN ON (01202) 659930 between the hours of 9.00am - 5.00pm. Outside these hours your order will be recorded on an answerphone

FAX ORDERS TAKEN ON (01202) 659950 Or please fill in the details ticking the relevant boxes, a photocopy will be acceptable to save you cutting your treasured copy! To: PW Publishing Ltd., FREEPOST, Arrowsmith Court, Station Approach, Broadstone, Dorset BH18 8PW.

TO TAKE ADVANTAGE OF THIS OFFER, FILL IN THE ORDER FORM OR CALL THE CREDIT CARD HOTLINE ON **1012021 659930** QUOTING **SUBS 9**.

PAYMENT DETAILS
Name
Address
Postcode
Telephone No
Please start my subscription with theissue.
l enclose cheque/PO (Payable to PW Publishing Ltd.) 🛛 🗲
Or Charge to my MasterCard/Visa/Switch/AMEX Card the amount of £
Card No.
Valid fromtoto
Signature
Issue No: Orders are normally despatched by return of post but please allow 28 days for delivery. Prices correct at time of going to press. Please note: all payments must be made in Sterling. Cash not accepted.
TELEPHONE ORDERS TAKEN ON (01202) 659930 FAX ORDERS TAKEN ON (01202) 659950

See pages 88 & 89 in this issue or visit www.pwpublishing.ltd.uk/books/ for lots more information on radio-related books.

Internet users can order on-line.

Building and Using Baluns and Ununs

The SWM **Book Store** carries a huge range of stock and delivery is usually very quick. Order your books now by 'phone, FAX, E-mail or by post.

Book

E-mail on the Internet

E-mail on the Internet has been written to help you get to grips with both E-mail and the Internet. These days you can't read a paper, listen to the

-

Internet

E-mail

radio or watch television very long before you hear or see mention of E-mails or of the Internet

Protiles

An attempt has been made not to use too much computer 'jargon' in this book, but with this subject, some is inevitable, so a glossary of terms is included, which should be used with the text where necessary. Covering everything from the history of E-mail and the Internet to downloading and installing programs, this book is a definite must for all Internet enthusiasts and potential users. £6.99.

Discover DXing!

Using equipment you already own, this book will help you learn the secrets to hearing more a.m., f.m. and TV stations. Chapters include propagation, seasonal conditions, equipment, antennas and reference materials. Read the 'best bets' for hearing all fifty states and ten countries on a.m. Other topics include obtaining QSLs, keeping a log and radio clubs. There is also a list of a.m. clear channel stations and a list of v.h.f. TV stations. So, if you would like to learn new techniques to get more from your a.m and f.m. radio, discover DXing! £7.50.

GUIDE TO -SATELLITE TV



KFYR WAPE TIKCY UHID WHOT-Kwyo

Discover

DXing!

Guide To Satellite TV - Fourth Edition

Guide To Satellite TV is a practical guide, without excessive theory or mathematics, to the installation and servicing of satellite TV receiving equipment for those professionally employed in the antenna rigging and TV trades. This fourth edition continues to meet the practical need between theoretical text book and simple installation guide.

Now fully updated, the fourth edition includes topics such as digital TV, including MPEG-2, reception requirements, LNB requirements, digital link budget extensions, a new section on squinting antennas and much more. Order your copy now for only £18 95

Building and Using Baluns

As the title suggests this book is aimed at providing a practical approach to making and using your own balanced-to-unbalanced (baluns) transformers and unbalanced-to-unbalanced (ununs). transformers. This is not primarily a 'theoretical' book (although of course theory is covered) but can be considered as a well illustrated (primarily by photographs) guide to making successful baluns and ununs

Chapters include: an introduction, when to use them, history and design, Amateur Radio use, baluns for antenna tuners, using with the G5RV antenna, the unun, introduction, use, dual ratio types, multimatch and ununs for Beverage antennas, short ground-

mounted verticals and loading coils. Altogether an interesting read which also conveys the complex nature of the devices in an effective way. Packed with ideas and practical projects. Order your copy now for £18.95

RSGB IOTA Directory & Yearbook 1998/99

If you are new to IOTA and have little idea of what it's all about, turn straight to the Directory

section starting on page 43 of this book. It will give you an insight into the Programme and answer any initial questions. By the time you have read this book from cover to cover, you will have sensed some of the mystique of islands.

Just a few of the chapters include: IOTA On The Internet, RSGB IOTA Honour Roll & Annual Listing, DXpedition Roundup, Meet The IOTA Committee and so much more that you'll just have to order the book for £8.95 and see for yourself!



Now You're Talking! All You Need To Get Your Ham Radio Technician License

This third edition of Amateur Radio's most popular study guide, published by the AREL, contains everything you need to earn your US Technician licence. Now You're Talking! will help you

select and set up radios, accessories and antennas for your amateur radio station. It will also guide you through your first contacts on all the popular operating modes, including f.m. repeaters and packet radio.

Now You're Talking! is very informative and very well put together. It's all you need to get your US licence, get on the air and get in on the fun! £15.50.







for AOR equipment

We now produce several interfaces for the AOR range of scanners. The JAV-232 opposite remains the most versatile option available offering compatibility with various receivers. However, for those looking for basic computer control without some of the features found on the JAV-232 we now offer the following:-

RS-8200

Basic computer interface for the new AR8200 housed in a DB-25 socket. Direct connection to AR8200 via the remote socket. \$39.99.

RS-8000

Basic computer interface for AR8000 housed in a DB-25 socket. Direct connection to AR8000 via the FFC socket. Supplied with two (1 spare) FFC's. \$29.99.

RS-2700

Basic computer interface for AR2700 housed in a DB-25 socket. Direct connection to AR2700 via the FFC socket. Supplied with two (1 spare) FFC's. £29.99.

Guide with Callsigns

Our 1998 VHF/UHF Airband Guide is now available. Published in July the new edition has been expanded to over 300 pages and contains invaluable information for the airband listener including over 9000 military callsigns. Ring bound for easy reference. \$12.50 including P&P.

IAV-232 Computer Interface

While the AR8000 was the main reason for us producing the JAV-232 it is now compatible with the new AR8200 together with AR2700. Icom equipment, Alinco DJ-X10, Optoelectronics Scout and any other receiver requiring a TTL interface.

- Main features Full compatible with many recivers
- Original Sumitomo Flat Flexible Cable (FFC) supplied for use with AR8000
- Robust, compact metal die cast case
- 1.0m high quality multicore cable
- Well produced instruction manual
- 6-pin Din outputs provides audio and squelch activated remote tape recording for AR8000 & AR8200
- Discriminator output when used with AR8200
- Demonstration version of various software packages included

£69.99 including VAT and delivery OS-8200 connecting lead (\$12.95) required for use with AR8200

If you would like further information please feel free to telephone, write or E-mail, it would be nice to speak with you. If you would like a catalogue would you please send a large SAE (31p). Thanks. You can E-mail via info@javiation.co.uk or visit our web pages http://www.javiation.co.uk/ for further information



ALL "MFJ" PRODUCTS ARE NEW AND HAVE OUR 12 MONTH WARRANTY



MFJ 784-B Great multi-purpose DSP filter. Works with any receiver to 16 pre-set positions. Plugs directly into the recorder out socket **OUR SPECIAL PRICE £189.00**



MFJ 959-B Provides proper impedance matching between your receiver and antenna. 20dB pre-amp. 20dB attenuator, 2 antenna and 2 receiver input. **OUR SPECIAL PRICE £79.00**



MFJ 1040-B All band pre-selector. Rejects out of band signals 1.8-54MHz. Up to 20dB gain. Connect 2 antennas plus 2 receivers. OUR SPECIAL PRICE £89.00



Balun Magnetic £19.00



GPS-III System £345.00



clock £22.00



Vectronics AT-100 Active antenna £65.00



MFJ 781 Basic DSP filter. Multimode. Suitable for all receivers or scanners. 10 presets. **OUR SPECIAL PRICE £119.00**



MFJ 1020-B Tuned indoor active antenna. Plus pre-selector. Can be used with an external antenna. Compatible with short wave receivers and scanners alike. **OUR SPECIAL PRICE £69.00**

MFJ 956

Short wave, medium wave and long wave pre-

selector tuner. Boost stations that are weak while

rejecting images, intermod, etc. Frequency

coverage 15-30MHz. OUR SPECIAL PRICE £32.00

MF.J

2-way switch £25.00

4-way switch £45.00

. •

Palstar AM-30

Active antenna

£65.00



TIMEWAVE DSP-599 ZX The "Rolls Royce" of all DSP filters. Hyper speed DSP processor. Alpha numeric display. Enhances voice data and CW. **OUR SPECIAL PRICE £299.00**



All band active antenna for short wave receivers and scanners. Covering 300kHz-100MHz. Fabulous performance at an affordable price. **OUR SPECIAL PRICE £36.00**



MFJ 1026 Eliminate interference. Exposes hidden stations. All mode operation. More effective than a noise blanker. 60dB null wipes out interference and noise. Unbelievable performance

OUR SPECIAL PRICE £125.00



OEP 400 Deskstand £10.00

Kenwood HS-5

£59.00



£17.95

Scanmaster

SGC power clear DSP + speaker £259.00

Scanmaster Stainless Discone £41.00



MFJ 462-B Multimode short wave decoder. So simple to use at a push of a button. 2 line, 16 channel display **OUR SPECIAL PRICE** £159.00

Techtovz

counter

£78.00

SP-55 £59.00

NEW PRODUCT

MFJ 1214-PC Wefax, RTTY, CW, ASCII interface. Full colour/16-grey level fax. Software included. **OUR SPECIAL PRICE £139.00**

SALES HOTLIN 01480 406770

$\star \star \star \text{USED EQUIPMENT} \star \star \star$



Yaesu FRG-8800 Plus VHF. £369.00 or 36 months @ £12.05

AOR A

CODA

ICOM

ICOM JRC N

KENW

KENW

KENW

LOWE

LOWE

LOWE REAL

REAL

ROBE

SANG

SONY

SONY

YAESI



Lowe HF-150

or 36 months @ £7.35

entry point receiver £225.00

Icom IC-R7000 Great condition, £610.00 or 36 months @ £19.92

Yaesu FRG-100

As new. 3 to choose from. £369.00 or 36 months @ £12.05

OPENING HOURS

Monday - Friday 9.00-5.00pm. Saturday 9.00-2.00pm. Closed Sundays.

WORLD-WIDE DELIVERY

Our efficient couriers ensure a guaranteed next day delivery

in the UK and a 48-hour worldwide service if required.

PART EXCHANGE We urgently require your treasured set. We buy outright for cash. Alternatively, use your old equipment as a deposit on finance for a new or

used set.

FINANCE

We now can offer you a

competitive finance package with only 10% deposit.

Multicomm 2000 is a licensed credit broker. Written quotations are available upon request.

ACCESSORIES

Here at Multicomm 2000 we also have a large selection of

books, antennas, linears, etc.

If we don't have it in stock we

can order it!

USED EQUIPMENT

We probably have the largest range of used equipment in the

country.

Most of our used equipment

carries a full 12-month

warranty and can be purchased

on finance (if required).

LARGE SHOWROOM

We have a large, modern,

showroom crammed full of

new and used equipment.

All are available for demonstration.

Callers are welcome anytime!

PRICING POLICY We source many products direct and usually offer an unmatchable price on all of our products.

Kenwood R-5000 Plus VHE. From £599.00 or 36 months @ £19.56

AOR AR7030 Short wave receiver. £599.00 or 36 months @ £19.56

12 MONTH WARRANTY ON MOST OF OUR USED EQUIPMENT

WE NEED YOUR USED EQUIPMENT **TOP PRICES PAID...GUARANTEED!!!** LET US SELL YOUR EQUIPMENT FOR YOU

SHORTWAVE RECEIVERS

R-7030	As new£550
R CR-70A	Mint£99
ICR-70E	As new£289
ICR-71E	Plus extras£499
RD-525	Great condition£599
OOD R-2000	+VHF£325
OOD R-5000	+ VHF£599
OOD R-600	Mint£190
CHF-150	Several from £220
E HF-225	Several from £269
E SX-30	Great value£49
ISTIC DX-200	Digital£149
ISTIC DX-394	As new£99
RTS ATS-817	Portable£139
EAN ATS-318	£89
AIR-7	Good condition£69
SW-100	Ex demo£139
J FRG-8800	£289

14 A.		
AOR AR3000A	As new	£525
ICOM IC-R7000	Late model	£599
ICOM IC-R1000	As new	£399
JIM SX-400	Great value	£119
REALISTIC PRO-2006	8 from	£139
REALISTIC PRO02025	Mobile	£50
REALISTIC PRO-2026	Base	£149
STANDARD AX-700 Mk	II	£325
WELZ WS-1000	Mini hand-held	£135
YUPITERU MVT-9000		£229

ACCESSORIES

DATONG FL-3	Filter£65
DAVIS PERCEPTION II	£110
HOKA CODE 3	Decoderfrom £299
JPS NTR-1	DSP£110
OPTO-SCOUT	Several from£199
YAESU FRT-V 7700	£50

FINANCE EXAMPLE

SCANNERS

AOR AR2002	Several from£129	Cash	Less	Balance	12	Total
AOR AR2800	Plus SSB£225	Price	10% deposit	for finance	months @	finance price
AOR AR3000	Several from£369	£289.00	£29.00	£260.00	£23.87	£315.44

UNIT 5-7, 86 CAMBRIDGE STREET, ST. NEOTS, CAMBS PE19 1PJ FAX: 01480 356192 SALES HOTLINE 01480 406770 EMAIL: Sales@multicomm2000.com WEBSITE: www.multicomm2000.com

Short Wave Magazine, September 1998

67



GRAHAM TANNER, 64 ATTLEE ROAD, HAYES, MIDDLESEX UB4 9JE
F-MAIL: ssb.utils@pwpublishing.ltd.uk

SSB Utilities

erry Collins from Merseyside writes with a photocopy of an article from the 1998 *Royal Air Force Yearbook*. The article is titled 'Aeronautical Rescue Co-ordination Centre' (ARCC) and it contains some interesting information regarding UK search and rescue operations and the setup at the ARCC at RAF Kinloss in Scotland. Terry suggests that it may be of interest to the large number of readers who listen to the RAF, RN and HMCG flights on 5.680MHz.

The article explains how their h.f. radio operation has a separate room with separate operators and how h.f. is considered to be a mysterious science. It also mentions that they are hoping to change to satellite communications in the future, which will allow the ARCC to send text messages to the SAR forces, and to receive near real-time position reports direct from the GPS equipment in the helicopters and other aircraft.

Personally, I think that they will never be able to do away with h.f. completely as there are times when satellite communications are not available. The article contains some impressive photographs of the equipment used on SAR missions and also some photographs of the ARCC office. If search and rescue is your thing, then I would recommend that you get a copy of this magazine from your main newsagent.

DX-394

In recent months there has been a lot of discussion and interest in the Realistic DX-394 h.f. receiver available from Tandy shops in the UK. This is a desk-top receiver with 'proper' connections for coaxial cable and twin-feeder antennas. It also features a proper tuning-knob, covers 150kHz to 30MHz, has a useful 160 memories, and a full digital display. For a more detailed explanation of the DX-394, see p26 of April *SWM*.

What makes the receiver so interesting is its low price of just £99, making it the cheapest desk-top receiver on the market-place by far. A number of people were tempted by this low price, Tandy shops up and down the country appear to have been selling-out quickly and then building up waiting-lists.

There were some thoughts that at such a low price, the receiver might be a bit deaf, or even reduced in price due to a replacement about to be announced. This was certainly not the case, as tests showed that it was at least as sensitive as receivers costing three times as much.

The technical specifications for the receiver state that it tunes in 100Hz steps, but after some serious testing it was found that the tuning step was an amazing 50Hz! Even better than some Sony models which some people considered to be the ultimate in design - at a price - and the benchmark against which other radios in this price bracket are compared.

It came to light that the UK shops had over-stocked on the DX-394, and they needed to sell lots of receivers to get their stock-levels back to a more normal level. Unfortunately, all good things must come to an end. By the time you read these words, the price will have returned to its original price, £199. If you were lucky enough to get one at the cheaper price, then you have an absolute bargain.

As a measure of how successful this receiver has become, there are now a few mode starting to appear on the Internet, and I understand that somebody is producing a web-page devoted to this receiver. All this prompted me to see what I could find on the Internet relating to this receiver.

I found a number of web-pages, but two of them seem to be the most suitable in my opinion:

http://www.rnw.nl/realradio/dx394.html contains some

technical specifications and a review of the receiver; http://support.tandy.com/support_electronics/19323.ht m is an official Tandy/Realistic page containing lots of technical information: details of how to use the receiver; assembly diagrams; and a series of simple instructions explaining how to get the best from your DX-394.

Letters

Alan Burnett-Provan from the West Midlands writes in response to the frequency questions of Mr Sillifant a few months back. Alan says that he can confirm hearing Bombay ATC - or rather Mumbai ATC, as Bombay was renamed a few years ago - on 5.652MHz operating in the AFI-3 network.

However, since Mr Sillifant reported hearing Bombay on 5.648MHz either the mystery remains, or Mr Sillifant's receiver was offfrequency. The only way to find out for sure is to spend more time listening to this frequency until you hear stations and can positively identify them.


M. Brown from Jarrow points out that Bombay is very active on 5.658MHz, and that it is most unlikely for 5.648MHz to be used for ATC purposes as it is so close to 5.649MHz in the NAT network. Our very own **Godfrey Manning** points out that 5.648MHz is not an aeronautical channel, and that it is probably a mis-print (or even a mis-logging) of 5.658MHz. I must admit that I am inclined to go with Godfrey on this one. I have heard Bombay/Mumbai many times on 5.658MHz, and I could understand if they were to make a brief transmission on the wrong frequency, but I would not expect them to control air traffic while they were off frequency.

Staying with M. Brown's letter, he says that the JGO callsign heard by **Kevin Wright** is a C-130 Hercules based at RAF Mildenhall. He says that he got his information from *Callsign 98*. Well, all that I can really comment is that I don't believe the book!

I don't want to criticise *Callsign 98* as it is very valuable, but it should not be considered the final word on the subject. Callsign books are extremely useful for giving a general idea of what has been heard, but they should not be taken as gospel. I can only suggest that you read the Introduction to *Callsign 98*.

Without knowing a lot more about the actual flight heard by Kevin Wright, it is very difficult to give an exact answer as to what was heard. However, I have personally heard many different types of aircraft flying to and from various airfields around Europe, all using different JGO callsigns, and the only common factor is that it was an American aircraft that's what the O part of the callsign signifies. I have seen and heard Air Force, Army and Navy aircraft using JGO callsigns, and it is also used by cargo aircraft, VIP aircraft and helicopters. I would treat this entry in Callsign 98 with a pinch of salt.

The DX-394 assembly drawing from the Tandy site.



		elscape: 08-394 (2	80-02240	1 1 1 1 1 1
The state of			00 02241	
	//support tandy.com/supporteleci			
rhal's New?	What's Cool? Destinations	Ret Search People	Settuare	
_				
DX-394				
(200-0224)	Catali	og Einting	Fathert Der # 19323	
11507	Cate and Management			
11284	Clash Rule Commission			
11227	Ferrers 4			
19820	Hint: and Time			
11582	Properation.			
11585	Reserver Openition			
9724	Byer that mas			
11545	Treshisheeing			
21124	Typenal Repl Usage			
1,323	Universiting The Receiver			
Exploded Virv	eschwes Line			
10-400	Detailed Party Lint			
12014	Mana Warw			
farback Be	rumant Retrieval System (898) 3	23.4586		
Burk to the	Excent Library Bane Part			

PAUL ESSERY GW3KFE, NEWTOWN, POWYS SY16 1ZZ

E-MAIL: gw3kfe@pwpublishing.ltd.uk

Amateur Bands

trange how one's attitude towards one's hobbies change with illness. During the past month Yours Truly collided with a 'bug' and the bûg won the first few rounds. 'Horizontal Polarisation' included loss of interest in the shack, and even a state of total non-interest in a newly offered book of Daily Telegraph cryptic crosswords!

However, all's well that ends well and the keyboard is active later than usual for me, but still in time - just - to meet the Gaffer's deadline,

Conditions

The way the Solar Flux has been creeping up since the Sunspot Minimum is of course encouraging and at times visible on the bands - occasional openings to DX on 50MHz for example. On the other hand, if you plot Flux against time as predicted back at the minimum, and then plot over that the figures as given every Sunday on most versions of the GB2RS news, then you have to wonder - are we going to have the predicted Big Peak or are we climbing a Little Hill and a Low Peak?

Nobody, of course, knows in advance, but it does look a bit as though this Cycle will not match the best of the post WW2 ones. This is one time, though when I hope I'm wrong!!

Equipment

The most important part is the 'nut between the ears' though advertisers seek to kid us otherwise. But it does bring up an important point. Don't be afraid to lash out on - and use! - a comfortable pair of headphones. If you've never used 'cans' before you will almost certainly find a place or two where they can be customised with some extra padding, but you will also be surprised how much easier it becomes to winkle out that weak and watery DX under the pile-up.

The reason seems to be that it shuts in all the noises we want and shuts *out* all the noises we live with, which act as un-noticed QRM. For example, as I wrote that last sentence an electric lawnmower popped up, a 'Sprinter' passed on the railway nearby, and a diesel car has parked. And I live in a **quiet** place!

Hi-Fi 'phones are probably the best choice nowadays though they are always of relatively low impedance. If your receiver instruction book says the headphone output is at high-impedance and you only have low-impedance cans, the first move is to try 'em anyway! Nine times out of ten the receiver and the 'phones will live happily.

For the tenth case, you need a matching transformer - and there are plenty of those around, though not labelled as such! The one I use is ex-junk sale. It originally came in a little black box labelled 240V in and 9V out. I cut off the mains plug first in favour of a telephone plug to fit the receiver and the 9V connector I replaced by a telephone free socket into which I plug the 'phones.

I finished off by adding a sticky label over the original so noone can make safety mistakes. Construction time, from concept to first trial - under ten minutes! Perfect it ain't, but it does the job.

Letters

Firstly, an E-mail from **Alan** which really demanded a personal reply - but alas the 'sender' line got lost - seemingly eaten by the electronics, so I hope Alan can identify himself and accept our apologies.

Basically, Alan is starting out in an amateur radio and he asks which receiver would be best from this lot: AR5000+3, lcom ICR-8500, JRC NRD-535, or JRC NRD-545. My personal suggestion is 'none of these' at this stage.

For one thing amateurs use transceivers rather than separate receiver and transmitter. Perhaps more important, everyone I've

known as correspondents to the column has shown a marked change in their amateur radio in their first year. I'd look for something cheap and cheerful in the way of a transceiver with general coverage receive, and stay with it for at least six months after first licence. Then - sit back and think what you want to do now you've tried it all!

Paul Goodhall's life in Oxford is steadily returning to normal now his XYL **Allison** is progressing well after surgery. Paul's first comment is to remark on how patchy the bands have been. As for monitoring conditions, Paul notes that local G8PX has regular weekday skeds with K1UQV, both running the same power and beams, so by listening and logging signals, Paul gets a very good idea of what things are like over this path.

Paul has a full-size G5RV and finds it a couple of 'S'-points down as compared with the report G8PX dishes out. Now, there are other factors to consider here: a) How high is G8PX's antenna, b) How high is the G5RV and c) is the G5RV's favoured direction, after allowing for the inevitable distortions caused by local buildings and terrain, looking at K1UQV?

Also of course, owning a commercial beam means keeping it up, which in turn implies planning permission for what has become a 'permanent' structure. On the other hand, a wire antenna can be *allowed* to fall down regularly to reinforce the 'temporary' idea!

Of course there are wire beams, such as the VK2ABQ which can be home-brewed at small cost, work well and can be 'allowed' to fall down now and then! Commercial beams have lossy traps, don't usually benefit from falling down and new parts cost money!

Next we come to the *Just Listening* magazine from the International Listeners Association, 1 Jersey Street, Hafod, Swansea. The ILA is not only for amateur band listeners of course - it covers the interests of anyone who uses a receiver for hobby purposes. Well worth a membership I think.

In Barnsley lives **Colin Dean**, and I'm always thankful to open his letters, because although handwritten I can always *read* them! Colin stuck to sideband, which netted him, on 7MHz: AP2KSD, A45ZN, BV2RS, EX8MLE, FM5GU, RA0WBF, TT8ZB, VK1MJ, VK4MZ, YB2PBX, YC6HDF, ZL2JR, 4L/ON4CFI, 4S7BRG and 9G1MR.

At 14MHz the scalps included BA1DU, G3KLY/MM, (the QE2 near CU2), DS5USH, DU100SAN, HL0K, HS1NGR, HS0/G4JMB, JW7VK, JW0M, S0IHA, ZD7DP, Z21CS, 3V8BB, 4K80ADR, 4S7SA, 9G1NS, 9M6AAT, 9M8HI and 9V1BG.

Another step up in frequency to 17MHz where Colin caught AP2AGJ, A61AB, BV5BG, BV7GA, CT3BM, CX3AL, DS5USH, DU5GD, FR5DX, HZ1AB, JA1-2-6-7, KP4K, TA3BN, TF/DL2NWK, TK5BF, TT8ZB, TU2WK, T77M, ZD8T, 3V8BB, 5N3BAF, 5X1T, 5Z4LL, 6W8RE, 7Q7JL, 9G1YR, 9K2HAN and 9K2ZZ. Finally 21MHz for BI4Q, HB0/DL1FDH, YB0DX, ZD7VC, 5N1SYT, 7Q7DC, 7Q7JL, 7Q7RM and 9G1BJ.

Oddments

Hrane YT1AD, has now made some 75000 contacts from 3V8BB in three years. QSLs to his home call. FR5ZU can't activate Tromelin until at least the end of the year. The Malpelo (HK0) DXpeditions is to run from September to November; on the other hand, the CY9AA operation which should have been on as I write, was cancelled.

As for the Yemen **HA5PP** was not QRV during his recent visit but did have some hopefully fruitful talks which could lead to licences. On Mauritius, we hear that **Jacky 3B8CF** is hoping to be operational on Top Band from September-ish.

That's it again. I've pruned lists drastically to get everyone a mention - sorry! As usual, letters to reach me by the first of the month, to **Box 4 Newtown SY16 122** or the E-mail address above. Thanks!

Listener Reports Wanted

GWOGHF is in Llandough, Penarth, and Brian is experimenting with 50MHz home-brew antennas, Brian is to be found on 51.510MHz most afternoons between 1400 and 1700, plus Sunday and some weekday evenings between 2030 and 2 130, and he needs reports from

listeners all of which will be acknowledged and QSLed. An amateur needs a

report that *tells* him something he wouldn't otherwise have known. In Brian's case enough reports will enable him to build up a picture of the gain and polar pattern of his new design.

A listener report to me which came from abroad, covered something like twelve hours of listening to my signals over a period of several days. Signal strength was graphed, there was a statement of how my signal compared with other UK ones, plus a nice letter and a photograph of the antenna and shack he was using. That

netted him a return card by air-mail. A few days later in came

the other sort from an address within a mile: 'You were 59+ at time X Can I see your station?' - band unspecified, frequency unspecified. That went straight in the WPB!

Space Closes In!

Karl Drage E-mailed me on his birthday and commented that conditions have been very unsettled, apart from the odd short-skip 28/24MHz logging and Sporadic-E on 50MHz. Karl's E-mail set off on June 26, and he noted the Aurora event on 24th.

Just to mention Six Metres, Karl logged 9A, 9H, CT, DL, EA, ES, EW, G, GDOTEP/P, I, IF9/I2ADN, IS0, IT9, LY, LZ, OE, OH, OH0JLQ, OH0KCE, OK, OM, OY9JD, S5, SM, SP, SP1MVA/MM in KO08CD square, T72EB/A, YL, YO, YU and Z3. BRIAN ODDY G3FEX, THREE CORNERS, MERRYFIELD WAY, STORRINGTON, WEST SUSSEX RH20 4NS

Maritime Beacons

LONG WAVE MARITIME RADIOBEACON CHART

Freq (kHz)	C/S	Station Name	Location	DXer
279.0	SI	Simiutaq	Greenland	L*
284.5	LZ	Lizard Lt	S,Comwall	B,C,E,F,G,H,I*,K,L*,M,P,R,S,T
284.5	MA	Cabo Machichaco	NE.Spain	B,F,K*,L*,M,R
284.5	PR NP	Porkkala	Finland	F*,L*,Q*,R*
285.0 286.0	TR	Nieupoort W.Pier Tuskar Rock Lt	Belgium Co.Wexford	E,F,L*,P,R A,B,E,F,G,H,K,L*,M,N,P,R,S
286.5	FI	Cala Figuera	Majorca	B*,F*,K*,L*,R
286.5	FT	Cap Ferret Lt	SW.France	B,F,K*,L*,M,R*,S*
286.5	NK	Inchkeith Lt	F of Forth	A
287.3	IB	I.Berlenga	Portugal	L*
287.5	DO	Rosedo Lt	France	B*,L*
287.5 287.5	FR	Faerder Lt LBerlenga	Norway	B*,K*,L* B*
287.5	MD	Cabo Mondego	Portugal Portugal	B,L*
288.0	HH	Hoek van Holland	Holland	F,L*,P
288.0	KL	Sklinna Lt	Norway	B*,F*,K*,L*
288.0	OH	Old Hd of Kinsale	Co.Cork	B*,H,K,M
288.5	CT	Pt de Combrit Lt	France	L*
288.5	FI	Cabo Finisterre Lt	N,W,Spain	B,L*,M
288.5 288.5	UD YM	Cabo Salou Ijmuiden Lt	S.Spain Holland	L* B,E,F,K,L*,P,Q,R
289.0	BY	Baily Lt	Co.Dublin	A,B,H,K,L*,M,N
289.5	KY	Oksoy Lt	Norway	FL*
289.5	NP	Punta Carena	Italy	E*
289,5	SN	lle de Sein NW Lt	France	B*,F,K,L*,P,R
290.0	AV	Aveiro	Portugal	1.
290.0	FD.	Fidra Lt	F of Forth	A,B*,K,M
290,5 290,5	DY SB	Duncansby Hd Lt S.Bishop Lt	NE.Scotland Pembroke	A,B A,B,E,F,G,H,J,K,L*,M,P,R,S,T
290.5	VI	Cabo Villano Lt	N.Spain	B,F*,L*,M,Q*,R*
290.5	VY .	Visby	Sweden	K*,L*
291,0	SM	Pt. St.Mathieu	France	B,D,E,F,G,H,I*,K,L*,P,R,T
291.0	SN	Cabo San Sebastian	S.Spain	B*
291.5	SU	South Rock LV	Co.Down	A,B,E,F,H,J,K,L*,M,N,P,R
291.9	LT	La Isleta	Canaries	B*
291.9	NA	Punta Lantailla Pt de la Coubre Lt	Canaries France	8*
292.0 292.0	LK MH	Mahon, Minorca	Balearic Is	L*
292.0	SJ	Souter Lt	Sunderland	A,E,H,K,L*,M,P,R
292.0	TD	Torungen Lt	Norway	L*
293.0	CP	St.Catherine's Lt	1.0.W.	B,C,D,E,F,G,H,I*,L*,P,Q,R,S,T
293.0	RN	Rhinns of Islay Lt	Is of Islay	A,B,H,K,M,N
293.0	SY	Svinoy Lt	Norway	B*,L*
293.5	RO	Cabo Silleiro Lt	N.Spain	B*,L*,R*
294.0 294.0	KU PH	Kullen High Lt Cap d'Alprech	Sweden France	B",L"
294.5	KC	#Old Hd of Kinsale	Co.Cork	B,D,E,F,G,H,I*,J,K,L*,P,Q,R,T B*
294.5	PS	#Pt.Lynas Lt	Anglesey	B,K*
295,0	SN	Sletnes Lt	Norway	B*,L*
295.5	CB	La Corbiere Lt	Jersey C.I.	B,E,F,H,I*,K,L*,P,R,T
295.5	CR	Cap Couronne	France	L*
295.5	JA	Jaroslawiec	Poland	B,F*,K*,D
295,5 296.0	RE GR	La Rochelle Goeree Lt	France Holland	B.L* E.F.K.L*,P.R
296.0	KN	Skrova Lt	Norway	B*,K*
297,0	FG	Pt de Barfleur Lt	France	B*,C,D,E,F,G,H,I*,J,K,L*,P,Q,R,S,T
297.5	MA	Mantyluoto	Finland	B*,L*
297.5	PS	Cabo Penas Lt	N.Spain	B,K*,L*,R
298,0	EL	Elbe Lt F	Germany	D
298.0 298.0	GX TA	lle de Groix Cabo Gata	France	B*,F,K*,L*,P,R,T B*,L*
298.5	RR	Round Is Lt	S.Spain Is Scilly	A,B,D,E,F,G,H,J,K,L*,M,N,P,R,S,T
299.0	AD	Ameland Lt	Holland	B,L*
299,0	BN	Les Baleines	W.France	B*,L*
299.0	0	Tarifa	S.Spain	B*
299.5	NP	Nash Pt Lt	S.Wales	B,E,F,G,H,I*,J,K,L*,P,R,S,T
299.5	SK	Skomvaer Lt, Rost	Norway	B°
299,5	VR	Utvaer Lt	Norway	A,K*,L* B*
299.5 300.0	VS CL	Vieste Lt Cloch Pt Lt	Italy W.Scotland	B*
300.0	MZ	Mizen Head	Co.Cork	B,C,F,H,K,L*,M,N*,R,S
300.0		Cap d'Antifer Lt	N.France	G,L*
300.5	KS	M.Kanin	Artic Russ	B*
300.5	KV	Nordvalen	Sweden	L*
300.5	LA	Lista	Norway	A,B*,E,F,G,H,K*,L*,Q*,R
301.0	CA	Pt de Creach	France	B,F,G,H,I*,K,N*,P,R,S,T
301.0 301.5	ER DU	Eierland Lt Dungeness Lt	Holland Kent	BL*
301.5	KD	Kinnards Hd Lt	NE.Scotland	C,E,F,G,H,I*,J,K,L*,P,Q,R,S,T A,B*
	L	Torre de Hercules	N.Spain	B*,K*,L*,M
	RB	Cherbourg Ft W Lt	France	B,C,E,F,G,H,I*,K,L*,P,Q,R,S,T
303,0	BB	Bjuroklubb Main Lt		1°
303.0	D	Rota	SW.Spain	B*,L*
303.0	FB	Flamborough Hd Lt	Yorkshire	A,B,E,F,H,I*,J,K,M,N,P,Q,R,S,T
303.0	MY	Cabo Mayor Lt	N.Spain	B*,F,K,R,T
303,0 303.4	YE VC	Ile d'Yeu Main Lt Cape St.Vincent	W.France Portugal	B*,G,I*,L*,M L*
303.4	BJ	Bjornsund Lt	Norway	A,B,F*,K*,Q*,R
		Feistein Lt	Norway	A,F,L*,R
	IA	Llanes Lt	N.Spain	B*
303,5	OR	Punta de Llobregat	S.Spain	B*,F*,R*
303,5	VL	Vlieland Lt	Holland	L*

Freq (kHz) C/S Station Name Location DXer

(KHZ)				
304,0	BR	Cap Bear	France	B*
304.0	SB	Sumburgh Hd Lt	Shetland Is	A,B*,C,E,F,K,R
304.5	GY	Castle Breakwater	Guemsey	C
	PS			-
304.5		Pt Lynas Lt	Anglesey	A,B,E,F,H,J,K,L*,M,N,P,R
305.0	FP	Fife Ness Lt	SE.Scotland	A,B*,E,H,K,M,R
305.5	AL	Pt d'Ailly Lt	France	B,C,F,G,H,K,L*,P,Q,R,S,T
305.7	DA	Dalatangi Lt	Iceland	K*
306.0	FN	Walney Is Lt	Off Lancs	B,E,F,H,J,K,L*,M,N,P,R
306.5	Н	Hel Lt	Poland	B*,F*
306.5	KL	Kolkasrags	Latvia	K*
306.5	UT			
		Utsira	Norway	A,B*,E,F,H,K,L*,M,P,R
306,5	VD	Vardo	Norway	L*
307.0	GL	Eagle Is Lt	Co.Mayo	A,B,H,K,L*,M
307.0	LE	Leba Rear	Poland	B*,0
307.5	RS	Ristna	Estonia	B*,F*,K*,Q*,R
308.0	AK	Table D'Oukacha	Morocco	B*
308.0	RC	Cabo Roca	Portugal	B*,L*,M
308.0	RD	Roches Douvres Lt	France	B.L.
308.5	NZ	St Nazaire	France	B*,F,L*,P,R*
	AL			B*
309.5		Algiers	Algeria	
309.5	BA	Punta Estaca Bares	N.Spain	B*,F*,K*,L*,M,Q*
309.5	FH	Fruholmen Lt	Norway	B*
309.5	MA	Marstein Lt	Norway	B*,F*,K,L*
309.5	PB	Portland Bill Lt	Dorset	B*,E,F,G,H,I*,K,L*,P,Q,R,S,T
310.0	*ER	Pt de Ver Lt	N.France	B*,F,G,I*,L*,P,R,S,T
310.0	IP	Capo Sandalo Lt	Sardinia	P*
310.0	KL	Kiel Lt.	Germany	0
310.5	AS	Castellon	Spain	B*
310.5	GV	Genova		B*
			Italy	
310.5	RD	Rozewie	Poland	B*
<u>311.0</u>	GD	Girdle Ness Lt	NE.Scotland	A,B,K,M
311,0	NF	N.Foreland Lt	Kent	B*,E,F,G,H,I*,J,K,L*,P,Q,R,S,T
311,5	LP	Loop Hd Lt	Co.Clare	B,H,K,M
312.0	OE	Dostende	Belgium	B*,E,F,J,K,L*,P,Q,R,T
312.0	SP	Cap Spartel	Morocco	B*,L*
312.0	UH	Eckmuhl Lt	France	B*
312.5	AK	Akmenrags	Latvia	B*.K*
312.5	BK			
	BT	Baltiysk	Russia	B*,K*,R*
312.5		Mys Taran Lt	Latvia	B*,K*,R*
312.5	CS	Calais Main Lt	France	B,F,L*,P,Q,R,T
312.5	DB	Doobskiy	Ukraine	B*
312.5	KA	Klaipeda Rear Lt	Lithuania	B*,R*
312.5	LB	Liepaja	Latvia	B*,K*,R*
312.5	VS	Cabo Estay Lt	N.Spain	J.K.L*
312.6	KB	Krautsand	Germany	B*
313.0	HA	Halten Lt	Norway	B*,L*
313.0	PA	Cabo de Palos Lt	S.Spain	B*.F*.L*.T*
313.0	TY	Tory Is Lt		
			Co.Donegal	A,B,H,K,M
313.5	BR	Cap Bear Lt	S.France	L*
314.0	HK	Hekkingen Lt	Norway	L*
314,0	PQ	Porquerolles	S.France	B*,K*,L*
314.0	VG	lle Vierge Lt	France	B,C,E,F,G,H,I*,K,L*,M,P,R,T
314,0	WU	Wustrow Lt	NE.Germany	B*
314.5	CM	Cromer Lt	Norfolk	B*,C,E,F,H,J,K,L*,P,Q,R,T
314.5	TL	Punta D.Penna	Italy	B*
315.5	ND	Nidden	Lithuania	B*
316.0	IN	Ingolfshofdhi Lt		L*
			Iceland	-
337.0	MY	Myggenaes	Faeroe Is	B*,F*,K,L*,R*
352.0	RBA	Rabat Sale	Morocco	L.
372.0	DZN	Prins Chris's Sund	Greenland	B*,K*,L*,R*
381.0	AB	Akraberg	Faeroe Is	B*,F*,K,L*,R*
404.0	NL	Nolso	Faeroe Is	B*,F*,K,L*,Q*,R*

DXers:-

(A)	Kenneth Buck, Edinburgh.
(B)	Robert Connolly, Kilkeel.
(C)	John Eaton, Woking.
(D)	Geoff Halligey, Bridgend
(E)	Brian Heath, Stapleton.
(F)	Brian Keyte, Gt.Bookham.
(G)	George Millmore, Wootton, IoW.
(H)	Albert Moore, Douglas, IoM.
(1)	Fred Pallant, Storrington.
(J)	Peter Pollard, Rugby.
(K)	Victor Robb, Belfast.
(L)	Peter Rycraft, Wickham Market.
(M)	John Stevens, Largs.
(N) (O)	Kelvin Sutherland, Anglesey.
(D) (P)	Andrew Tett, while near Hamburg, Germany. Philip Townsend, E.London.
(Q)	Eric Tubman, Whitstable.
(R)	Fred Wilmshurst, Northampton.
(S)	John Woodcock, Basingstoke.
ίT)	Ross Workman, Shoreham-by-Sea.

Note:

Entries marked # are calibration stations. Entries marked * were logged during darkness All other entries were logged during daylight or at dawn/dusk.



number of alterations to the beacon service were observed by some of the listeners who searched the band

during April, May and June. They found the Dungeness beacon (DU) on 301.5kHz instead of 300.5; Pt.Lynas (PS) on 304.5 (not 304.0); Cromer (CM) on 314.5 (not 313.5).

No trace of the Pt.Lynas calibration transmission on 294.5 was found by Albert Moore (Douglas, IoM) and Robert Connolly (Kilkeel) mentioned that he has not heard it since early April. Since the frequency of the Pt.Lynas beacon (PS) was changed the reception of Sumburgh Head (SB) on 304.0 has improved in some areas. In Edinburgh, Kenneth Buck noted it as 'a very clear signal' and it was logged for the first time by Brian Heath (Stapleton) and Brian Keyte (Gt.Bookham).

The Danish beacons at Hammerodde (MN) on 289.5; Blavandshuk (BH) 296.0; also Gedser (GR) 303.5 were reported as 'unusually absent' by Brian Keyte and Kenneth Buck was unable to find a single beacon in Sweden or Denmark during his search but he did pick up strong signals from a number of Norwegian beacons which appeared to be functioning normally.

In Rugby Peter Pollard found the longer twilight period around 2000-2100 less favourable for DXing but the sky waves from some quite distant beacons were received later by other listeners. Several DXers heard beacons they had not received before; 284.5 PR, 290.5 VI, 310.0 IP by Brian Keyte; 288.5 YM, 296.0 GR, 304.0 SB, 304.5 MY by Victor Robb (Belfast); 279.0 SI, 292.0 TO, 300.5 KV, 303.0 BB, 306.5 VD, 312.0 SP by Peter Rycraft (Wickham Market); 284.5 PR, 293.5 RO, 308.5 NZ, 312.5 BK, BT & LB by Fred Wilmshurst

(Northampton) - refer to chart for more details.

In some locations the more distant beacons were masked by local electrical interference. A buzzing noise at 33kHz intervals across the band plagued Keith Seddon in Chapel en le Frith. He traced it to an Osram EL long life lamp.

The interference started at 160kHz, peaked between 290 and 295kHz and was still audible well into the medium wave band! Despite the high level of electrical noise at his new location Kelvin Sutherland (Llangefni, Anglesey) found that he could receive some beacons - see chart. He is now giving some thought to the most suitable antenna.

The fourth edition of the LW Marine and Aero radiobeacon guide by Robert Connolly is still available. If you would like an information sheet about it write to Robert via me, enclosing an s.a.e.

Propagation Forecasts

How to use

the Propagation Charts.

The charts contain three plots. The lower dashed line represents the lowest usable frequency (LUF), or ALF (Absorption Limiting Frequency). The chances of success below this frequency are very slim.

The middle line indicates the optimum working frequency (OWF) with a 90% probability of success for the particular path and time.

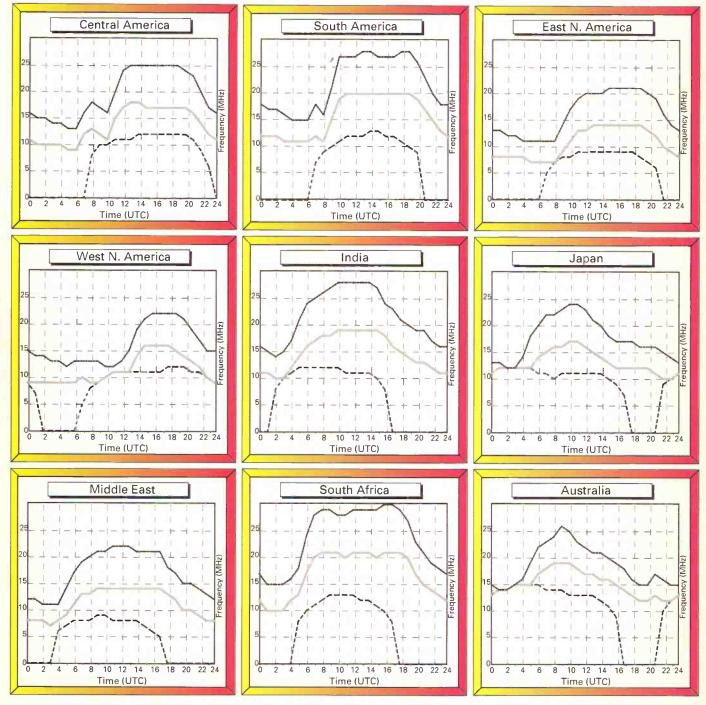
Lastly, the upper dashed line, represents the maximum usable frequency (MUF) a 50%

probability of success for the path and time. To make use of the charts you must select the chart most closely located to the region containing the station that you wish to hear. By selecting the time chosen for listening on the horizontal axis, the best frequencies for listening

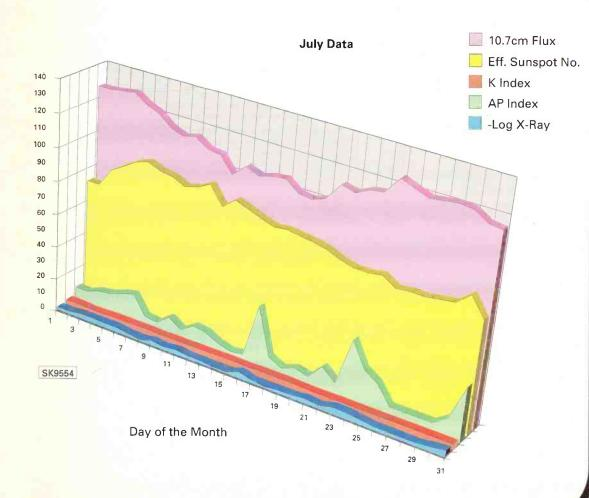
intersections of the plots against frequency. Good luck and happy listening.

can be determined by the values of the

September 1998 Circuits to London







guide chart

The 10.7cm solar radio flux is used as an indicator of the general level of solar activity. The K and AP indices are measures of geomagnetic activity. The K index ranges from zero (very quiet) to nine (severely disturbed). K values of five or greater correspond to geomagnetic storm conditions that can relate to poor propagation conditions. The AP index ranges from 0

to 400. An AP of 30 is the threshold for geomagnetic storm conditions

28.4 961

AVIATION HOBBY CENTRE **VISITOR CENTRE** MAIN TERMINAL **BIRMINGHAM** INTERNATIONAL AIRPORT B26 3Q

TEL: 0121-782 2112 FAX: 0121-782 6423

E-mail: aviation.hobby.centre@zetnet.co.uk Website: www.users.zetnet.co.uk/hobbyctr

'REACH' FOR THE SUMMIT

(The G8 Fly In At BHX) In May 1998 Birmingham hosted one of the world's most important conferences - the G8 Summit All the major world leaders attended

and this video features the NEW aircraft as they VIDEO arrived and RELEASES departed, as well as the FROM aircraft that RSVP

bought in the

necessary cars.

personnel and

equipment, the biggest

Galaxy - callsign 'Reach'

See Airforce One, IL76s,

Italian AF DC9 plus lots

more. Duration: 2 hours.

A unique video

for a unique

event £17.99

+ £1 p&p

IL96s, IL62s Japanese

Government B747s

of which being the

THE FLORIDA TAPES

Mention Florida to most people and they immediately think of Miami and Orlando. There are dozens of smaller but still very busy GA airfields, so the Fort Lauderdale and

West Palm Beach tapes have 'no frills and no commentary' just quick fire aircraft action -

they feature a good selection of airline traffic and corporate air transport in the form of biz jets and biz props.

Test your recognition skills to the limit ... £12.99 each + £1 p&p

Vol 1: Fort Lauderdale -Best of two days movements in a one

hour tape Vol 2: West Palm Beach Best of two days movements in a one hour tape

Vol 3: North Perry to Bimini in the Bahamas Returning via Fort Lauderdale North Perry to Marathon in the Kevs up North to Naples on the West Coast back across to North Perry via Alligator Alley All in a Cessna 172RG \$12.99 + \$1 p&p (1 hour)

Vol 4: North Perry upto Sebring - a visit to the Jack Brown Seaplane Base - Aerial views of Disney World - plus footage of some very sad looking aircraft damaged by the February tornados.

£12.99 +&1 p&p (1 hour)

open 7 days a week 8am - 7pm. LOOK FORWARD TO HEARING FROM YOU.

WHY NOT RING/SEND FOR OUR FREE MAIL ORDER CATALOGUE FULL OF AVIATION BOOKS, VIDEOS, SCANNERS, ANTENNAS, MAPS AND CHARTS.

UK Pocket Frequency Guide Issue 6 VHF/UHF Frequencies listed in numerical and airfield/airport order plus a lot more useful info \$3.95 + 50p p&p.

The Airband Jargon Book

Explains what exactly is being said and the instructions being given over your airband radio between ATC and the aircraft £6.95 post free.

Aviation Videos - always available - full details in catalogue

> Hong Kong '96 £16.99 + £1 p&p (2 hours)

Plane Football Crazy £16.99 +£1 p&p (2 hours)

Five Days in May £14.99 +£1 p&p (2 hours)

On The Flightdeck Volume One - £14.95 + £1 p&p (2 hours)

We accept Visa, Access, Switch, Visa Delta, Cheques, Postal Orders and Cash of course! And we are



Mastercard/Visa/Switch/Connect accepted. Orders received before 12.30pm sent same day.

PHOTAVIA PRESS RWAVES 98 !!NEW!! THE FIFTH EDITION OF THE UK'S MOST COMPREHENSIVE AND UP

TO DATE HF/VHF/UHF AVIATION FREQUENCY DIRECTORY PUBLISHED APR 98 - TEXT & MAPS HAVE BEEN FULLY UPDATED AND EXPANDED HUNDREDS OF ADDITIONS AND AMENDMENTS - ALL THE LATEST AIRBAND INFO HUNDREDS OF ADDITIONS AND AMENDMENTS - ALL THE CHEST A AND AMENDMENTS INCLUDES ALL THE PAST YEARS UHF CHANGES TO AIRFIELDS AND UKADGE(AND TOWER - APPROACH - RADAR - GROUND - AIR TO AIR - RANGES - STUDS - ATIS - GCI SQUADRON OPS - AIR REFUELLING - VOLMET - AIRLINE OPS - AFIS - AWACS AIR DEFENCE RADAR (UK/EUROPE) - GROUND OPS - AEROBATIC TEAMS - SAR UK/EUROPEAN CIVIL & MILITARY AREA RADAR - AIRFIELD STUDS (MUCH EXPANDED) SSR SQUAWK CODES - FOUR LETTER AIRFIELD CODES - UK BASED MILITARY UNITS

MAPS OF - UK TRANSMITTER SITES AND FREQUENCIES - MILITARY TACAN ROUTES LOW ALTITUDE & AIR REFUELLING AREAS - UK RADAR SECTORS AND FREQUENCIES

LOW ALTITUDE & AIR REPOLLING AREAS - UK RADAR SECTORS AND FREQUENCIES UK PRIMARY AIRWAYS AND REPORTING POINTS - UK OCEANIC ROUTES AND FREQUENCIES - SUPERSONIC ROUTES - MAJOR WORLD AIR ROUTE HF AREAS - ETC MILITARY AND CIVIL HF DIRECTORY - INCLUDES MANY DISCRETE FREQUENCIES AND CHANNEL DESIGNATORS - RAF/ROYAL NAVY - WORLDWIDE/NATO MILITARY AIR-RAMS UN - US MILITARY GLOBAL HF NET - MYSTIC STAR - US NAVY - US COAST GUARD HURRICANE HUNTERS - VOLMET - SEARCH & RESCUE - SPACE SHUTTLE - MAJOR WORLD AIR ROUTES - AIRLINE OPS - LONG DISTANCE OPERATIONS CONTROL - DOMESTIC CIVIL HF UK PRICE £8.95/EIRE & EEC £9.95 INCLUDING P&P



SORRY - NO CREDIT CARDS) CHEQUES/EUROCHEQUES/POSTAL ORDERS/PAYABLE TO: PHOTAVIA PRESS/DEPT SW - SUNRISE BREAK CHISELDON FARM - SOUTHDOWN HILL - BRIXHAM DEVON TQ5 0AE - UK Tel: 01803 855599

GODFREY MANNING G4GLM , C/O THE GODFREY MANNING AIRCRAFT MUSEUM, 63 THE DRIVE, EDGWARE, MIDDLESEX HA8 8PS

Airban

ritain's newest international airport is Sheffield (I say without risk of contradiction, I hope!). Plenty of news from here is sent by Leslie Griffiths who lives under one of the flight-paths, aircraft passing so close overhead that he can read their registrations! Once established in the circuit at 1500ft height, though, I'd expect typical light aircraft registrations to be just on the point of having become too far away to read.

If Leslie is in (or bordering) the town of Sheffield itself then I'd expect the airport to be to his east. Further east still is the M1 motorway. So, arrivals on runway 10 or departures on 28 will come overhead (unless they turn when very close to the airport).

I'm not sure what the unpublished frequency 455.225MHz is but I suspect that allocations in this part of the spectrum are for ground operations vehicles.

Likewise, 150,225MHz is outside the airband. A strange effect occurs at certain frequencies. Most radio receivers convert the incoming signal to a fixed frequency. This is known as the intermediate frequency (i.f.) and is internal to the radio set.

Usually, the listener wouldn't have to know about it. Under some conditions in which a strong signal reaches a set with poor selectivity, the signal appears at two different frequencies on the radio. It's only really transmitted on one frequency but the radio seems to receive it on a second frequency, also.

This second (non-existent) transmission is called the image, the ability of the set to avoid this effect is called image rejection. The more image rejection (specified in dB) the better. The image will always be twice the i.f. away from the real signal.

Here's an example. Sheffield is on 128.525MHz. If a radio's i.f. were 10.85MHz, then adding two times 10.85 to 128.525 would give a potential image on 150.225MHz.

When instrument approaches are being checked, a suitably-equipped calibration aircraft flies by instruments whilst its flight path is monitored from the ground. I believe this work has been put out to private contract but I imagine the state-owned HS.748s were 'donated' to the contractor as part of the deal.

I'm a tax payer, I reckon it's mine, they should have given me first refusal! Anyway, I'm not sure what the Shackleton-like aircraft was that Leslie saw as only one Lancaster now flies and I don't think any Shackletons are airworthy at present.

ACARS

Aircraft Communications Addressing and Reporting System. This is a means of sending bursts of data over v.h.f. radio, whenever the need arises. Range is an extended 'line of sight'. Often mentioned in this column, the aircraft can automatically report its takeoff time (for example) to company operations departments. Likewise, operations can send lastminute flight plan changes to the crew.

Another means of data communication, mentioned by Leslie, is secondary surveillance radar Mode S. This is in the u.h.f. spectrum. A radar pulse from the ground triggers a brief data transmission from the aircraft. Currently, Mode 3 provides a four-digit 'squawk' number and, additionally, flight level can be added in Mode 3/C.

Now, Mode S is an extension of this basic system that has not been widely adopted at ground radar installations. Far more data can be sent and potentially appear on the radar screen. However, this is unsuitable for communication with company operations as transmission is dependent on interrogation by a radar

head in the first place. Upgoing data from a company is therefore not possible.

Follow-Ups & Foul-Ups

I hope you found my article 'The Long & The Lat Of It' (July issue page 39) useful. To clear up any misunderstandings, there were three errors in the final edition. On page 42, Fig. 1, the North pole wasn't marked - but you probably guessed that it was at the top of the diagram, on the broken line, at the end opposite to the South pole.

Again, page 42, 'Longitude' second paragraph, it says: "This time, I've drawn OUT a radius..." " when it means "...I've drawn NOT a radius..." Then, page 43, second column, third line, gives an example "...with decimal minutes instead of seconds..." and the accompanying value should be E030°9.05' (the minutes symbol was missing).

Q-Codes

Back to June's 'Airband,' where I mentioned various Qcodes that designate altimeter settings. Frank Le Blancq (Jersey) provides a fuller definition of QFF.

This is, as mentioned, the QNH value corrected for temperature. As far as aviators are concerned, the error is only important in exceptionally cold conditions. For meteorological purposes, though, precision demands that this value is always the one chosen by weather forecasters. It's actually the value you see on weather chart isobars.

As far as the comparison with QNH goes, Frank explains that there is little difference at sea level. Go 4000ft up a mountain and the difference could be as much as 11hPa. Thanks for the professional meteorologist's view on this, Frank.

Quite a lot of the information in 'Airband' is not so much over-simplified as distilled. I feel that the experts among you will happily consult a reference book when wanting the fine details.

The purpose of 'Airband' is to introduce and explain technical concepts to everyone else. For example, I referred to the confusing change from mB to hPa as being a more scientific way of expressing the same thing. I didn't go into the fundamentals of SI units, although that's really what it's all about.

So, readers, are you satisfied with learning about technicalities at this level - or would you rather that 'Airband' became more akin to a textbook that appears in monthly instalments? I am always interested in your opinions, so please write in if you have any feelings on the matter. Otherwise, I'll assume I'm giving you what you want and will dish up more of the same!

More reminiscences of aircraft types that are now historic from Arthur Oglesby (Harrogate). The Swallow required full rudder on take-off to counter propeller torque. Crosswinds wouldn't have been a problem in those days as an airfield was exactly that. You could take-off in any direction you liked on the big

grass field, so putting the wind on the nose would have been easily possible.

Arthur often visits Alaska (where I suppose the fishing's good). Modern British parents are often asked by their teenage children, "May I have the car tonight?" but in Alaska (where distances are greater) the kids borrow their parents' aeroplanes!





Abbreviations

AIPA	Aeronautical
	Information
	Publication
CAA	Civil Aviation
	Authority
CD-ROM	Compact Disc
	Read Only
	Memory
dB	decibels
E	east
ft	feet
hPa	hectopascals
HS.	Hawker-
	Siddeley
kHz	kilohertz
mB	millibars
MHz	megahertz
PC	Personal
	Computer
QNH	altimeter
	pressure
	setting, reads
	height above
	sea level
SI	Système
	International <mark>e</mark>
	d'Unities
u.h.f.	ultra high
	frequency
v.h.f.	very high
	frequency

Mooney at Quiberon. Christine Mlynek.



Receiver Hardware

It is understandable that **Kevin Hughes** (Tamworth) would worry over future receivers. The present civil v.h.f. communications airband is spaced at 25kHz intervals but plans are imminent for reducing this to 8.33kHz. I suspect that the authorities would find this cost-effective as only certain ground equipment would need to change. Unfortunately, other purchasers (including the airlines) don't agree as they need full airborne capability.

In fact, only certain airways (*en-route*) frequencies will be affected, there does not appear to be any plan to put local aerodromes on the newly-created channels. The final decision does not yet appear to have been made, but the authorities rarely change their minds!

Software Review

NavBox *QuickPlan* will prepare professional-looking flight plans on a reasonably fast PC compatible machine. On the screen is displayed a map of your chosen part of Europe with various scales selectable. Coastlines, international airspace boundaries and latitude/longitude lines are shown.

Your position is a mouse-controlled cursor. In addition, a menu chooses whether or not you show beacons, airports, etc. Reporting points only appear at airway intersections but you can define your own and even name them. Disappointingly, the name of your own point will not display on the map.

Having read my article on lat/long (as mentioned above) you'll now find it easy to navigate round the map. If you position the cursor over, say, an aerodrome, it tells you - and even the frequencies are listed.

It prints a detailed flight plan but the map has first to be transferred to the *Paint* package (part of *Windows95*) before printing is possible. On a reasonable system, it didn't take too long to draw the map on-screen and with a 233MHz processor it's obviously quite fast. A proprietary package did not report any virus on the single CD-ROM on which the software is supplied. Two floppies are apparently offered as an alternative.

Special offer copies at an air rally cost £10 but I suggest you write for the latest price (including postage) to: NavBox, 133 Lovibonds Avenue, Locksbottom, Kent BR6 8EN.

Frequency & Operational News

From Martin Sutton (CAA) come the AIP amendments.

Aerodromes first. Manchester Radar 118.575MHz is not really new, it's the old Arrivals frequency upgraded to a radar service. Airways next. London

Airways 129.6 is replaced by 127.825MHz, affecting a number of lower, upper and conditional routes. More details will be printed if anyone insists. UR123 from abeam Lambourne to Clacton is on 133.45 and UR126 is on 118.475MHz.

Reporting points. West of Orkney, helicopter routes X and

Y lose ANTON and TIGGY, replaced by nearby SODKI and MADOX respectively. Follow UR23 well to the east of Edinburgh, out into the North Sea, where you will find points CUTEL and GIRDO; now FILET has been inserted between them.

All letters received up to July 8 have been answered. The next two deadlines (for topical information) are September 7 and October 5. Replies always appear in this column and it is regretted that **no** direct correspondence is possible.





DHC-1 Chipmunk. Christine Mlynek.



PETER BOND c/o EDITORIAL OFFICES, BROADSTONE E-MAIL: milair@pwpublishing.ltd.uk

MilAir

wo letters arrived within a couple of days of each other regarding two flights of four aircraft seen and heard on June 5th. Martin in Norwich and Adrian from Woodstock near Oxford, both noted these aircraft and have both asked me to check with our readers to see if anyone can supply any further information.

Mystery Flight?

The two flights entered UK airspace via reporting point MC6 in the North Sea and then followed Military Tacan Route 1, (TR1), across the UK via reporting points, Coltishall, Mildenhall, Brize Norton, Yeovilton and Lands End. The callsigns were **PROTON 11 to 14** and **PROTON 21 to 24**. Both of my correspondents concluded that the first flight had an American pilot but the second flight was lead by a pilot with a European accent possibly German or from one of the former eastern block countries?

The aircraft were at Flight Level 330 until just before Yeovilton, they then descended to FL250 to meet up with a tanker in Air Refuelling Area 7, (AARA7). They used standard London Military frequencies across the country and were on 262.975 when they descended at Yeovilton, they then made one check in call on 240.4, (which is a known Air Refuelling frequency), and then the lead aircraft said, "Go refuelling channel 2" Adrian, who was at Brize Norton at the time, says he scanned through all of the well-known air refuelling frequencies for some time but heard no further calls and did not hear any call whatsoever from the tanker. After about twenty minutes the aircraft returned to 262.975 and continued their journey out past Lands End. They then went onto h.f. with Shanwick Control, but Adrian could not follow them any further as he did not have an h.f. capable radio with him.

The most interesting piece of information came from Adrian's letter, he missed the first flight because of cloud but he got a good look at the second flight of four aircraft. To use his own words, "I have been an enthusiast for thirteen years and I like to think that my aircraft recognition is quite good, consequently I am confident that the second flight were Mig 29s, they were light in colour, possibly white rather than grey". If this ties in with the pilots accent perhaps they could be Czech or Slovak Air Force? The first flight with the US pilot remain unidentified - Any ideas anyone?

Fairford B-1B Deployment

An E-mail from **Steve** gives details of the B-1B deployment to RAF Fairford. Six aircraft from the 7th Bomb Wing have been operating from the Gloucestershire airfield during June, callsigns noted have been **DARK** and **BONE**. A 7th BW operations frequency, callsign 'Bone Ops' has been noted on **282.85**. A second anonymous correspondent also noted a second operations frequency of **337.25**, can anyone else confirm this?

Mildenhall Air Fete

Rarely does a month go by without some information arriving appertaining to Mildenhall, this month was no exception with six separate letters and E-mails. I missed the show this year for the first time since the mid seventies, but judging by your comments I may not have missed too much. The overall tone of the letters I have received was that apart from a couple of star items most of you were rather disappointed with the show compared to previous years. It seems that even some of the more interesting aircraft were left on the South side of the airfield when there was plenty of room to put them in the static on the North side! The United States Air Force were noticeable by their absence, who would have dreamt of a Mildenhall show without a KC-10A or a B-52H?

A few callsigns of interest that were noted: VMFA-321 FA-18A **COMBAT 31 & 32**, 81st FS A-10A **ATILLA 01**, 4th SOS AC-130U **SPOOK**, 53rd WRS WC-130H **TEAL**, 412th TW NC-141A **ARRIS** and R. Netherlands Air Force 298 Sqn CH-47D **OMEGA**.

One new frequency was noted, with some visiting aircraft calling SCORPION OPS on 362.55 with maintenance reports. Is this a new frequency for Mildenhall or as a friend has suggested that it was in temporary use during a recent exercise?

Military Antennas (New)

In response to a request from a reader for sources of military airband antennas, I am in debt to Rob Smith who is the Sales Manager of **Racal Antennas**. Rob has kindly sent me details of their current range of antennas, which includes two specifically designed for military v.h.f. and u.h.f. airband use. Racal originally produced a combined v.h.f./u.h.f. discone, but about five years ago to give better water-proofing, less corrosion and fewer electrical faults they produced two new antennas dedicated to each of the v.h.f. and u.h.f. airbands.

Racal RA957: The v.h.f. antenna, the RA957 is a folded monopole, Omnidirectional antenna with $3\lambda/4$ radial elements and a frequency range of 115 -150MHz. It uses an N-Type connector and is 950mm tall by 500mm wide, the weight is 3.5kg.

Racal RA978: The **u.h.f.** antenna, the RA978 is also a folded monopole, vertically polarised Omnidirectional antenna, which has a frequency range of 220 - 400MHz. It is 600mm tall by 600mm wide and weighs 4kg.

These antennas are available new from Racal Antennas, but as with any quality item they are not cheap. The v.h.f. antenna - RA957 is £410.50 and the u.h.f. antenna - RA978 is £357.20, both prices include VAT. These prices may seem high but it should be remembered that these antennas are both built to very high military specifications and are designed to withstand just about anything the elements can throw at them.

As each year passes by, we seem to be having more and more violent storms in the UK with the inevitable damage to roof-top equipment. These Racal antennas will by far exceed the life span of the average £60 aluminium discone. As a consequence, the dedicated airband listener should seriously consider the long-term financial outlay for such a robust antenna.

For further information, any reader with a **serious interest** in these two antennas should contact Racal at the following address:

Mr. R. Smith, Sales Manager, Racal Antennas Ltd., First Avenue, Millbrook Trading Estate, Southampton, Hants SO15 OLJ. Tel: (01703) 705705. Thanks again for the information Rob.



The u.h.f. RA978 antenna



The RA957 v.h.f. antenna

Military Antennas (Used)

Staying with the subject a reader from Sheffield recently visited the **Elveston Castle Rally** where he bought an ex-MOD antenna which was described as having a range of 25 - 1200MHz. It came complete with brackets and fittings and he describes it as "a collinear antenna about one metre in length" - The cost was £10. He reports that it works well on the airbands, so much so that it out performed his discone. Unfortunately, he does not know the name of the company he bought

or the company he bought it from. Can anyone who helped organise or visited this rally, identify the company in question who

sells this ex-MOD equipment?

ROGER BUNNEY, 35 GRAYLING MEAD, FISHLAKE, ROMSEY, HANTS SO51 7RU

Satellite TV News

atellite zapping football fans have experienced the year of their lives with World Cup football across the satellite belt, both analogue and digital continuing on from through June into July - perhaps diluting the usual June offerings of Wimbledon tennis and providing for many, signals from the new Intelsat 801 @ 31.5°W.

If you're not a sports fan then there's been plenty to check out though, for example the Rolling Stones 1st stop on their 'Bridges to Babylon' European tour at the Zeppelin Field, Nuremberg, Germany, evening of June 13th. *Intelsat K* carried an evening live broadcast from the concert venue showing the final preparations and promotional recordings taking place. The latter recordings were played out into a live 45 minute programme that detailed the backgrounds to the group, the European tour and included two live numbers from the concert.

Unusual that the Intelsat K feed carried details that the concert offering would be distributed across Europe via Eutelsat II F2 @ 10°E - 11.633GHz horizontal, audio 6.6/7.2MHz. An interesting programme and of course in traditional analogue!

And another concert venue but less than wonderful weatherwise was Glastonbury and Monday morning 29th June found the UKI-149 SNG GMTV SNG unit offering a live report on *Intelsat K* from the Somerset festival site, shots of muddy tents, muddy event goers and more mud. The presenter commented

that June '98 wasn't the wettest June (yet!) on record as only 4in had fallen up to the 29th - June '97 held a 100 year record for precipitation.

GMTV is usually found on Intelsat K in the early UK mornings with live feeds back to the breakfast show studio, July 6/7th and our stalwart crew aboard UKI-76 are found on the roadside at Drumcree, NI, caught up in the Orangemens' march confusion, the 7th and the SNG truck was trapped within the immediate area as the deadlock resulted in local road blocks.

Backtracking to World Cup football, the USA outgoing feed June 27th via 21.5°W found the ABC-ESPN engineer clapping his hands with an overlaid caption 'Lip Sync Test'. Problems obviously that day *en-route*, to minimise vision/picture sync disturbance or loss the video path usually passes through frame stores at various points back to the distant studio centre.

Each frame store 'loses' a picture frame which on a complicated circuit might have three or four frame stores. This results in the sound arriving early, i.e. before the picture - to re-sync the base band components it's necessary to insert audio delay to match up the picture and sound once more. Digital delays are small rack mounting units with easily adjustable time delay constants. That's what the ESPN lip sync test was about.

More sabre rattling in the Yugoslavian region once more with conflict along the Albanian border, sufficient to engineer warning flights by NATO jets over the nearby towns to show their committment to use force to prevent further Albanian intrusion, pictures of the jets over-flying a local town were carried - once more on *Intelsat K* - June 15 from the Athens, Greece bureau of Reuters.

Roy Carman (Sandown, I°W) and others watched Sky News and the BBC in action June 16/17/18th ex Boston, USA and then back in the UK when Louise Woodward was released and departed the 'States for home. Sky made extensive use of *PAS-3R* @ 43°W for much of the evening and the following morning with live reports on the hour, the return found the BBC using *Telecom 2D* @ 5°W (11.606GHzV) for the Louise UK return coverage.

An interesting feed (*PAS-3R*, June 9, 12.705GHz H via New England Satellite) was seen prior to the Woodward return in which a US lawyer commented on perceived irregularities with the Woodward fighting fund, a received but forged invoice, personal use of the UK fighting fund money, etc. This was aired apparently via *Sky News*.

Bradford, and *SWM* reader **John Womersley** says that following a mention on the free-to-air horse racing for Scandinavia via *Sirius* 5°E bird the pictures were lost in encryption and now a CAM is required to resolve the digital signals (CAM = Conditional Access Module). John also answered a query 'where is the Sainsbury supermarket stores video feed carried', it's now digital on *Eutelsat II F3* @ 16°E but encrypted (more CAMS needed) at 11.128GHz horizontal.

And a tip for digital box user/readers - Associated Press TV on 13°E digital can be resolved now that PIDS are required...12.549GHz Hor/5632/3/4/ (v512/a650/f8190).

Sports - tennis, football, gold, motorsport and for **Dean Rogers**, an exciting month in Abbeywood, SE2! There was life other than football - including live golf - Womens European Tour, Evian Masters ex France carried on *Telecom* 2C, 3°E for Canal+ and Eurosport, golf too from the UK with the live British Amateur Championships from Muirfield carried again on *Telecom* 2C for the BBC for motorsport the FIA World Rally Championships live from Greece in clear PAL via *Eutelsat II F4* @ 7°E - but it was mainly World Cup football that dominated the sporting sky...

Both **John Locker** (Wirral) and Roy Carman (I°W) commented on the fantastic pictures from space with a recent *MIR/Challenger* docking mission. John accessed the weak direct feed ex *MIR* to *Altair-2* @ 16°E - 10.1830GHz which was cross strapped onto *Intelsat 705* @ 18°W in C-Band (4GHz) for onwards transmission West to NASA. Meanwhile Roy picked up the return feed ex NASA Eastbound via *Intelsat K*.

In last month's column I reported on sightings of the new Nilesat bird @ 7°W. John caught a sight of the new *THOR-3* satellite coming up from the West and on test transmissions at 11.800GHz vertical June 18th and 11.727GHz vert. By now the satellite will have located at 1°W for service into Scandinavia.

I've no idea how the Worldnet feed of the VOA-TV was received by the target audience evening of June 26th, both the Serbian offering at 2100 and the 2130hrs Bosnian programmes were of the most appalling quality, severe signal fluctuation and the picture quality itself was over-exposed, audio too was absent.

The signal was carried via *Eutelsat II F2* @ 10°E, 11.153GHz horizontal - unless the dreadful technical standards



Fig. 1: The UK SISLINK company offer OB uplinking from any remote site in Europe. Seen on *Intelsat K* @ 21.5°W.



Fig. 2: Ident caption for the American ESPN sporting network on *Intelsat K.*

were a less than subtle form of encryption...(?). Overall a busy month for traditional analogue TV by satellite.

Orbital News

December 25th last and AsiaSat-3 was an insurance loss when the Russian Proton rocket failed to orbit the HS 601HP bird correctly and it settled into a highly eliptical orbit. Hughes the manufacturers agreed with the insurers to attempt reorbiting/correction for the now named HGS-1.

May 13th and an initial trans lunar orbit was made by firing the craft's motors which put the bird on return into a satisfactory position sufficient to attempt a 2nd lunar trip and June 18th saw a final burn on its latest return and putting HGS-1 into a useable geostationary slot over the mid Pacific - though suffering a little N/S inclined orbital drift. It's capacity is now available for lease, the revenue shared between Hughes and the insurers.

The new AsiaSat-4 satellite launch is being delayed anything up to year 2000 due to the unhappy state in the Asian economy, the company reckon to maintain their operations with the existing satellites plus the replacement AsiaSat-3R.

Successful Canal+ is planning a SE Asian trip with a cooperative venture on a Taiwanese digital platform Winter '99 -Carnival Star. About 50 international and regional channels will be on offer plus the usual radio and multi-media peripherals. Mediaguard encryption will be used and at least 20 Asian companies will be making the decoder boxes.

A new animation channel 'Animax' will be launched in Japan by Sony Pictures on the SkyPerecTV digital platform. This is the largest digital TV service with nearly 700 000 subscribers and 170 TV

UKI253 SISLINK25

channels. Their rival - DirecTV - has 110 000 subscribers viewing up to 130 channels. The Antena 3

group are to offer ten TV channels and sell to any/all of the digital platforms now

covering France. Digital satellite TV in France has proved popular with nearly three million subscribers signed up for

either CanalSatellite, AB Sat or Television par Satellite - more than subscribe to cable. Over one million customers signed up for a single digital platform in 1997 with total revenue earned currently \$US250m in that same period.

Not so happy news with the

Indovison Pay-TV operation with a fall-off in subscription levels to only 600 monthly. Total customer base to date is around 37,000 and at least 450,000 are thought to be necessary for financial stability. When the service dropped B-MAC in favour of digital some 7000 didn't make the move into digitland. The UK lost it's CMT service end March but our loss is another's gain, CMT (Country Music

Television) have opened a 'customised' service across the Asia/Pacific basin region.

Reuter have announced an expansion of their news services following their unsuccessful buyout of the APTV service - which WTN bought in June. Reuters are leasing AsiaSat capacity from this Autumn

to bring a higher profile into the Asia/Australasian regions.

The Reuters Thursday only media entertainment bulletin will be increased to a daily offering, free to broadcasters until October. Also just appeared across SE Asia is the the Discovery/BBC 24 hour 'Animal Planet' channel, preceeding by a few days launch of the NBC-National Geographic Channel! 'Animal Planet' will expand covered into India early in '99

Intelsat news releases - their 805

bird launched successfully on June 18 and slotted 55.5°W and offer 'high quality multimedia services to the Americas and Europe'. A 4GHz C-Band bird it can provided EIRPs up to 40dBW allowing use of dishes down to 1.8m. The Islands of Comoros became the 143rd member of Intelsat, this is a small group in the North Mozambique Channel, a French possession with 630 000 population.

Eutelsat have detailed their new satellite SKYPLEX system of on-board multiplexing of incoming uplinked signals. This system allows up to six individual uplink signals of 6.3Mbps to be combined on board to provide a downlink of 38Mbps.

It allows direct uplinking from small sites rather than terrestrial combination of the six sources and then uplinking the total mixed signal package. Eventually bit rates down to 350Kbps will be 'Skyplexed' when Hot Bird 5 flies to 13°E this Summer.

Finally, bad news for sat-zappers even when digital reception has been sorted, Sony have introduced their twice data speed package type DSM-T1 for the uplink transmission and the DSM-R1 demodulator at the downlink receiver allowing double speed transmission/reception-of data/picture and saving transponder rental charges.

Fig. 3: Local station **KAMU-TV** gets involved with a corporate TV operating in Texas.

TV



KAMU

E 900324

GOODNIGHT

SW Mileronet and GMTV

irom Texas A&M University

Fig. 4: Many foreign broadcasters took their own equipment into France for the World Cup to complete picture editing, etc.

THE ROLLING STONES live from Nürnberg

Fig. 5: The Rolling Stones **Bridges to Babylon' tour** hits the road in Germany.

Fig. 9 Fig. 6: Renewed interest in Woodward Case took SNGS back to Elton.

ENGLISH HOTEL

Fig. 8.

Fig. 7

Fig. 7: CNN Berlin links into CNNI each morning. Fig. 8: Word Cup edit suite for US TV on 21°W.

Fig. 9: World Cup English Hotel.

LAWRENCE HARRIS, 5 BURNHAM PARK ROAD, PEVERELL, PLYMOUTH, DEVON PL3 5QB
 E-MAIL: info.orbit@pwpublishing.ltd.uk
 WEB SITE: http://www.peverell.demon.co.uk

Info in Orbit

t seems to have been 'all change' with the WXSATS during July. NOAA-15 unexpectedly started transmitting high quality a.p.t. (low resolution) imagery, *METEOR 2-21* failed, *METEOR 3-5* resumed transmissions and *GOES-9* (an American WXSAT) showed symptoms of imminent failure. *METEOSAT-5* started unexpected WEFAX transmissions, and add the possibility of images from a new Russian RESURS satellite and we have an interesting scene!

Current WXSAT Operations

As briefly mentioned last month, the v.h.f. antenna on *NOAA-15* suddenly 'clicked' into its correct place during the early hours of 17 June, resulting in the immediate improvement of a.p.t. images. There had been some prior indications to the operations staff - who monitor the 'house-keeping' telemetry - that the antenna boom was slowly deploying. 'House-keeping' data refers to the onboard electronics and routine physical measurements of temperature. This data is incorporated into some of the telemetry.

An early start on the morning of 17th June let me receive the first *NOAA-15* pass of the morning - and left me wondering why the signal was not fading. After ten minutes it was obvious that something dramatic had happened overnight - the data was continuous and the image perfect. Subsequent passes - see **Fig. 1** - indicate the 'fix' seems permanent.

As is the case with the earlier NOAAs, NOAA-15's orbit is sun-synchronous, but the orbital plane is several degrees away from NOAA-12 so images are received in conditions of different illumination. Visible-light images from the morning passes are brighter than those from evening passes. Instances of sun glint are frequently seen in NOAA-15's images, though not so clearly in this cloud-covered example!

With three operating NOAA WXSATs, METEOR transmissions during June seemed somewhat sparse. The ageing *METEOR 2-21* failed around 24 June, after which only a token, non-a.p.t. signal could sometimes be detected as it passed over. My main WXSAT scanner ignored the non-a.p.t. *METEOR 2-21* signal - which is exactly what it is designed to do - but the general purpose scanner continued to lock on the r.f. carrier.

When possible, I operate two independent scanners, the WXSAT receiver, and one capable of tuning to a wide variety of frequencies - just for the interest of hearing satellites and their different tones.

Despite the various formal messages that are regularly issued on the Internet about METEOR operations, *METEOR 3-5* unexpectedly resumed transmissions on 10 July.

I logged a low elevation easterly transmission at 1308UTC, followed by later passes. **Figure 2** was received using 'software synchronisation' in which the software looks for the black-white bars to form an edge of the image.

By early July, *METEOR 3-5*'s orbital plane had moved away from the 'twilight zone' (sunrisesunset line) and is now in full solar illumination except when it passes into night. By mid-September it will have precessed towards the following terminator so we might then see the next 'switch-off'. It is possible that the WXSAT might have failed before that.

New RESURS Satellite

A new RESURS satellite has been launched. Signals can be heard on 137.25MHz but so far they are not a.p.t.

GOES-8 live images in Plymouth (and elsewhere!). I have mentioned the possibility of reception of GOES-8 telemetry from the western side of Britain. This WXSAT is positioned over the east coast of America as their 'GOESeast' satellite where - from Plymouth - it is about three degrees above the western horizon.

By carefully pointing a 45-element Yagi westwards, and then experimenting with different locations within the yard, I found a position where a fair, though noisy signal could be obtained. For this operation I had to remove the pre-amp from my METEOSAT dish for connection to the Yagi. The Yagi was then carefully rotated to maximise the signal.

A succession of *GOES-8* images were received. Like *METOSAT-7*, *GOES-8* not only transmits images from its own radiometer but also those originating from *GOES-9* (imminently *GOES-10* that is positioned further west) and several composites from the *NOAA* polar orbiting WXSATs.

Consequently, *GOES-8* images are very informative. They had a small amount of noise remaining - not unexpected because of the bushes through which the signal is being received - so a smoothing process has been used to improve image clarity.

In this GOES-8 USIR format (infra-red) image, a storm can be seen in the northern region of Oklahoma. Such severe weather frequently prompts the authorities to put the satellite into a 'super rapid scan operations' mode, in which more frequent scans of the storm region are made and quickly passed to the weather agencies and local authorities.

In this image - as with all those shown here in colour - the original scanned image is blackand-white. Colour is added by using an overlay mask and replacing the grey-scale with a colour shade, according to a predefined table. The result



Fig. 1: NOAA-15 image received at 0818UTC on 25 June.

Fig. 2: *METEOR 3-5* 1642UTC 10 July (small section of the pass),



Timestep

PROsat II is used by most leading Weather Satellite enthusiasts. They have come to rely on the vastly superior features of PROsat **II.** Features such as 1,000 frame full screen full colour animate, 3D, direct temperature readout. latitude-longitude overlays and country outlines from NOAA, and Windows export make Timestep products preferred by most serious users. All satellites are catered for including the awkward Japanese GMS and the very infrequent Soviet Okean series. All current SVGA cards are supported. NOAA images contain full resolution visible and infrared data in a stunning 2.4Mb file!

If you really are serious about Weather Satellites, phone or write us now for a colour catalogue and find out why the world's experts including Arthur C. Clarke use and recommend our equipment.



Advanced Weather Satellite users will by now have read about our new TRACK II prediction software. Full screen colour graphics and 6 simultaneous satellites are just some of the amazing features. For the ultimate in detail we offer HRPT digital systems with five 1.1km ground sensors, towns and rivers are clearly visible. For everyday use we also have the PDUS digital Meteosat system that takes 2.5km data every 30 minutes. Timestep **PDUS** colour animate is used several times a day by Anglia Television because of its very high resolution combined with spectacular colour. Forecasters will appreciate temperature calibrated 30 minute interval images.

A full range of separate Antennas, Preamplifiers, Cables, Receivers and accessories are held in stock.

Timestep

p PO Box 2001 Newmarket CB8 8QA Tel: 01440 820040 Fax: 01440 820281

England

SPECTRUM COMMUNICATIONS

Unit 6B, Poundbury West Estate, Dorchester, Dorset DT1 2PG Opening times: 9.00am - 1.00pm, 2.00pm - 5.00pm Tue-Fri, 9.00am - 1.00pm Sat. Closed Sun & Mon

WEATHER SATELLITE SYSTEM

WEATHER SATELLITE RECEIVER, 5 channel crystal controlled receiver with scan facility and effective S meter. Good immunity to adjacent channel paging interference. Monitor loudspeaker and remote switching facility. Type WSR. Boxed kit £127.40. Boxed built £184.75. Insured post £5.00.

SATELLITE ANTENNA, 2 element crossed Yagi phased for circular polarisation and beamed skywards. Ready to assemble £35.00. Postage £5.00.

COMPUTER INTERFACE Universal receive interface that works really well with all popular software for weather pictures. Type UNIFACE 1000. Boxed kit £30.00. Ready built £45.00. Postage £2.50.

SYSTEM CABLES DIN to phono for UNIFACE to receiver. DIN to 9 or 25 pin D for UNIFACE to computer. State type required when ordering. Parts £5.50. Made-up £10.00. Including postage.

JVFAX SOFTWARE A copy of the popular shareware version 7.0 or 7.1a on a 3.5" floppy disk. £2.50. Postage 50p.

COMPLETE SYSTEM as described above and including complimentary JVFAX version 7.0 or 7.1a software but not including antenna downlead, in kit form £202.90 including carriage. Ready built £285.00 including carriage.

SEND SAE FOR CATALOGUE

 TELEPHONE AND FAX (01305) 262250

 Image: Marcon

THE VINTAGE WIRELESS LISTING

Published regularly containing 100s of out of print and collectable wireless books and magazines. Vintage and valve communications receivers, valves and components for the short wave enthusiast and amateur. Send six first class starts for ward leiting or 64 femeret force litting or 650 femeret.

stamps for next listing or 44 for next four listings or 410 for next four catalogues and eight issues of "The Vintage Wireless Trader" containing our latest aquisitions and subscribers wants and sales. Published at approx six week intervals.

NEW BOOKS

Eddystone Communications Receiver Data 1950-1970. A facsimile reprint of the circuit diagrams, general description and some service notes for sets from 1950-1970. 50 pages &9.75 incl P&P.

Admiralty B40 Receiver. Contains detailed description, circuits, operating instructions, illustrations,

etc. Approx 48 large format pages. Facsimile reprint. £13.50 incl postage. R.1155 Receiver Data. Contains circuits and technical notes. 47 large format pages, facsimile reprint.

\$11.75 incl P&P.
T1154 Series Transmitter Manual. Contains circuits, technical notes and photos. 54 large format pages. Facsimile copy. \$14.75 incl P&P.

HRO Communications Receiver Data. A facsimile reprint of circuits and data for models HRO, HRO-5, HRO-5T, HRO-5R. HRO.M HRO-MX, HRO-M-RR, HRO-TM, HR-SR. 35 pages. Large format **&9.25** incl R&P.

Valve Communication Receiver Handbook. Contains circuits and technical information for valve communication receivers both commercial and of military origin. 1940s to 1960s. Incorporates a surplus/commercial cross referenced valve guide. Large format approx 100 pages. Facsimile copy. \$16.50 P&P \$2.50.

Wireless Set (Canadian) No 19 MkIII Technical Manual. Facsimile copy, contains detailed description, layouts, circuits, operating instructions, etc. 62 pages. Large format. £12.50 incl P&P.

The Ultra-Magic Deals by B F Smith. A well researched book on Ultra codebreaking operations providing a fasinating study of the technologies, personalities and politics of Britain and America's most mysterious secret - the pooling of their cryptological intelligence against Germany and Japan. Includes recently released details of Bletchley Park operations and is one of the few books published on cryptanalytic operations. 276 pages. Published at \$17.95. Our price \$11.50 P&P \$2.50.

Callers welcome to our vintage wireless shop by prior arrangement. Lots of interesting items but please telephone before visiting.

Vintage components in stock, also government surplus and valved



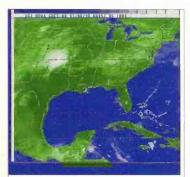


Fig. 3: *GOES-8* infra-red image 8 July at 0845UTC direct from *GOES-8*.




Fig. 4: *GOES-8* N14south-pole on 9 July composite image.




Fig. 5: GOES-9 0900UTC 10 July.

Fig. 6: *METEOSAT-5* PDUS image 9 June from Arne van Belle. is probably closer to the view that would be seen by an orbiting astronaut.

The infra-red image of the south-pole dated 9 July is a composite from a sequence of *NOAA-14* passes over that region between 2000 and 0200UTC, retransmitted from *GOES-8* - see **Fig. 4**. The format is labelled W044 and is transmitted at 0926UTC daily. Think of the potential in building a collection of these images!

I am planning on mounting the Yagi outside permanently so that I can include some *GOES-8* (and associated) images in this column occasionally.

GOES-9 Failure

In geostationary orbit above America, three WXSATs - *GOES-8*, 9 and 10 have been operating (or available). *GOES-8* is in the GOES-east position at longitude 74°, and *GOES-9* is in the GOES-west position at longitude 134°.

GOES-10 was launched last year and, after checking out, has been kept as an 'in-orbit' spare, in case of failure of either *GOES-8* or *9*. Well, it happened! On 9 July, the US Department of Commerce's National Oceanic and Atmospheric Administration announced that the *GOES-9*'s

attitude control system was near failure, and that *GOES-10* was being readied for seamless transfer of operations.

GOES-9 is nearly at the end of its design life. GOES-8 was launched over four years ago and continues to function as the GOES-east WXSAT, with no significant changes in the past 18 months.

Following the announcement of the changeover, *GOES-10* imagery is to replace that from *GOES-9*. I obtained one of the last *GOES-9* images - see **Fig. 5** - on 10 July within hours of the transfer. As mentioned before, it was obtained from *GOES-8* - not the Internet!

METEOSAT-5 WEFAX!

As part of the Indoex (Indian Ocean Experiment), the earlier *METOSAT-5* WXSAT was moved from its former position near longitude 0° (where it was once the prime *METEOSAT*), to 63° east, over the Indian Ocean. Following several weeks of slow




manoeuvring, it finally arrived in position on 18 May for a series of officially scheduled Primary Data (User) Transmissions (PDUS). Its main goals

are to assess the significance of atmospheric aerosols for global radiative studies, and to assess the

Fig. 7: *M5* Indoex 8 July 2100UTC IR1.

magnitude of solar absorption at the surface and in the troposphere, including certain cloud systems. **Figure 6** is a *METEOSAT-5* Primary Data image received by **Arne van Belle** of Holland. Arne is the Co-ordinator of Radio Observers for the Werkgroep Kunstmanen organisation, and has recently moved house.

Because of this move, and inclement weather, Arne has only been able to install a



1.2m dish for the Primary Data - hence the noise bursts seen in the image. The picture is a visiblelight, maximum resolution image from 1124UTC (slot 22) and shows a storm over eastern India.

The official line on transmissions from *METEOSAT-5* is published on the EUMETSAT web site: "Images taken by *Meteosat-5* are disseminated directly from *Meteosat-5* on channel A2 as digital formats only, according to the dissemination schedule S9807I01. 1998 onwards."

Until 6 July this 'PDUS-only' policy was evidently in force. Meanwhile, reports from people monitoring WEFAX transmissions in this region had reported that GOMS had apparently ceased regular WEFAX transmissions (on 1691.0MHz) - see GOMS section.

On 8 July Arne van Belle also received a WEFAX transmission - see **Fig. 7** - from *METEOSAT-5* labelled IR1. The land near the top left side is Madagasca.

My thanks to Arne for sending these images for inclusion here.

GOMS Operations

Those monitoring the GOMS images from *METEOSAT-7* will be aware that an image dated 22 May has been transmitted on every GOMS slot for some weeks. Being unable to receive GOMS telemetry from the western UK, I enquired and received confirmation that GOMS WEFAX has not been regularly transmitted by the satellite (also known as ELECTRO) for some time.

Checking the GOMS web site revealed that higher resolution data is still being regularly obtained - see **Fig. 8** - so I asked the EUMETSAT METEOSAT operations team for comment. They kindly replied, advising me that although the present GOMS format could not be transferred, they were investigating the situation to try to resolve the problems. "In the meantime it is our policy to disseminate the most recent transferred GOMS formats and plans to disseminate an admin message in their place has been considered not to be a viable option". My thanks to **Nicholas Coyne** for responding.

Other examples of GOMS near-real-time images can be found at the web site:

http://smis.iki.rssi.ru/data/goms/archive/

High Resolution Picture Telemetry

A number of 'Info' correspondents have acquired h.r.p.t. systems, and I am always pleased to hear about their experiences of operating such



SRC PLANETA GOMS-1 IR WO 11 JUL 1998 03:05 UT



A TRI INDO INDIAN OCEAN

precision equipment, and see their resulting images. **Roger Ray** is now running such a system from the German company SSB Electronic and sent me a selection of images - see **Fig. 9**.

To receive h.r.p.t. images, you require a tracking antenna for the 1700MHz band telemetry that has to be driven to follow the satellite across the sky, and a complete signal receiving and processing system. Roger's equipment includes a 650m dish with an active feed, driven by a KR 5600 rotator. The only problem Roger has not

yet solved is how to raise the dish on its tracking bracket - above its

current 1m height. Despite this limitation, Roger sent me half-a-dozen h.r.p.t. images, some others of which may appear in later editions of 'Info'.

Forthcoming 'WXSAT Special'

A 'WXSAT Special' is under preparation for the November edition of *Short Wave Magazine*. Currently scheduled features include reviews of both the RIG (Remote Imaging Group) receiver, and the PROscan receiver from Timestep. Other features should include a look at the next generation LRIT transmissions and h.r.p.t. systems.

Shuttle Launch Schedule

Due to the delay in the availability of the first parts of the modules for the *International Space Station*, there is a pause of a few months before the next Shuttle mission. Currently, STS-95 (*Discovery*) is expected to be launched on 29 October with the Space Hab Single Module and Spartan payloads, and STS-88 (*Endeavour*) is due up on 3 December for the first *ISS-1* (Node-1) flight.

Meanwhile, I am expanding the *Shuttle Pack* to include information on the ISS, which I know is of great interest to many 'Info' readers.

Kepler Elements - MIR and Shuttle

For a print-out of the latest WXSAT elements, *MIR*, and the Shuttle (if in orbit), send a stamped addressed envelope and secured 20p

coin or separate, extra stamp. Transmission frequencies are given for operating satellites. This data originates from NASA. During Shuttle operations I send Kepler elements by return-of-post.

l also send monthly Kepler print-outs to many people. To join the list please send a 'subscription' of £1 (secured, plus four selfaddressed, stamped envelopes) for four editions.

You can have the data as a computer disk file containing recent elements for the WXSATs, and a large file holding elements for thousands of

satellites. A print-out is included, identifying NASA catalogue numbers (for the WXSATs, Amateur Radio satellites, and others of general interest), ideal for automatic updating

of your tracking software. Please enclose 50p with your PC-formatted disk and stamped envelope.

Frequencies

NOAA-14 transmits a.p.t. on 137.62MHz. NOAA-12 (and/or NOAA-15) transmits a.p.t. on 137.50MHz. NOAAs transmit beacon data on 137.77 or 136.77MHz. METEOR 3-5 uses 137.85MHz during sunlight only.

RESURS signal on 137.23MHz to be clarified. *OKEAN-4* and *SICH-1* use 137.40MHz for short transmissions. *METEOSAT-7* (geostationary) uses 1691 and

1694.5MHz for WEFAX. *GOES-8* (where low on western horizon) uses 1691MHz for WEFAX. Fig. 8: GOMS high resolution image from 11 July 0305UTC courtesy SRC Planet-A.




Fig. 9: Sweden, NOAA-15 h.r.p.t. on 15 June from Roger Ray.

Stop Press

The new RESURS-0 1-4 satellite transmitted some a.p.t. images on Monday 13 July, of which **Fig. 10** was actually received by the RESURS team themselves. **Olga Tarakanova** of the R&D Centre ScanEx kindly sent this image from the visible-light unit on the satellite. There should be full details of the satellite available for the next issue of *SWM*.



Short Wave Magazine, September 1998

JERRY GLENWRIGHT, 23 DOWNLAND AVENUE, SOUTHWICK, WEST SUSSEX BN42 4RF E-MAIL: shackware@pwpublishing.ltd.uk

Shackware

ello and welcome to another instalment of 'ShackWare', the column that details computers (and especially the older boot-sale finds) in the shack. There's lots to cram in this time so without further ado, it's straight on to a bit of useful information to all those who previously, had no good reason to own a palmtop.

Sussex Show Time

I'm putting the finishing touches to this column having only an hour or so ago returned from the Sussex Amateur Radio and Computer show, billed as one of the largest events in the radio calendar. It certainly was well attended - the stalls were four or five deep in bodies and the aisles were full of rain-sodden enthusiasts jostling for bargains, and bargains there were by the bucketful!

Computer equipment at outrageously cheap prices (such as 486DX33 base units for just £25), receivers of all kinds from battered 2m hand-helds at under a tenner to full-blown wide-band base station sets for hundreds of pounds. A stunning bargain on the computer front was a very nice Atari ST in the Bring & Buy hall for just £7 - a shack workhorse at a remarkable price.

All in all then, another good show - though after visiting all those stalls at least twice, can you believe I wasn't able to find a cheap RTTY terminal unit such as an old Maplin TU1000 or some such - anyone able to help?

Hands On

Never mind the Morse 'fist', here's some software that will put c.w. translation right in the palm of your hand (tenuous link). PalmMorse is a simple but useful WinCE program which takes words and sentences in standard English or dots and dashes in standard Morse with a translation either way.

There's no transmission option (though that's promised for the future) but nevertheless PalmMorse is a very handy pocket translator for those of us whose skill with the dots and dashes is virtually non-existent and yet who have a need to know what it is they're listening to.

Previously, for example, when scouring the long wave section of my HF-225 for maritime beacons, each find would be followed up with some frantic scribbling and searching through tables before I could verify that what I'd found was what I thought I'd found. Now, it's a simple matter of tapping at the keyboard while I listen, then clicking on the translate button.

This is useful even for the relatively simple two-letter callsigns of the beacons, but it really comes into it's own when there's a 'sentence' or more. I'm afraid I have no author information for PalmMorse but you'll find a download link for it at Craig Peacock's Windows CE web pages (among others) www.craigtech.co.uk

Mail Bag

First on the mat this month is G D Wilson of New Basford, Nottingham who writes "I've been given an Atari 520STFM with a colour monitor and second drive. Having to take early retirement on the grounds of ill health, I would like to expand my listening and learn more about decoding. I have a DX-394 with long wire and a t.u.'

The ST is a nice computer. It's easy to use, there's plenty of soft and hardware around at bargain prices

and, while I'd always recommend a PC for those new to computers who haven't vet made a purchase (on the grounds of sheer software numbers), the soon-tobe-launched FaxCode from Dave Miller is a prime example of quality code for the data modes.

Competently written and at a more than affordable shareware price, FaxCode makes use of a simple comparator-like interface (details supplied with the software) which is a suitable build project for anyone with a soldering iron and an hour or two to spare.

Dave E-mailed me recently to say that his software is almost ready to be launched - all that has to be added is the shareware password protection. I'll publicise its arrival as soon as I'm able - which ought to make Brian Lumsden, L Warren, Peter Clifford and many other correspondents very happy men!

Another excellent source of ST software is the Walnut Creek CD-ROM available from good PD libraries (including PDSL, a regular SWM advertiser). The ROM offers almost 3000 Atari-oriented programs and you don't need a CD drive connected to the ST either. If you have access to a PC with a CD drive (is there a PC without a CD nowadays?), you can browse the ROM and off-load the files you want onto 720K 3.5in disks for use on the ST.

Next out of the hat is this exceedingly interesting letter from Tony Ward of Bridgwater, Somerset. Tony was prompted to write following the mention of David Cripps G7IDB and his natty pencil-box decode station.

Tony writes that "...mine isn't as small, but it is cheaper! I have a 286 Minisport laptop computer and a Baycom TU both of which cost £30. I use these together with an old CEPT FM Harrier 40-channel CB", and it's with this equipment Tony pursues an interesting (possibly unique, though no doubt someone out there will write and tell me differently) niche in this great s.w.l. hobby of ours. Take it away, Tony...

"The frequencies I listen to are the European packet CB frequencies located on 27.235, 27.245, 27.325 and 27.345MHz, all on f.m. and running at 1200 baud. I have monitored packet beacons containing IDs of the stations and PO box numbers and sometimes even web site addresses and BBS telephone numbers. I have QSLed a lot of these stations mainly from Germany, Denmark and Holland, but I have also monitored packets from as far afield as Switzerland and Greece too. As the sun spot cycle increases over the coming months, I'm sure to get a good collection of QSLs and I must say, the quality of the cards is very good."

Tony believes many of the stations are using Baycom modems with Graphic Packet software, vertical antennas and just 4W "...which makes it very QRP in s.w.l. terms". Tony ends "I think I've found quite a niche hobby which is very cheap to do and, as the computer software can be set to monitor with time stamps, is almost 90 per cent automatic. Hope this is interesting to your readers".

Interesting? I'm hooked! I suspect, though, that it isn't especially widespread given the hefty control of data transmissions on 11m and the reduced 'reach' of four watts, though of course some of our European neighbours are a little less concerned than our own authorities.

Interestingly, and after digging a bit deeper on the 'net', it seems that any poll carried out by UK regulating authorities on the matter, found that most CBers don't want data modes on their band. Remarkable! But perhaps it's that very lack of anything technical which attracts enthusiasts away from amateur radio and into CB in the first place?

the field of pencil box stations. The greatest problem has been finding a pocket computer capable of running the necessary software. Over the years I've experimented with whatever has been available everything from the Tandy TRS80 shirt pocket computer (essentially a calculator) to the Atari Portfolio, Poget PC, Psion Series 3 and a HP320LX WinCE machine. None, however, has been a perfect solution. David Cripps mentioned his HP200LX and this, I believed, was probably the best of the palmtops until now. On a recent trip to London, I melted my plastic purchasing on what has got to be the most remarkable 'pocket' machine ever. Toshiba's Libretto 50CT set me back around £600 (I know!) but it offers a truly competent spec. The machine has a Pentium 75MHz processor, 32Mb of RAM and an 810Mb hard drive, a 16-bit fully SoundBlaster compatible sound card, a truly usable keyboard, full compliment of standard I/O ports and, perhaps best of all, a really amazing SVGA screen, all in a package about the size of a VHS video tape. A downside of all this power is, of course, battery life, which averages around 1.5 hours, but there's an a.c. adapter shipped with the Libretto, little bigger than a box of Swan Vestas, and an optional cigarette lighter adapter for in-car use. Just drive to the top of your nearest hill with a Sony SW100 receiver, a 12V 137MHz set and fold-down crossed dipole, and the world (and upper atmosphere), shrinks before you! I'm still exploring, but there'll be updates in forthcoming instalments of 'ShackWare'. In the meantime if you happen to bump into my wife, don't tell her 'cos she hasn't seen the bill yet! Until next time, good listening

Return To Lilliput

Sorry! But the mention of

portable decoding elsewhere

on this page brings me neatly

on to a recent acquisition in

SIRS

PROMO

KEITH HAMER & GARRY SMITH, 17 COLLINGHAM GARDENS, DERBY DE22 4FS

DX Television

he lengthy reception log for June reflects the vast amount of Sporadic-E activity present every day, perhaps making it something of a record month. Many openings were established as early as 0500UTC with lengthy openings

NEWS

from Italy and the Iberian Peninsula.

REGULAR

There were noticeably fewer signals from Scandinavia, with no reports of Finland. There were many all-day openings similar to the ones which established DXers will remember from the Seventies. **Roger Bunney** (Romsey) recalls such an event when Spanish signals were pounding in.

Arabic Reception

The second-network Syrian Channel E2 transmitter has been logged several times in the United Kingdom during June. **Ian Milton** (Tyne and Wear) and **Paul Logan** (Northern Ireland) have both successfully received the station using a notch filter to remove the spread-over of signals from baby alarms and other r.f. junk operating around Channel R1. On June 2nd, Iranian TV was identified on Channels E2 and E4 in the Netherlands.

On the 3rd, between 1540 and 1620, a mystery signal was located on E2 with French sound and Arabic subtitles followed by *The American Business Programme* at 1650 in English. At 1620, a panel-game show with Arabic subtitles appeared which faded completely by 1632.

Checking out E2 at 1334 on the 19th revealed a strong Arabic caption which lasted for ten minutes before fading. Again, there was no logo but Syria is the prime suspect. It is interesting to note that the L-shape logo in the lower left of the Syrian picture is only present at certain times of the day, notably during the morning, although on the 7th it was present during the afternoon.

Mystery Stations

A second sighting of a mystery station with an oval logo in the top-left of the screen occurred on the 13th at 0820. It was first seen in May carrying Arabic programmes and is possibly the TV6 relay in Turkey. In both cases, the station was co-channelling with Serbia.

We also have an unconfirmed report of this mystery station on E4 with French sound. Talking of which, a

Channel E3 station with French audio was logged in Derby at 1052 on June 6th. Could this have been shortskip Sporadic-E from RTBF-1 Liège in Belgium perhaps?

Italian Stations

The private station 'Radio Video' (VIDEO) transmitting

just below E2 seems to come in at the drop of a hat this season, appearing with monotonous regularity in nearly every log! The Italian private station TV Napoli (M NAPOLI) on Channel A has also been a regular visitor this season sporting a distinctive large letter 'M' usually in the top-right of the picture.

On the 25th at 1921, **Peter Barber** (Coventry) noticed colour bars hastily replaced by a 'NAPOLI' caption which was manoeuvred jerkily into place as if using a home slide projector. A brand-new private station on Channel A is thought to be operating but without a logo.

TVA, another private station, which in the past

transmitted slightly higher in frequency than Channel A, seems to have disappeared, although this may have merged with, or changed its name to TV Napoli. During some of the openings, **Tim Bucknall** (Congleton) has noted several transmitter offsets, none of which are listed.

Reception Reports

The 18th was the most productive day with an opening into Italy, Corsica and Spain by 0600. By late morning, the Spanish signals receded and stations in Central and south-east Europe began to emerge.

Vince Richardson (Conwy) queried an SF-1 logo on E2 which we can confirm as originating in Switzerland from the 100kW Bantiger outlet a few kilometres east of Bern. Portugal, Germany, Czech Republic, Slovenia, Hungary (RTL KLUB) and Croatia had all been received at some stage by mid afternoon. By 1850, strong signals from Eastern Europe filled the band.

Barry Bowman (Manchester) noticed a football match with France versus Saudi Arabia on R2. A stylised logo in the topright of the picture resembling a large figure '4' turned out to be Estonian TV from Tallinn. Lithuania (LTV) and the Ukrainian 1st network, both sharing R2, were also showing the same match while over on R1, the 2nd network was presenting the news.

An increase in m.u.f. (maximum usable frequency) brought in TVM Moldova on R3 at 1950. **Simon Hockenhul!** (Bristol) logged Rumania on this frequency at 2100.

Lithuania has been well received this season, easily identified by the large interlocked LTV logo in the top-left of the picture. **John Woodcock** (Basingstoke) spotted this station broadcasting a gymnastics display on the 23rd. Peter Barber (Coventry) comments

that instead of the normal text pages on the 29th, RUV-Iceland were showing stills of part of a football stadium and scoreboard complete with animated spectators.

Peter Barclay (Sunderland) has spotted a large slanting C-shape logo on E3 during various openings. This sounds very much like Serbia, the C-shaped is actually a satellite dish. Peter says the audio channel Fig. 1: The Turkish TV-1 clock caption.


Fig. 2: The Egyptian News opening sequence used by ERTU-2.

Fig. 3: Unidentified Arabic station received on E2 in Derby on June 9th, 1998.

Fig. 4: Programme caption received from Serbia on Channel E3.

Fig. 5: Unidentified News programme on R1 with identification in the top-left of the screen.











June DXTV Log

The collective reception log for June has been supplied by Peter Barber (Coventry), Vince Richardson (Dolgarrog, Conwy); Peter Barclay (Sunderland); Simon Hockenhull (Bristol); John Woodcock (Basingstoke) and Martin Dale (Stockport). Times are in UTC.

sounds Eastern European and this tends to confirm that the country is indeed Serbia.

Exotics

According to **Pertti Salonen** (Finland), a Finnish DXer identified Kazakhstan TV on Channel R2 during June 8th. The HZ-22 (Aramco TV) E3 outlet at Dhahran, Saudi Arabia, has also been received.

We've also had an unconfirmed report of TVGE Equatorial Guinea being received on E2 in Jersey last April. This was identified at 48.2504MHz using a scanner. The 1kW transmitter sits atop a volcano south of Malabo town.

FM DX

High m.u.f.s provided
plenty of f.m. DXing
opportunities on at least
13 days. On the 17 th ,
Mike Gaskin (Cornwall)
reports a possible Canary
Islands station (R. Minuto)
on 101.40MHz. The m.u.f.
rose into the Marine band
(156-162MHz) on the 18th
and l9th.

Ben Clare (Cleveland) heard a traffic report in Italian from RAI-1 on 94.7MHz from Monte Caccia on his car radio during a recent opening.

The 11th was particularly active between 1800 and 2100UTC with wall-to-wall reception from Spain, Portugal, Italy and Morocco. Many UK stations were wiped off the band!

Service Information

Gösta van der Linden (Rotterdam, Netherlands) has sent the following updates:-

Syria: The 2nd network Channel E2 transmitter at Homs located in the north-west of the country has an e.r.p. of 80kW.

Lebanon: All the 1kW E2 relays have closed. However, there is an E3 transmitter located at Merga Yum beaming towards Beirut. Its e.r.p. is not known.

Rumania: A new TVR-1 transmitter is operating on Channel R2.

Day	Log
1	Syria (SYR-1) E2 from 0650; Spain (TVE-1) E2 and E3 from 2050; Portugal E2 and E3 from 2055.
2	Italy (RAI UNO) B at 1144; Belarus R2 with G-204 test pattern at 1145; Spain E2, E3 and E4 at 1305, also from
3	2200; Ukraine (YT-1) with striped '1' logo top-right at 1420. Italy (RAI UNO) A and B; private station (VIDEO) E2 from 0725; Ukraine YT-1 R2 and YT-2 R2 and R3; Norway
5	(NRK-1) from 0922; Lithuania (LTV) R2; Swden (SVT-1) tennis at 0925; Czech Republic (NOVA) R2 at 1050;
	Hungary (RTL KLUB) R2 at 1330; Serbia (RTS-1) at 1515; Croatia (HRT-1) E4; Unidentified Arabic signals on
	E2 from 1540; Hungary (RTL KLUB) R2; Estonia (EESTI TV) R2; Rumania (TVR-1) R2; Moldova (TVM) R2;
4	Portugal (RTP-1) E3; Russia (ORT-1) R2. Spain E2, E3 and E4 for most of the day; Portugal E3; France (Canal Plus) L3; Italy (RAI UNO) A; Italy (VIDEO) E2.
4 5	Spain E2, E3 and E4 for most of the day, Follogie E3, France (Carlar Files) E3, Italy (NAFONO) A, Italy (VIDEO) E2.
6	Germany (ARD-1) E2; Italy (RAI UNO) A; Italy (VIDEO) E2; Italy (M NAPOLI) A; Unid E3 transmitter with
	French sound at 1052.
7	Italy (RAI UNO) A; Italy (VIDEO) E2; Czech Republic (NOVA) R1; Russia (RTV) R2; Spain E3; Syria (SYR-2) E2
9	from 1252 until 1452. Italy (RAI UNO) A and B; Italy (VIDEO) E2; Norway (NRK-1) E2; Slovenia (SLO-1) E3; Hungary (RTL KLUB) R2.
10	Italy (RALUNO) A litaly (VIDEO) E2; Norway (RRK-1) E2; Stotelia (SEO-1) E3; Hungary (RTE REOB) R2; Italy (RALUNO) A; Italy (VIDEO) E2; Hungary (RTE KLUB) R2; Serbia E3.
11	Spain E2, E3 and E4 from 1745; Portugal E3 and E4 (35W relay at Valenca do Duro); f.m. band active until
	2100 with Spain, Morocco, Italy and Portugal.
12	Italy (RAI UNO) A and B; Italy (VIDEO) E2; Unidentified private station on Channel A; Corsica (Canal Plus) L2 and L4.
13	Corsica (HRT-1) E4; Turkey (possibly TV6) wit oval logo top-left from the SE at 0820; Serbia (RTS-1) E3; Slovenia (SLO-1) E3; Italy (VIDEO) E2; Italy (RAI UNO) A and B; Also unidentified private station on Channel A.
14	Spain E2 and E4; Portugal E3.
15	Italy (M NAPOLI) A; Spain E2; Norway E2; Lithuania R2.
16	Spain E2, E3 and E4; Portugal E3; Norway E4; Italy (RAI UNO) A and B; Italy (VIDEO) E2.
17 18	Italy (RAI UNO) A and B; Italy (VIDEO) E2; Italy (M NAPOLI) A; Corsica (Canal Plus) L2. Italy (RAI UNO) A and B; Italy (VIDEO) E2; Italy (M NAPOLI) A; Corsica (Canal Plus) L2; Spain E2 and E3;
10	Portugal E3; Czech Republic (NOVA0 R1; Germany E2; Switzerland (SF-1) E2; Hungary (RTL KLUB) R2;
	Slovenia E3; Croatia E4; Portugal E3 and E4; Estonia (EESTI TV) R2; Serbia E3; Moldova (TVM) R2 and R3;
	Ukraine (YT-1) R1, YT-2 R1; Lithuania (LTV) R2; Sweden E2.
19	Italy (RAI UNO) A and B; Italy (VIDEO) E2; Italy (M NAPOLI) A; Slovenia E3; Serbia E3; Corsica L2 and L4; Hungary (RTL KLUB) R2; Moldova (TVM) R2; Rumania (TVR-1) R2; Unidentified Arabic caption until 1335;
	Spain E2; Ukraine (YT- 2) R2.
20	Italy (RAI UNO) A and B; Spain E2 and E3; Portugal E2; Estonia R2.
21	Italy (RAI UNO) A and B; Italy (VIDEO) E2; Italy (M NAPOLI) A; Corsica L2; Spain E2, E3 and E4; Portugal
22	(RTP-1) E3 and E4; Portugal (RTP-2) E2.
22 23	Italy (RAI UNO) A; Italy (VIDEO) E2; Serbia E3; Spain E2, E3 and E4; Portugal E3. Italy (RAI UNO) A and B; Italy (VIDEO) E2; Italy (M NAPOLI) A; Moldova R2; Serbia E3; Hungary (RTL KLUB)
20	R2; Lithuania R2; Ukraine (YT-1) R1 and R2; Slovenia E3; Switzerland E2; Russia ORT-1) R3.
24	Spain E3; Italy (RAI UNO) A and B; Italy (VIDEO) E2.
25	Italy (RAI UNO) A and B; Italy (VIDEO) E2; Italy (M NAPOLI) A.
26	Italy (RAI UNO) A and B; Italy (VIDEO) E2; Italy (M NAPOLI) A; Spain E2 and E4; Hungary (RTL KLUB) R2; Slavenia E2; Cormony E2; Austria (ORE 1) E4; Crash Ropublic (NO)(A) E1 and E2; Portugal E2; Sorbia E2
27	Slovenia E3; Germany E2; Austria (ORF-1) E4; Czech Republic (NOVA) R1 and R2; Portugal E3; Serbia E3. Lithuania R2; Denmark (DR-TV) E3; Spain E2 and E4; Portugal E3; Belarus R2.
28	Italy (RAI UNO) A; Spain E3; Hungary (MTV-1) R1; Hungary (RTL KLUB) R2; Czech Republic (NOVA) R2.
29	Iceland (RUV) E4.
30	Spain E2, E3 and E4.
	T



Italy: Private stations 'Radio Video' (VIDEO) and 'TV Napoli' (M NAPOLI) both transmit from Monte Faito.

TV Up For Grabs

Ernie Strong (Cambridgeshire) has a Saisho CT141X portable colour receiver

for disposal, free of charge but collection preferred. It is in reasonable working order but it is possibly u.h.f. only. If anyone is interested please act now, otherwise Ernie will throw it out! Enquiries should be made via the address at the end of the column, please enclose a stamp so that your letter can be forwarded to Ernie.

Keep On Writing!

Please send your DXTV and f.m. reception reports, offscreen photos, news and information to arrive by the first of the month to:- **Garry Smith, 17 Collingham Gardens, Derby DE22 4FS**. Fig. 6: This month's 'Down Memory Lane' feature. The ETP-1 test card used in the early Eighties by Channel 4.



FOZTECH DATA COMMUNICATIONS Radio and computer specialists

117 Beaumont Rd, Plymouth PL4 9EF. Tel: (01752) 257224 Approved dealer for Icom, Kenwood, Yaesu, AOR, Yupiteru and many others. Shortwave, marine, amateur, PMR, Garmin. Suppliers of Intel, Microsoft, Creative, gigabyte motherboards and memory

We are open Mon to Sat 9am-5.30pm. Mail order (01752) 268899. Visit our web site for more info at: http://www.foztech.demon.co.uk

JAYCEE ELECTRONICS LTD 20 Woodside Way, Glenrothes, Fife, Scotland KY7 5DF

Tel: 01592 756962 • Fax No. (01592) 610451

Opening hours: Tues-Fri 9am to 5pm. Sat 9am to 4pm. Closed Sun & Mon. **KENWOOD, YAESU & ICOM APPROVED DEALERS**

A good stock of new and secondhand equipment always in stock

THE INTERNATIONAL GROUP FOR WEATHER SATELLITE ENTHUSIASTS

RIG – THE REMOTE IMAGING GROUP

RIG publishes a quarterly journal containing: Many images from space, some in colour. Orbital elements and satellite predictions. Articles about the interpretation of weather images, equipment construction and software. Helplines to advise beginners. All the news about weather satellites.

RIG supplies (to members only): receivers and hardware at a discount, shareware of relevant programs, images on disk and CD-ROM.

Send for free information pack (UK readers SAE please) to:-RIG-S5B, 34 Ellerton Road, SURBITON, Surrey KT6 7TX, UK



Hear VLF "Natural Radio" Emissions! Hear lig

emissions from high in the Earth's magnetosphe

WR-3E receiver just £95.00 + £2.50 P&P (UK) or £5 P&P (airmail) Includes receiver with telescopic whip, 90-minute demonstration cassette, manual and tips sheet. Size just 11.5 x 6.5 x 3.7cm (exleuding whip). Full spees, available.

For details send an A5 sized SAE to Simon Collings, Radio Communications Consultant 46 St. Michaels Road, Cheltenham, Gloucestershire GL51 SRR. Tel/Fax: (01242) 514429, E-mail: simon.collings@cableinet.co.uk Website: http://wkweb4.cableinet.co.uk/simon.collings VISA, MASTERCARD, EUROCARD AND DELTA CARDS ACCEPTED.

RADIO REVIEW

The in-depth 24 page magazine covering Radio Caroline, UK radio, Dutch radio, satellite radio, D.A.B., Irish radio, short wave pirate stations and more!!

For a trial six issue subscription, send £10 (all cheques payable to G. J. Baldwin). Payment by bank notes or blank uncrossed postal orders is acceptable.

Send your details and payment to P. O. Box 46, Romford RM7 8AY

LAR COMMUNICATION CENTRE ESTABLISHED 21 YEARS 12 Station Road, Crossgates, Leeds LS15 7JX Tel: 0113-232 8400 Fax: 0113-232 8401

Approved dealers for Kenwood, AOR, Icom, Yaesu and many others. We sell amateur radio equipment, scanners, shortwave receivers, antennas and over 800 accessories. Books, PW and SWM. Our after sales service is second to none.

We are open Mon to Sat 9am to 5pm We have private customer parking.

NORTHERN SHORTWAVE **CENTRE**

BLACKDYKE RD, KINGSTOWN IND EST., CARLISLE, CUMBRIA CA3 OPJ Phone/Fax: 01228 590011 David Brown G4KFN

New and used short wave receivers, scanning radios, amateur radio equipment and accessories plus books and magazines.

Short Wave Magazine, September 1998

The books listed have been selected as being of special interest to our readers. They are supplied direct to your door. Many titles are overseas in origin.

Book Store

FREE POST & PACKING ON BOOKS MARKED *

LISTENING GUIDES

Airband

ABC CIVIL AIRCRAFT MARKINGS 1998. Alan J. Wright	336 pages	£6.99
ABC MILITARY AIRCRAFT MARKINGS 1998. Alan J. Wright	192 pages	£6.99
AIR BAND RADIO HANDBOOK 6th Edition. David J. Smith.	192 pages	£9.99
AIRBAND RADIO GUIDE 3rd Edition. Graham Duke.	96 pages	£6.99
AIRCRAFT RADIO FREQUENCIES & GUIDE BOOK 2nd Edition	96 pages	£5.99
AIR TRAFFIC CONTROL 7th Edition. Graham Duke.	112 pages	£8.99
AIRWAVES 98	134 pages	£8.95
CALLSIGN 98.	156 pages	£8.95
FLIGHT ROUTINGS 1998. Williams	160 pages	£6.95
INTERNATIONAL AIR BAND RADIO HANDBOOK. David J. Smith.	192 pages	£9.99
UNDERSTANDING ACARS		
3rd Edition, Aircraft Communications Addressing and Reporting System, Ed Flynn,	80 pages	£9.95
VHF/UHF AIRBAND FREQUENCY GUIDE & CALLSIGN GUIDE		£12.50
WORLDWIDE AERONAUTICAL COMMUNICATIONS FREQUENCY DIRECTORY		
2nd Edition, Robert E. Evans.		£19.95
Detemades		
Datamodes		

FAX & RTTY WEATHER REPORTS. Philip Mitchell	88 pages	£11.50
GUIDE TO UTILITY STATIONS. 16th Edition. Joerg Klingenfuss.		£30.00
GUIDE TO WORLDWIDE WEATHERFAX SERVICES. 18th Edition		
Joerg Klingenfuss	436 pages	£23.00
WEATHER REPORTS FROM RADIO SOURCES. Philip Mitchell	32 pages	£7.50
RADIO DATA CODE MANUAL. 16th Edition. Joerg Klingenfuss	788 pages	£30.00

DXTV

DXTV FOR BEGINNERS. Simon Hamer	
GUIDE TO WORLDWIDE TV TEST CARDS	£4.95
THE FIRST 30 YEARS OF BBC-2. Keith Hamer & Garry Smith	£4.95

Frequency Guides

1998 SHORTWAVE FREQUENCY GUIDE. Joerg Klingenfuss.	584 pages	£23.00
1998 SUPER FREQUENCY LIST CD-ROM. Joerg Klingenfuss		
* NEW - ORDER NOW. FERRELL'S CONFIDENTIAL FREQUENCY LIST 11th Edition	450 pages	£19.95
PASSPORT TO WORLD BAND RADIO 1998	528 pages	£15.50
RSGB IOTA DIRECTORY & YEARBOOK 1998/9 (A4 size)	112 pages	£8.95
SHORTWAVE INTERNATIONAL FREQUENCY GUIDE	176 pages	£12.95
VHF-UHF SCANNING FREQUENCY GUIDE. Bill Laver	192 pages	£12.95
WORLD RADIO TV HANDBOOK 1998.	608 pages	£18.95

General

BUYING A USED SHORT WAVE RECEIVER 3rd Edition (Booklet). F. Osterman	23 09095	£2.95
FROM INTERNATIONAL WATERS. Mike Leonard		£20.95
GETTING ON TRACK WITH APRS. Stan Horzepa WA1LOU	165 pages	£11.50
POP WENT THE PIRATES. Keith Skues.		£15.95
*SHORT WAVE COMMUNICATIONS. Peter Rouse GU1DKD	187 pages	£4.50
SHORT WAVE RADIO LISTENING FOR BEGINNERS	174 pages	£13.95
SHORTWAVE RECEIVERS PAST & PRESENT (NEW 3rd Edition)		£25.95
SHORTWAVE LISTENER'S GUIDE. Ian Poole		£14.99
THE COMPLETE SHORT WAVE LISTENER'S HANDBOOK New 5th Edition		
Andrew Yoder.	410 pages	£19.95

Marine

DIARY OF A MARITIME RADIO OFFICER. Ross Bradshaw	230 pages	£12.95
GMDSS EDITIONS MARINE SSB OPERATION. Michael Gale.	96 pages	£11.95
GMDSS EDITIONS MARINE VHF OPERATION. Michael Gale.		£7.95
GMDSS FOR SMALL CRAFT. Alan Clemmetsen	94 pages	£11.95
SCANNING THE MARINE BANDS. F.F. O'Brian	152 pages	£ 9.50
SHORTWAVE MARITIME COMMUNICATIONS. B. E. Richardson	195 pages	£16.50
SHIP TO SHORE RADIO FREQUENCIES. Ken Davies.	95 pages	£5.99
SIMPLE GPS NAVIGATION. Mik Chinery	96 pages	£10.95

Satellite

AN INTRODUCTION TO SATELLITE COMMUNICATIONS BP326.F. A. Wilson.		£5.95
ARRL SATELLITE ANTHOLOGY 4th Edition		£9.50
NEWNES GUIDE TO SATELLITE TV. Derek Stephenson.		£18.95
NEWNES SATELLITE COMMUNICATIONS POCKET BOOK. James Wood.		£12.99
SATELLITE HANDBOOK (ARRL) New Edition		
Martin Davidoff K2UBC		£15.50
SATELLITE PROJECTS HANDBOOK. Lawrence Harris.	174 pages	£14.99
 SATELLITE TELEVISION, A layman's guide. Peter Pearson. 	73 pages	£1.00
SATELLITE TELEVISION INSTALLATION GUIDE. 5th Edition. John Breeds.	76 pages	£15.00
WEATHER SATELLITE HANDBOOK. 5th Edition. Dr Ralph E. Taggart WB8DQT		£15.50

Scanning

AN INTRODUCTION TO SCANNERS AND SCANNING BP311. I. D. Poole	£4.99
SCAN 98 (PWP)	£3.95

SCANNER BUSTERS 2. D.C. Poole	£6.00
SCANNERS 2 INTERNATIONAL. Peter Rouse GU1DKD	£10.95
SCANNERS 3 PUTTING SCANNERS INTO PRACTICE.	
4th Revision. Peter Rouse	£10.95
SCANNING SECRETS. Mark Francis	£16.95
UK SCANNING DIRECTORY, NEW 6th Edition	£18.50

AMATEUR RADIO

Amateur Television

Mike Wooding G6IQM & Trevor Brown G8CJS
SLOW SCAN TELEVISION EXPLAINED. Mike Wooding G6IQM
THE AMATEUR TV COMPENDIUM. Mike Wooding G6IQM

Antennas & Transmission Lines

25 SIMPLE AMATEUR BAND AERIALS BP125, E.M. Noll	63 pages	£1.95
25 SIMPLE INDOOR AND WINDOW AERIALS BP136. E.M. Noll	50 pages	£1.75
25 SIMPLE SHORT WAVE BROADCAST BAND AERIALS BP132, E.M. Noll.		£1.95
25 SIMPLE TROPICAL AND MW BAND AERIALS BP145. E.M. Noll.	54 pages	£1.75
ALL ABOUT VERTICAL ANTENNAS, W.I. Orr W6SAI & S.D. Cowan W2LX	192 pages	£8.95
ANTENNA EXPERIMENTERS GUIDE (RSGB). Peter Dodd G3LDO	160 pages	£15.00
ANTENNA IMPEDANCE MATCHING (ARRL). Wilfred N. Caron	195 pages	£15.50
ANTENNAS FOR VHF AND UHF BP301. I.D. Poole.		£4.95
ANTENNAS & TECHNIQUES FOR LOW BAND DXING (ARRL)	394 pages	£15.50
ARRL ANTENNA BOOK 18th Edition	732 pages	£24.00
ARRL ANTENNA COMPENDIUM Volume One.	175 pages	£10.50
ARRL ANTENNA COMPENDIUM Volume Two.	208 pages	£10.50
ARRL ANTENNA COMPENDIUM Volume Three. Edited by Jerry Hall K1TD.	236 pages	£11,50
ARRL ANTENNA COMPENDIUM Volume Four		£16.50
ARRL ANTENNA COMPENDIUM Volume Five.		£16.50
BEAM ANTENNA HANDBOOK. W.I. Orr W6SAI & S.D. Cowan W2LX.		£8.95
BUILDING & USING BALUNS. Jerry Sevick.	125 pages	£18.95
CUBICAL QUAD ANTENNAS 3rd Edition. William Orr W6SAI and Stuart Cowan W2		£8.95
EXPERIMENTAL ANTENNA TOPICS BP278. H.C. Wright.	70 pages	£3.50
G-QRP CLUB ANTENNA HANDBOOK.		
Compiled and edited by P. Linsley G3PDL & T. Nicholson KA9WRI/GW0LNQ.	155 pages	£7.25
HF ANTENNA COLLECTION (RSGB). Edited by Erwin David G4LQI.		£10.99
HF ANTENNAS FOR ALL LOCATIONS (RSGB). Les Moxon G6XN.		£14.65
MORE OUT OF THIN AIR (PWP)	112 pages	£6.95
PRACTICAL ANTENNAS FOR NOVICES. John Heys G3BDQ.	52 pages	£6.30
PRACTICAL ANTENNA HANDBOOK 2nd Edition. Joseph J. Carr.	437 pages	£29.95
PRACTICAL WIRE ANTENNAS RSGB. John Heys G3BDQ.	100 pages	£8.95
RADIO AMATEUR ANTENNA HANDBOOK, W.I. Orr W6SAI & S.D. Cowan W2LX	188 pages	£8.50
RECEIVING ANTENNA HANDBOOK. Joe Carr.		£17.50
SIMPLE, LOW-COST WIRE ANTENNAS FOR RADIO AMATEURS.		
W.I. Orr W6SAI & S.D. Cowan W2LX.		£8.95
W1FB'S ANTENNA NOTEBOOK (ARRL). Doug DeMaw W1FB.		£8.00

Beginners (inc RAE)

AMATEUR RADIO FOR BEGINNERS (RSGB). Victor Brand G3JNB.	.65 pages	£3.50
AN INTRODUCTION TO AMATEUR RADIO - New Edition. Ian Poole G3YWX	150 pages	£4.99
BASIC RADIO PRINCIPLES & TECHNOLOGY. Ian Poole G3YWX	262 pages	£14.99
BASIC RADIO & ELECTRONIC CALCULATIONS. Ray Petri GOOAT	.160 pages	£13.95
AN RAE STUDENTS NOTEBOOK. Bob Griffiths G7NHB	.76 pages	£6.95
HOW TO PASS THE RADIO AMATEURS' EXAMINATION (RSGB)		
Clive Smith G4FZH and George Benbow G3HB.	.88 pages	£8.75
NOW WE'RE TALKING (ARRL)	144 pages	£15.50
PRACTICAL RECEIVERS FOR BEGINNERS (RSGB). John Case GW4HWR.	.165 pages	£12.50
THE NOVICE RADIO AMATEURS EXAMINATION HANDBOOK (BP375)		
Ian Poole G3YWX.	150 pages	£4.95
THE RADIO AMATEURS' QUESTION & ANSWER REFERENCE MANUAL.		
Fifth Edition. Ray Petri GOOAT.	208 pages	£13.95
RADIO AMATEURS EXAMINATION/END OF COURSE TEST PAPERS. Ray Petri GOOAT	104 pages	£13.95
RAE MANUAL (RSGB). G.L.Benbow G3HB.	127 pages	£8.75
RAE REVISION NOTES (RSGB), G.L.Benbow G3HB.	.92 pages	£5.25
THE NOVICE LICENCE STUDENT'S NOTEBOOK. John Case GW4HWR.	124 pages	£5.00
SHORTWAVE RADIO LISTENING FOR BEGINNERS. Anita Louise McCormick KA8KGI	.176 pages	£13.95
TRAINING FOR THE NOVICE LICENCE A MANUAL FOR THE INSTRUCTOR (RSGB)		
John Case GW4HWR.		£6.75
W1FB'S HELP FOR NEW HAMS (ARRL). Doug DeMaw W1FB.	155 pages	£8.95
YOUR FIRST AMATEUR STATION. (RSGB) Colin Redwood G6MXL	120 pages	£5.75
Callbooks		

Calibooks

JOINT INT/N.AMERICAN CALLBOOK CD-ROM		£40.00
RSGB YEARBOOK 1998 EDITION. Edited by Brett Rider G4FLQ	512 pages	£13.50
Computing		
ELECTRONIC PROJECTS FOR YOUR PC BP320. R.A.Penfold.	102 pages	£3.99
E-MAIL ON THE INTERNET. BP420	156 pages	£6.99
GETTING THE MOST FROM YOUR PC HARD DISK BP280	90 pages	£3.95
HOW TO EXPAND, MODERNISE AND REPAIR PCs AND COMPATIBLES BP271		
R. A. Penfold.	166 pages	£ 5.99
INTERFACING PCs AND COMPATIBLES BP272. R. A. Penfold.	.86 pages	£4.99

MS-OFFICE ONE STEP AT A TIME (BP402)	£5.95 £5.95
Michael Tooley	£12.95 £11.50 £5.95 £5.95

EMC

INTERFERENCE HANDBOOK. William R. Nelson WA6FQG	£9.50
THE RADIO AMATEUR'S GUIDE TO EMC (RSGB). Robin Page-Jones G3JWI	£8.95

Historical

1934 OFFICIAL SHORT WAVE RADIO MANUAL. Edited by Hugo Gernsback	s £11.85
OLD TIME RADIOS - RESTORATION & REPAIR. J. Carr	s £19.95
COMMUNICATIONS RECEIVERS - THE VACUUM TUBE ERA. R.S. Moore	s £17.95
CRYSTAL SET BUILDING & MORE (Inc Newsletters Vol 6 & 7 of Xtal Set Society)	£10.50
CRYSTAL SET PROJECTS. Phil Anderson	s £9.50
EXPERIMENTAL TELEVISION (1932)	s £11.75
HEATHKIT - A GUIDE TO AMATEUR RADIO PROJECTS. C. Penson	s £21.95
HENLEYS 222 RADIO CIRCUIT DIAGRAMS (1924)	s £9.45
HOW TO BUILD YOUR RADIO RECEIVER (A4) (Popular Radio Handbook No. 1)	s £6.95
SECRETS OF HOMEBUILT REGENERATIVE RECEIVERS (Rockey)	s £7.95
* SEEING BY WIRELESS - THE STORY OF BAIRD TELEVISION. Ray Herbert	£4.95
THE XTAL SET SOCIETY NEWSLETTER. Volume 1 & 2 Combined. Phil Anderson W0XI96 pages	£13.00
THE CRYSTAL SET HANDBOOK & VOL. 3 XTAL NEWSLETTER. Phil Anderson W0XI 130 page	s £7.00
THE XTAL SET SOCIETY NEWSLETTER. Volume 4. Phil Anderson W0XI	£6.50
THE CRYSTAL SET HANDBOOK & VOL. 5 XTAL NEWSLETTER. Phil Anderson W0XI 88 pages	£6.50
CRYSTAL RADIO HISTORY, FUNDAMENTALS AND DESIGN. P.A. Kinzie	s £7.50
THOSE GREAT OLD HANDBOOK RECEIVERS (1929 + 1934)	£6.95
VISION BY RADIO (1925) (Jenkin)	s £7.85
WIRELESS FOR THE WARRIOR VOL. 1 (Wireless Sets 1-88)	
WIRELESS FOR THE WARRIOR VOL. 2 (Hardback - Standard Sets of World War II)	s £36.00

Maps & Log Books

AMATEUR RADIO LOGBOOK (RSGB).	.50 pages	£3.75
AMATEUR RADIO WORLD ATLAS (A4 SIZE)	.20 pages	£8.00
NORTH ATLANTIC ROUTE CHART.	.740 x 520mm	£8.50
QTH LOCATOR MAP OF EUROPE. New Edition	.1080 x 680mm	1£7.00
RADIO AMATEURS MAP OF THE WORLD. New Edition		£7.00
RECEIVING STATION LOG BOOK (RSGB)	.60 pages	£3,75
RSGB PREFIX GUIDE	32 pages	£5.75

Morse

MORSE CODE FOR RADIO AMATEURS (RSGB)	£4.25
SECRETS OF LEARNING MORSE CODE Mark Francis	£6.95

Microwaves

AN INTRODUCTION TO MICROWAVES (BP312). F.A. Wilson	£3.95
ARRL UHF/MICROWAVE EXPERIMENTER'S MANUAL. Various Authors	£15.50
ARRL UHF/MICROWAVES PROJECT MANUAL (ARRL)	£15.50
MICROWAVE HANDBOOK - COMPONENTS & OPERATING VOL 1 (RSGB)	£10.50
MICROWAVE HANDBOOK - CONSTRUCTION & TESTING VOL 2 (RSGB)	£15.75
MICROWAVE HANDBOOK - BANDS & EQUIPMENT VOL 3 (RSGB)	£15.75
OR BUY ALL 3 FOR	£34.00

Operating & Handbooks

ALL ABOUT HAM RADIO. Harry Helms		£16.50
AMATEUR RADIO OPERATING MANUAL (RSGB). Ray Eckersley G4FTJ.		£12.23
ARRL HANDBOOK 1998 75th Edition		£24.00
ARRL HANDBOOK 1998 ON CD-ROM		£30.00
ARRL OPERATING MANUAL NEW EDITION		£18.50
COMPLETE DX'ER. Bob Locher		£9.50
DISCOVERING DXING (2nd Edition). John Zondlo		£7.50
HAM RADIO MADE EASY (ARRL). Steve Ford.		£11.50
HINTS AND KINKS FOR THE RADIO AMATEUR.		
Edited by Charles L. Hutchinson and David Newkirk.		£9.50
LOW PROFILE AMATEUR RADIO (ARRL). Jim Kearman KR1S	124 pages	£7.50
SETTING UP AN AMATEUR RADIO STATION BP300. I.D. Poole		£3.95
TRANSMITTER HUNTING - RADIO DIRECTION FINDING SIMPLIFIED.		
Joseph D. Moell & Thomas N. Curlee	325 pages	£23.95

Packet

NOS INTRO: TCP/IP OVER PACKET RADIO. Ian Wade G3NRW	£11.50 £8.95
YOUR PACKET COMPANION. Steve Ford WB8IMY	£10.50 £7.50

Propagation

AN INTRODUCTION TO RADIO WAVE PROPAGATION BP293. J.G. Lee	£3.95
ORP	
G-QRP CLUB CIRCUIT HANDBOOK. Edited by Rev. G. Dobbs G3RJV	£9.00 £6.95 £9.50
W1FB's QRP NOTEBOOK (ARRL). 2nd Edition. Doug DeMaw W1FB	£8.00

Test Equipment

GETTING THE MOST FROM YOUR MULTIMETER BP239. R.A. Penfold	£2.95
HANDS-ON GUIDE TO OSCILLOSCOPES. Barry Ross	£19.95
HOW TO USE OSCILLOSCOPES & OTHER TEST EQUIPMENT BP267. R.A. Penfold 104 pages	£3.50
MORE ADVANCED TEST EQUIPMENT CONSTRUCTION 8P249. R.A. Penfold	£3.50
MORE ADVANCED USES OF THE MULTIMETER 8P265. R.A. Penfold	£2.95
AN INTRODUCTION TO THE ELECTROMAGNETIC WAVE BP315. F.A. Wilson	£4.95

PRACTICAL TRANSMITTERS FOR NOVICES. John Case GW4HWR	£10.00 £10.95
VHF	
ALL ABOUT VHF AMATEUR RADIO. W. I. Orr W6SAI	£8.85 £18.75

ELECTRONICS

A REFERENCE GUIDE TO PRACTICAL ELECTRONICS TERMS BP287. F.A. Wilson		£5.95
BEGINNERS GUIDE TO MODERN ELECTRONIC COMPONENTS BP285	166 pages	£4.99
CIRCUIT SOURCE BOOK 1 - BP321, R.A. Penfold	182 pages	£4.95
CIRCUIT SOURCE BOOK 2 - BP322. R.A. Penfold.	214 pages	£4.95
FAULT FINDING ELECTRONIC PROJECTS BP391		£4,99
GETTING STARTED IN PRACTICAL ELECTRONICS BP345. Owen Bishop.	198 pages	£4.95.
HOW TO TEST ALMOST EVERYTHING ELECTRONIC	326 pages	£15.95
NEWNES AUDIO AND HI-FI ENGINEER'S POCKET BOOK Third Edition. Vivian Capel.	210 pages	£12.95
NEWNES ELECTRONICS ENGINEER'S POCKET BOOK. Keith Brindley.	306 pages	£12.95
POWER SUPPLY PROJECTS BP76. R.A. Penfold.		£3.99
PREAMPLIFIER & FILTER CIRCUITS BP309, R.A. Penfold.	92 pages	£3.95
PRACTICAL ELECTRONIC FILTERS BP299. Owen Bishop.		£4.95
PRACTICAL ELECTRONICS HANDBOOK, Ian Sinclair.		£13.95
PRACTICAL OSCILLATOR CIRCUITS BP393. A. Flind.	136 pages	£4.99
RADIO ENGINEERS FACTFINDER FOR WINDOWS (Floppy Disk) John Davies		£18.00
TEST EQUIPMENT CONSTRUCTION BP248. R.A. Penfold		£3.99
*THE ART OF SOLDERING BP324. R. Brewster		£3.99
UNDERSTANDING BASIC ELECTRONICS (ARRL)	314 pages	£15.50
VALVE AMPLIFIERS. Morgan Jones	374 pages	£25.00
VALVE & TRANSISTOR AUDIO AMPLIFIERS. John Lindsay Hood		19.95
W1FB's DESIGN NOTEBOOK (ARRL). Doug DeMAW W1FB.		£8.00
3	n too pugea	23.00

Data

ARRL ELECTRONICS DATA BOOK. Doug DeMaw W1FB	£8.95
ELECTRONIC HOBBYIST DATA BOOK BP396. R.A. Penfold	£5.95
PRACTICAL ELECTRONICS CALCULATIONS AND FORMULAE BP53.	
F.A. Wilson	£3.95
PRACTICAL ELECTRONIC DESIGN DATA BP316. Owen Bishop	£5.99
PRACTICAL RF HANDBOOK (2nd Edition). Ian Hickman	£18.95
SECRETS OF RF CIRCUIT DESIGN. Joseph Carr	£23.95
SOLID STATE DESIGN FOR THE RADIO AMATEUR (ARRL)	
Les Hayward W7ZOI & Ooug DeMaw W1FB	£11.50
SPREAD SPECTRUM SOURCE BOOK	£15.50
TOWERS INTERNATIONAL MOSPOWER & OTHER FET SELECTOR. 140 pages	£19.95
TOWERS INTERNATIONAL TRANSISTOR SELECTOR - UPDATE 5	£24.95
TRANSISTOR DATA TABLES (BP401)	£5.95

Projects

BUILD YOUR OWN INTELLIGENT AMATEUR RADIO TRANSCEIVER.

Randy L. Henderson.		£24.95
COIL DESIGN & CONSTRUCTION MANUAL BP160. B.B. Babani		£3.95
HOW TO DESIGN & MAKE YOUR OWN PCBs BP121, R.A. Penfold		£2.50
MORE ADVANCED POWER SUPPLY PROJECTS BP192, R.A. Penfold	92 pages	£2.95
PRACTICAL RF HANDBOOK (2nd Edition). Ian Hickman		£19.95
PROJECTS FOR RADIO AMATEURS & SWLs BP304. R.A. Penfold	92 pages	£3.95
RADIO RECEIVER PROJECTS YOU CAN BUILD		£19.95
SIMPLE SHORT WAVE RECEIVER CONSTRUCTION BP275, R.A. Penfold	88 pages	£3.95

Valves/Tubes

ELECTRON TUBE LOCATOR. George H. Fathauer		£21.95 £10.50
HANDBOOK OF RADIO, TV, INDUSTRIAL & TRANSMITTING TUBE &		
VALVE EQUIVALENTS	es	£2.95
RADIO VALVE GUIDE BOOK VOL 1	10.0	£2.95
RADIO VALVE GUIDE BOOK VOL 2	es	£2.95
RADIO VALVE GUIDE BOOK VOL 3	es	£2.95
RADIO VALVE GUIDE BOOK VOL 4	es	£2.95
RADIO VALVE GUIDE BOOK VOL 5	es	£2.95
RCA RECEIVING TUBE MANUAL (Original Publishers Radio Corporation Of America).		LL:00
Re-published by Antique Electronic Supply (Arizone)	ges £	210.50
(Original Publisher Radio Corporation of America) Re-published by Antique		
Electronic Supply (Arizona)	nes f	10.50
TUBE SUBSTITUTION HANDBOOK	ges £	15.50



Trading Post

Please write clearly in BLOCK CAPITALS - up to a maximum of 30 words plus 12 words for your address, and send it together with your payment of £6.00 (£4.00 subscribers), to Jo Williams, Trading Post, Short Wave Magazine, Arrowsmith Court, Station Approach, Broadstone, Dorset BH18 BPW. If an order form is not provided due to space constraints, a form from a previous issue can be used as long as the cornerflash or Subscriber Number is attached as proof of purchase of the magazine. Adverts appear on a first-come-first-served basis. If there is not enough space to feature a Trading Post ad in the issue you request it is automatically entered into the next one. All queries to Jo Williams on (01202) 659910. We cannot accept advertisements from traders, or for equipment which is illegal to posses, use or which cannot be licensed in the UK. Please note that *SWM* are in no way liable for any loss incurred as a result of buying or selling via 'Trading Post'.

For Sale

ACARS software/equipment. Airmaster 2000 with Demodulator Flight Database Ver.3.1 and Aircraft Reference Database plus book: Understanding ACARS. All original, unregular discs, £80 the lot. John on (01926) 886411.

AOR AR3000A, excellent condition, boxed with all accessories and pristine manual, £400 no offers, postage extra. Tel: 0161-794 1783, anytime.

AOR AR8000 scanner and accessories, as new, boxed, charger, NiCads, case, desktop antenna, earpiece, telescopic whip antenna, car adapter, manual, aircraft books, frequency guide. Emigrating hence all for £300. Tel: Lincs. (01790) 754722.

AOR AR2700 scanner, as new, still boxed, 500 channels, 10 banks, n.f.m., w.f.m., a.m, c.w., manual, charger and NiCads, £100 to include postage. Tel: Hants (01420) 588615, evenings.

AOR AR8000DX scanner, mint, boxed condition, lowe discone and magnant, £260 - no offers. Tel: Derby (01332) 753053 after 6pm.

AR2002 base scanner, as new condition, boxed with all accessories, very little use, £160excellent value for this well respected receiver. Richard Preston, Chippenham. Tel: (01249) 658261.

Communications FRG-8800 receiver, a.m., I.s.b./u.s.b., c.w., f.m., with manual, v.g.c., including postage, £295. Tel: (01487) 823879.

Eddystone radios, approx. 30 sets, prices from £20-£150. Contact Dave on (01582) 840988, after 3pm or leave message before.

FRG-100DX, Lowe mods, 50kHz-30MHz, Kiwa filter, f.m. board, p.s.u., key pad, Lowe certificate, £450 plus postage, as new. Tel: Hull (01482) 813439, anytime.

Icom IC-71E, lovely condition, £425. PRO-2022 scanner, £125. Trio TM-41E, receive only, £40. Tel: (01249) 653735.

Icom IC-R8500, boxed, as new. Also include Global AT-1000 a.t.u. and outdoor discone antenna, £1000. Paul, Loughborough. Tel: (01509) 228153 or (01509) 550752.

Icom R-7000 scanner, £500. Icom R-71 receiver, £500. Icom R-70 receiver, £300. Yaesu FRG-100 receiver, £300. All complete with manuals and boxed, in mint condition and had very little use. Tel: Wirral area 0151-625 5501.

Kenwood R-5000, three years old, excellent condition, boxed, manual, plus Datong FL2 filter, Datong amplifier, Howes CTU8 a.t.u., all sold together, £252. Frank, Hyde, Cheshire. Tel: 0161-386 5732 after 6:30pm.

Kenwood R-2000 communications receiver, all modes, fitted VC10 for airband, purchased, Lowes boxed, excellent condition, £280. MCL 1100 decoder with Reuters monitor, easy to use , £90. Frank on (01295) 670108. Kenwood R-2000, excellent condition, with manual, whip aerial, £240, including P&P. John, Lancs. Tel: (01695) 728945.

Kenwood R-5000 s.w. receiver, perfect condition, little use and just for listening to s.w., with manual and antenna, in original carton, £500. Also R-2000 same details, £300. Tel: Manchester (01942) 870954.

Kenwood TS-50S, as new, in box, with manuals, very good radio for home or mobile use, £475. Tony on (0498) 626753, anytime.

Lowe HF-150, mint (except postcode), keypad, manual, whip antenna, Lake NRF-2 noise filter, £215. James Trutwein, 5 Elmslie Court, East Road, Maidenhead SL6 1PN. Tel: (0468) 477332.

Lowe HF-225 receiver, excellent condition with adapter, key pad, factory fitted, power boost for superb reception, £225. Graham Ettinger, 66a Green Lane, Mossley Hill, Liverpool L18 6HD. Tel: 0151-724 6706 after 6pm.

NRD-525 h.f. receiver, £450. Realistic PRO-2006 base scanner, 400 channels, £130. CTE-145 2m hand-held transceiver with case, £75. All in excellent condition with instruction manuals and original boxes. Mark on (01481) 252417.

RACAL RA1792 receiver, 150kHz-30MHz, 1Hz resolution, u.s.b./l.s.b., a.m., c.w., f.m., 0.3, 1.0, 2.7., 3.2., 6, 16kHz filters, pristine condition, professionally calibrated, operator's and maintenance manual, £700. Tel: (01933) 650224.

Sony SW-100E radio - AN-100 active antenna, both boxed and mint condition, mains power adapter, £125 including postage. David on 0116-233 8167.

Sony CRF-220 world zone, mint condition,

£250. Drake 8E, like new, excellent performance, £550. Grundig Satellite, multi bands 2100, £150. Yaesu FRG-9600, v.h.f. + h.f., mint, £250. FRG-7, like new, £130. Motorola MICOM-1, professional RX, BITE, memo, auto/manual scan, £1150. Tel: London 0181-813 9193.

Trio Kenwood R-200 plus Global AT-2000 a.t.u., £300 boxed. Signal 532 v.h.f. airband radio, £150 plus car kit aerials. Mr Keith, Maidstone. Tel: (01622) 727373 after 6pm.

Universal data decoder M-7000, with monitor, v.g.c., £350. Yaesu FT-70G h.f. transceiver, good condition, £245, military spec. Signal R-535 v.h.f./u.h.f. aircraft receiver, v.g.c. with extras, £245. No offers. Tel: GM00CH (01880) 820480, evenings.

Watkins-Johnson 373A HF receiver, 0.5-30MHz, £275. Racal RA1792, £1000. Racal 1784 with MA1072 h.f. receiver, 0-30MHz, £850. Vigilant SR501 h.f. receiver, 0-30MHz, £260. Skanti R8001 h.f. communications receiver, all filters, options, immaculate condition, current model, cost £80001 sell at £1750 o.n.o. Tel: (01323) 487919 Polegate.

Wanted

All early wireless gear, crystal sets, valves, horn speakers, top prices paid for items made by Marconi, Burndept, Pye, BTH, Gecophone, Ericsson, serious collector, will pay well and collect any area. Jim Taylor G4ERU, 5 Luther Road, Winton, Bournemouth wBH91LH, Tel/FAX: (01202) 510400.

Early r.f. pentodes, type PT15 or VT104, can collect. Mr Clark on (01923) 673955.

JRC NVA-319 loud speaker, also Q-Tek h.f. antenna wanted. Tel: Warwick (01926) 854556. Yaesu FRG-7, good condition, instruction manual, original box, £100. Tel: 0118-976 0384.

Yaesu FRG-7700 receiver, Yaesu FRA preamp., Yaesu FRT antenna tuner, Yaesu FRV v.h.f. unit v.g.c., £350 o.n.o. Colin, Tyne-Wear. Tel: 0191-430 1778.

Exchange

Pentium 166 upgradable multimedia, 4 gigabyte H. disk, 20Meg RAM, CD drive, speakers, loaded with ACARS and other decode goodies. Exchange h.f. receiver JRC NRD-535, Icom Kenwood preferred, with h.f. converter, no junk or repaired heaps please. A. Bell, Biggin Hill, Kent. Tel: (01959) 575113.

Realistic PRO-2039 200 channel base scanner, 12 months old, exchange for s.w. receiver, must be good condition. Tel: Tyne and Wear 0191-291 2469 anytime.

Mk 123 receiver section in working order as mine deaded big time, or even complete Mk 123 if going spare. Ross G4DTD on (01908) 660396.

Opto-electronics R11 test receiver. Phil on 0114-247 1654.

Sony or similar digital tuner, larger tabletop type preferred, e.g. 2001. Also consider tuner/cassette. Must be excellent condition, with mains power unit. Mr Abrey, 10 Oak Close, Duffield, Derby DE56 4HF. Tel/FAX: (01332) 84/2650

Made payable to PW Publishing Ltd.	FOR SALE/WANTED/EXCHANGE maximum 30 words	
Please insert this advertisement IN THE NEXT		
AVAILABLE ISSUE OF SHORT WAVE MAGAZINE		
Name		
Address		
Post Code		
Credit Card Details		
Card Number	(30)	
	CONTACT DETAILS maximum 12 words	
Signature		
Expiry date of card		
Subscription Number		(12)

SUBSCRIPTION RATES SHORT WAVE MAGAZINE - 6 MONTHS for airmail SHORT WAVE MAGAZINE - 1 YEAR	Order Form FOR ALL MAIL ORDER PURCHASES IN SHORT WAVE MAGAZINE
□ £30.00 (UK) □ £35.00 (Europe) □ £38.00 (Rest of World Airsaver) □ £45.00 (Rest of World Airmail) □ Please Send me my FREE copy of	You can now order on-line.
Short Wave Communications. SPECIAL JOINT SUBSCRIPTION WITH PRACTICAL	See www.pwpublishing.ltd.uk/books
WIRELESS (1 YEAR)	for more information
Please start my subscription with theissue.	TELEPHONE ORDERS TAKEN ON (01202) 659930 between the hours of 9.00am - 5.00pm. Outside these hours
MONITORING TIMES - 1 Year (12 issues) □ £38 (UK) □ £43 (Europe Airmail) □ £49 (Rest of World Airmail)	your order will be recorded on an answerphone FAX ORDERS TAKEN ON (01202) 659950 Or please fill in the details ticking the relevant boxes, a photocopy will be
SATELLITE TIMES - 1 Year (12 issues)	acceptable to save you cutting your treasured copy! To: PW Publishing Ltd., FREEPOST, Arrowsmith Court, Station Approach, Broadstone, Dorset BH18 8PW.
□ £38 (UK) □ £43 (Europe Airmail) □ £49 (Rest of World Airmail)	PAYMENT DETAILS
BINDERS Please send meSWM Binders at £6.50£ Postal charges: £1 for one, £2 for two or more (overseas surface) REE P&P if you order two or more (UK only)£ Please send me the following books f f f f f f f f f f f f f	Name Address Postcode Telephone No I enclose cheque/PO (Payable to PW Publishing Ltd.) Cr Charge to my MasterCard/Visa/Switch/AMEX Card the amount of £ Card No. Image: Card No.
STAR BUY	Kingentus 1997/1998 GUIDE TO WORLD- WIDE WEATHER
is month we're giving you the char ingenfuss 1997/1998 Guide To ervices - 17th Edition for the spe P (was £25).	Norld-Wide Weather cial price of £12.50 inc.
s most comprehensive, reliable and up-to prmation of Internet locations, NAVTEX s diotelex stations, Meteorological data, Sa arts and hundreds of sample charts, imag ur copy now?	stations, Radiofax stations, atellite images, Weather

ADVERTISERS INDEX

Aerial Techniques	
AKD	
AOR	
ARC	
ASK Electronics	
Chevet Supplies	
Essex Shortwave Services	
Flightdeck	
Foztech Communications	
G Baldwin	
G3RCQ	
Haydon Communications	
Howes CM	
Icom UK	
International Association of Broadcasters	
Interproducts	
Javiation	
Jaycee Electronics	
Klingenfuss Publications	
Lake Electronics	
LAR Communications Centre	
Leicester Show	
Lowe Electronics	
Martin Lynch & Son	
Monitoring Times	
Moonraker	
Multicomm 2000	
Nevada Communications	
Northern Shortwave Centre	
Optoelectronics	2
PDSL	
Pervisell	
Photavia Press	
Remote Imaging Group	
RSGB	
Simon Collings	87
SMC	
Solid State Electronics	68
Spectrum Communications	
SRP Trading	
The Aviation Hobby Centre	
The Shortwave Shop	
Timestep Weather Systems	
Waters & Stanton	
Wellbrook Communications	

PUBLISHED on the fourth Thursday of each month by PW Publishing Ltd., Arrowsmith Court, Station Approach, Broadstone, Dorset BH18 8PW. Printed in England by Southernprint (Web Offset), Factory Road, Upton Industrial Estate, Poole, Dorset BH16 5SN. Tel: (01202) 622226. Distributed by Seymour, 86 Newman Street, London W1P 3LD. Tel: 0171-396 8000, Fax: 0171-396 8002, Web: http://www.seymour.co.uk. Sole Agents for Australia and New Zealand - Gordon and Gotch (Asia) Ltd.; South Africa - Central News Agency Ltd. Subscriptions INLAND £30, EUROPE £35, REST OF WORLD (Airsaver) £38, REST OF WORLD (Airmail) £45 payable to SHORT WAVE MAGAZINE, Subscription Department, PW Publishing Ltd., Arrowsmith Court, Station Approach, Broadstone, Dorset BH18 8PW. SHORT WAVE MAGAZINE is sold subject to the following conditions, namely that it shall not without the written consent of the publishers first having been given, be lent, re-sold, hired out or otherwise disposed of by way of trade at more than the recommended selling price shown on the cover and that it shall not be lent, re-sold, hired out or otherwise disposed of in a mutilated condition or in any unauthorised cover by way of Trade, or affixed to or as part of any publication or advertising, literary or pictorial matter whatsoever

oming Mext Month in So Much 60 Radio

THE UK'S BEST SELLING INDEPENDENT AMATEUR RADIO MAGAZINE

maleur Next Month in Practical Wireless, the magazine that brings you Amateur Radio & So Much More

LEICESTER SHOW SPECIAL!

- The 27th Leicester Show takes place not only a month earlier but also at a new venue

we bring you details of all you need to know.

REVIEWED!

PW's very own antenna enthusiast Tex Swann G1TEX puts the MFJ-259B Antenna Analyser to the test.

Rob Mannion G3XFD has been out and about with the Pro-Am MM3401 triple mag-mount antenna in his quest to find himself a suitable portable/mobile system.

ELECTRONICS IN ACTION!

More electronics related hints, tips, news and mini reviews.

BUILD!

agazi

Month in Practical Wireless, the

Xc

David McBright shares his idea for a Morse practice oscillator.

Plus all your regular favourites including

Bargain Basement Carrying on the Practical Way Keylines News **Radio Scene** Valve & Vintage

and much, much more!

Contents subject to change

CAN YOU AFFORD TO MISS IT? -**OCTOBER ISSUE ON SALE 10 SEPTEMBER 1998** PLACE YOUR ORDER TODAY!

o ICOM

GREAT NEWS... YOU CAN NOW PICK UP THE FANTASTIC ICOM PCR1000 FOR JUST £249 INC. VAT. A MASSIVE SAVING OF £100!!! HURRY - THE OFFER MUST END 30TH SEPTEMBER 1998.

HIS CHANCE

The explosive growth of the Internet in recent years has brought a wealth of information to PC users the world over. However, long before the Internet even existed, the airwaves have been filled with communications of all kinds - broadcast radio and television, Ham, special services and aviation to name just a few. The IC-PCR1000 is a versatile, new radio interface that lets

SEE YO

EICEST

SHC

OČ

you listen to this exciting world from your computer.

- An exciting new radio receiving idea!
- For today's listener who doesn't want to miss a thing!
- Not a knob in sight, use your keypad 'n' mouse instead.
- 3 Interface screens to choose from
 - 1. Display screen showing all you need, as on a real receiver.
- 2. Component screen for tuning and mode choice etc.
- 3. Radio screen shows presets for stations and frequencies etc.
- External connection for your PC or laptop.
- Real-time bandscope function for easy location of the busiest frequencies.
- All-mode Rx 100kHz~1300MHz.

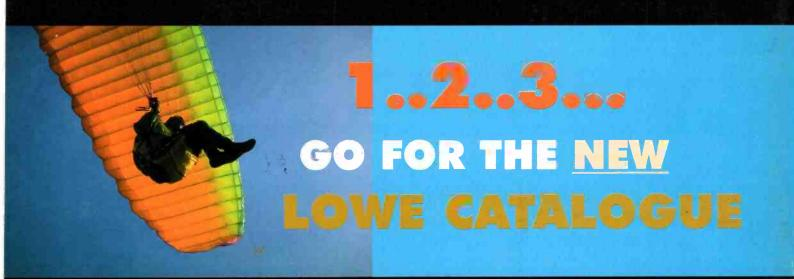


NEW!!! UT-106 DSP Digital Filter Unit for Automatic Notch Filtering and Improved Noise Reduction.

UT-106 DSP Rx Filter

Icom (UK) Ltd. Sea Street Herne Bay Kent CT6 8LD. Telephone: 01227 741741. Fax: 01227 741742. internet: http://www.icomuk.co.uk E-mail: info@icomuk.co.uk

15



COMMUNICATIONS

AMATEUR RADIO

GPS NAVIGATION


SHORT WAVE LISTENING

AIRBAND RADIO

SCANNERS

WEATHER MONITORING

Over the last 20 years we have built a solid reputation with our customers for providing exciting and innovative products, backed up by the finest service and support expertise available anywhere in the UK. We have specialised in the sale of everything for the airband radio enthusiast, ranging from simple VHF only receivers to multiband scanners covering all civil, military and HF communications channels.We manufacture some of the best short wave receivers in the world, and also supply radio decoding software, ham radio equipment, weather monitoring station equipment and much, much more.We have just produced our first ever 80 page full colour mail order catalogue, and you now have the chance to receive this ABSOLUTELY FREE. With no obligation to purchase at all, we are confident that you will find one of the most comprehensive product offerings in this area of technology available anywhere in the world.We are also confident that you will find something there to interest



you. Just send four first class stamps to cover the postage to Lowe Electronics, and we will send our bumper colour catalogue by return.



LOWE ELECTRONICS LTD

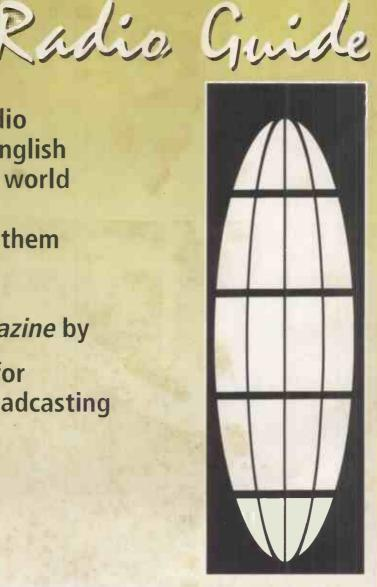
Chesterfield Road Matlock Derbyshire DE4 5LE Telephone 01629 580800 Fax 01629 580020 Email: info@lowe.co.uk URL: http://www.lowe.co.uk short wave magazine

International Radio Programmes in English from the leading world broadcasters and how to hear them

Compiled for Short Wave Magazine by

The Association for International Broadcasting


The Association for International Broadcasting



£3.95

Presented FREE with Short Wave Magazine September 1998

INNOVATION FOR THE NEXT MILLENNIUM



USR PALM PILOTS from £149.99

DIGITAL CAMERAS

from £199.99

NIGHT VISION

from \$179.99

TRANSCEIVERS

Alinco DJ-190	£149.99
Alinco DJ-S41	£99.99
Icom ICT-7E	
Kenwood TH-22E	
Alinco DJ-G5	\$269.99
Yaesu FT-50	&Call
Yaesu FT-11	&Call
Alinco DR-140	£219.99
Alinco DR-430	
Yaesu FT-8100R	£Call
Yaesu FT-3000M	&Call
Icom IC-207H	\$439.99
Icom IC-2710H	£494.99
Icom IC-W32E	\$349.99
Icom IC-T8	£Call

GARMIN GPS III

GPS 12	\$129.99
GPS II+	
GPS 12XL	£204.99
GPS 48	£229.99
GPS MAP130	
GPS MAP135	&Call
GPS MAP175	\$Call
GPS MAP230	
GPS MAP220	\$Call
GPS III new	£Call




Or a FIUNCEI	
GPS 2000XL	£139.99
GPS Tracker	£219.99
Color Trak	
GSC 100	£1349.99
NAV 1200	£229.99
NAV 6000	£569.99
NAV 6500	£739.99



WOKL

JUIDE



0

0

Welz WS-1000	
Icom IC-R10	£259.99
Uniden 220XLT	
Uniden 60XLT	\$49.99
Yupiteru MVT-9000	£319.99
Yupiteru MVT-7100	£199.99
Uniden BC-80XLT	
AOR AR8000	£289.99
Alinco DJX-10	£289.99
Yupiteru MVT-3300	£154.99
AOR AR3000	
Icom ICR-8500	£1499.00
Yaesu FRG-100	£489.99
Icom PCR-1000	£Call

WELCOME To the World-Wide RADIO GUIDE



Suddenly, it's all happened. With the rush to market on the Internet, hundreds of radio stations have found that they can get themselves heard all over the world, just for the cost of an Internet site, and a little bit of software.

So what does 'international radio' mean now? One way of cutting the cake is in two slices:

- The classic international radio station, broadcasting about its own country to all the other countries of the world. Its programmes are designed for an overseas audience, and targeted abroad.
- Stations with programmes designed for audiences in their own countries, but which can now be heard abroad. Many keen radio enthusiasts have made it their business to track down these stations on radio in the past. Now, more and more domestic stations have put themselves on the Internet and on satellite, and can be heard world-wide.

The magic of making your way across the world by short wave radio is still very potent, but the scene has changed. Not only have many international broadcasters set up web sites and provided audio on the Internet, many of them make the audio available 'on-demand', giving you the sound when you want it, not when the broadcasters say you have to listen.

Programmes are often available on satellite, too,

with listeners picking up the signals direct, or hearing them relayed via cable systems or local radio stations.

In the World-Wide Radio Guide, we have broken new ground by including not only the familiar short, medium and long wave frequencies, we have given satellite and Internet details, and contact information telephone, FAX, E-mail and web site.

But what is really different about this Guide is that we have included something which is very rare information about the programmes. The broadcasters want you to listen to what they have to say. It is hard enough to track down the transmissions, because of the complicated technical schedules. As for knowing what's going to be on the air - where do you find it?

The answer is here in the World-Wide Radio Guide, where for some of the major broadcasters, we have included programme schedules alongside the technical information. This is a step in the right direction, and we hope that you will find this new approach useful.

Tom Walters

Association for International Broadcasting

© 1998, PW Publishing Ltd.

Pull-out booklet supplied free with Short Wave Magazine, September 1998 issue.

HOW TO USE THE WORLD-WIDE RADIO GUIDE

All times are given in UTC, which is the same, for practical purposes, as GMT. The areas to which it is expected programmes will reach are sometimes abbreviated for reasons of space, as are programme titles.

Radio

All frequencies in this World-Wide Radio Guide, are in kilohertz. The experienced listener will of course know that if you need the frequency in megahertz, you pop in a decimal point, three figures from the right. So 12095kHz is 12.095MHz.

Many radios still group the frequencies in metre bands, which is likely to give beginners a headache, because as frequency increases, the wavelength (in metres) goes down. Here are two quick reference guides:

metre band	49	41	31	25	21	19	16	13
kilohertz	6000	7100	9500	11600	13600	15100	17500	21700
megahertz	6	7	9	11	13	15	17	21

The International Frequency Spectrum

	Usual abbreviation	Approximate frequency range (kHz)	Distance covered (km)
Long wave	l.w.	150-250	up to 5000
Medium wave	m.w./a.m.	500-1500	200-5000
Short wave	S.W.	3000-30000	world-wide
FM/VHF	f.m./v.h.f.	90-100	up to 50

here frequencies are in the medium or long wave bands, we show ^{mw} or ^{lw} immediately after the kilohertz figure e.g. 1413^{mw} is a medium wave frequency, and 198^{lw} is a long wave frequency.

For beginners, the a.m. band is another name for the medium wave band. As the more knowledgeable will point out, broadcasts in all three main bands short, medium and long are in fact all the a.m. type of transmission, but the medium wave band has got stuck with the a.m. label.

Transmission on short wave is almost as much an art as a science. Engineers can only hope that their predictions will work out, because sometimes after very careful calculation, a frequency will fail altogether to reach a target area, while a frequency will get there which was meant for another area altogether. In addition, a frequency engineer's hair is likely to turn prematurely white because the effectiveness of all frequencies varies on a day-to-day basis.

We have given all the frequencies that are 'on' at each given time. Try all the frequencies to find which work best, and also try frequencies intended for other areas, Remember that over weeks and months, the patterns which worked for you at first may need revising as atmospheric conditions (and stations' schedules) change.

Satellite & Internet

If you have satellite equipment, we have included tuning information for those stations where we have given programme content. If you have a multimedia computer, and you were not already aware of the Internet radio explosion, then you are in for a real white-knuckle ride as you go surfing the hundreds of radio sites. We have given you just an inkling here. For a real humdinger of a radio roller coaster Internet trip, go to:

• World Radio Network on www.wrn.org WRN is a pioneer distributor of international radio by satellite and Internet. The station is a gateway to a huge range of world-wide listening.

• The AIB on **www.aibcast.demon.co.uk** The AIB is a co-operative forum for everyone engaged in international broadcasting, and leads you to many stations and organisations that can expand your listening experience.

We hope that the detailed information in World-Wide Radio Guide will be easy to follow, and that it will help you to get more successful international listening, with a wider choice and awareness of the hundreds of programmes that are there for the finding.

Tom Walters AIB

AUSTRIA: RADIO AUSTRIA INTERNATIONAL,

Radio Austria International, A-1136, Vienna, Austria Telephone: +43 1 87878 3636 FAX: +43 1 87878 4404

www.orf.at/roi/UK home.htm

roi@orf.at



Frequencies:

E-mail:

Internet:

The Austrian Broadcasting

			Corporation Centre.
0030-0100	Americas	9655	
0230-0300	Americas	9655, 9870, 13730	
0430-0500	Eur	6155, 13730	M Provention of the Party of th
0530-0600	Americas	6015	The second se
0730-0800	Eur, ME	6155, 13730, 15410, 17870	The second se
0930-1000	As, Australia	15455, 17870	
1230-1300	Eur, Americas	6155, 13730	
1630-1700	Eur, Af, As	6155, 11855, 13710, 13730	
2130-2200	Eur, Af	1476 ^{mw} , 5945, 6155, 13730	

Areas:

Af As Eur ME Africa Asia Europe Middle East



Station Director, Prof. Paul Lendvai.

The steerable curtain antenna at

Mooshruun



Couch

AUSTRALIA: RADIO AUSTRALIA

Radio Australia, GPO Box 428G, Melbourne 3001, Victoria, AustraliaTelephone:+61 3 9626 1800FAX:+61 3 9629 1899

U

FAX:	+61 3 9629 1899
E-mail:	ruast3@ozemail.com.a
Internet:	www.abc.net.au/ra

Frequencies:

Time	Frequencies	Time	Frequencies	
0000-0500	17750	1400-1800	5995	
0000-0800	15240	1430-1700	11660	35
0900-1200	6080	1430-2130	9500	
0100-0500	15415	1700-2200	11880	
0200-0900	21820	1800-2000	6080, 7240	
0200-0900	15510	1800-2000	7240	
0600-0900	15415	1800-2100	9660	
0600-1100	17750	2000-2200	12080	
0800-0900	5995, 9710	2100-0200	21740	
0800-1200	9770	2100-0800	17715	
0800-1200	9770	2100-0800	17715	
0900-1100	11880	2100-2200	7240, 9660	
0900-1200	6080	2100-2200	7240	
1200-1400	5995, 6020	2200-0200	17795	
1200-1400	6020	2300-0800	9660	
1200-1800	6080	2300-0900	12080	
1200-2100	9580			

BELGIUM: RADIO VLAANDEREN INTERNATIONAL

Radio Vlaanderen International, PO Box 26, B-1000 Brussels, Belgium

Telephone: +32 2 741 3807 FAX: +3227413807E-mail: rvi@vrt.be Internet: www.brtn.be/rvi/

Programmes on short and medium wave:

Time	Area	Mon	Тие	Wed	Thu
0730-0800	Europe, Australia	PR, B, T, AT	PR, BT, FE, S	PR, BT, A, AT	PR, BT, A ,AT
1030-1100	Europe	PR, B, T, AT	PR, BT, FE, S	PR, BT, A, AT	PR, BT, A ,AT
1230-1300	North America	PR, B, T, AT	PR, BT, FE, S	PR, BT, A, AT	PR, BT, A ,AT
1630-1700	Europe	PR, BT, FE, S	PR, BT, RS, GS	PR, BT, A, AT	PR, BT, E, IR
1730-1800	Africa	PR, BT, FE, S	PR, BT, RS, GS	PR, BT, A, AT	PR, BT, E, IR
2000-2030	Europe	PR, BT, FE, S	PR, BT, RS, GS	PR, BT, A, AT	PR, BT, E, IR

Every programme segment includes News.

CANADA: RADIO CANADA INTERNATIONAL

Radio Canada International, PO Box 6000, Montreal HC3 3A8, Canada

Telephone:	+1 514 597 7555
FAX:	+1 514 284 0891
E-mail:	rci@montreal.src.ca
Internet:	www.rcinet.ca



Programmes on short wave:

Time	Area	Mon	Tue	Wed	Thu
0100-0200	Am	AC, M	S	S	S
0200-0230 (to 0300 Sunday-Manday)	Am	т	S	S	S
0400-0430	ME	M	ΓS	S	S
0500-0600(Tue) (to 0530 Wed-Sat)	Eur, ME, Af		VC	S	S
1200-1230	Asia	S	S	S	S
1200-1300 (to 1400 Mon-Fri)	Am	TM	TM	TM	TM
1300-1600 (Sun only)	Am	-	-	-	-
1330-1400	Eur, Af, ME, Asia	S	S	S	S
1630-1700	As	S	S	S	S
2000-2130	Eur, ME, Af	S	S	S	S
2100-2130	ME	W6	W6	W6	W6
2200-2230	Am, As	W6	W6	W6	W6
2230-0000	USA, Caribbean	-	-		
2300-2330	Latin America	W6	W6	W6	W6
2300-0000	Latin America	-	-	-	
2230-2300	Americas	AH C	AH	-	AH

All programmes begin with News.

Africa

Americas

Asia

Areas: Af

As

Am

Sa	lell	lite	
44.		. 6	n

Many of Radia Canada Internatianal's programmes can be heard an: Hat Bird Eutelsat II -F6 at 13°E, 11.265GHz (Channel 3) Horizantal, audia 7.56MHz. Regians: Europe, Middle East, Narthern Africa.

Internet:

Several pragrammes can be heard directly fram Canada (www.rcinet.ca), and same RCI pragrammes are available via Warld Radia Netwark (www.wrn.org)

Prog	ramme Key:	MF	Music from Flanders
A	The Arts	Р	PO Box 26
AT	Around Town	PR	Press Review
BT	Belgium Today	RS	Rockspot
E	Economics	RW	Radio World
FE	Focus on Europe	S	Sports
GS	Green Society	Т	Tourism
IR	International Report	•	

Sun

RW, PO

RW, PO

RW, PO



Satellite:

Astra 1D 19.2°E, Channel 58 (BSkyB) 10.847GHz vertical, audio 7.74MHz Also on World Radio Network

Internet:

Radio Vlaanderen International is available on the Internet via World Radio Network (www.wrn.org)



Sat

PR. MF

PR, MF

PR, MF



RCI's transmitter site at Sackville, New Brunswick, in the Atlantic Provinces.

Fri	Sat	Sun	Frequencies	8
S	S	S, VC, EW	5960, 9535, 9755, 11715. 13670	
S	S	V, SC, S	9635, 9755, 11715, 13670	
S	S	VC	9715, 11835, 11975	a Altar
S	S	S	7295, 9595, 11835, 15430	The life is a start of the
S	EW	AC	9660, 15195	
TM	тн	CQ	9640, 11855, 13650	
-	-	TM, SM	11855, 13650	Martin Martin
S	VC	M	9535, 11935, 11795, 15325, 17820	
S	VC	M	6140, 7150	
S	VC EW	AC M	5995, 7325, 11690, 13650, 13670, 15150, 1	5325, 17820, 17870
W6	SCS	IT	7325, 11690, 11890, 13650, 13670, 1515	0, 15325, 17820
W6	WW	WW	5960, 9755, 13670, 15305	
	MP	AH. C	5960, 9755, 13670	
W6	_	-	11895, 15305	
-	CQ	SA	5960, 9755, 11895, 13670, 15305	
-	MP	SA	5960, 9755, 13670, 15305	

Μ

Frequencies

7290, 9940

9925, 15535

5910, 7290

17655, 11810

15545

1512^{mw}

Programme Key:

Fri

PR, BT, E, IR

PR, BT, E, IR

PR, BT, E, IR

PR, BT, A, T

PR, BT, A, T

PR, BT, A, T

riograi	inite itey.	MP
AC	The Arts in Canada	S
AH	As It Happens	SA
с	Connections	SCS
CQ	Classic Quirks	SM
EW	Earth Watch	Т
IT	The Inside Track	TB

The Mailbag
The Mystery Project
Spectrum
Sound Advice
A Summer Comedy Summary
Some of the Best Minds of Our Times
Tapestry
Talking Books

The House This Morning The Vestibules Venture Canada Vinyl Café The Warld at Six The World This Weekend

τн

TM

VC

W6

WW

v vc



GERMANY: DEUTSCHE WELLE

Deutsche Welle, PO Box 100 444, D-50968, Cologne, Germany

Telephone:	+49 221 3890
FAX:	+49 221 389 4155
E-mail:	online@dwelle.de
Internet:	www.dwelle.de/english



Programmes on short and medium wave:

Time	Area	Mon	Tue	Wed	Thu	Fri	Sat
0100-0150	North America	MB, AA	ME	IN	LG	SP	GR
0200-0250	South Asia	SU, MM	ME	IN	LG	SP	GR
0300-0500	North America	RS, AA	ME	IN	LG	SP	GR
0400-0450	Africa, Middle East	SU, MM	GMA	GMA	GMA	GMA	GR
0500-0550	North America	MB, C	ME	IN	LG	SP	GR
0600-0650	West Africa	SU, MM	GMA	GMA	GMA	GMA	GR
0900-0950	Africa, Middle East	DF	ME	IN	LG	SP	TP, AFK
0900-0950	Asia, Pacific,	APR	APR	APR	APR	APR	TP, MM
1100-1150	West Africa	AFR	AFR	AFR	AFR	AFR	TP, AFK
1600-1650	Africa, Middle East	AFR	AFR	AFR	AFR	AFR	TP, S
1600-1650	South Asia	APD	APR	APR	APR	APR	TP, S
1900-1950	West Africa	AFR	AFR	AFR	AFR	AFR	TP, S
2000-2050	Europe	GR, F	ME, F	IN F	LG F	SP, F	SA, AA, F
2100-2150	Asia, Pacific, West Africa	DF	ME	IN	LG	SP	SA, MB
2300-2350	East Asia	DF	ME	IN	LG	SP	SA, MB

Deutsche Welle carries News in each segment, and in most segments it also carries Newslink. Frec

Travel the World by Radio by Satellite by Internet

The World-Wide Radio Guide gets you on your way to a whole new World of Listening.

	+33 1 42 30 30 6 +33 1 42 3 0 26 7 english.service@r www.rfi.fr	4	ins, runce		
Frequencies:		Ar Af As		Eur ME	Europe Middle Eas
Time	Areas	Frequencies			
1200-1300	All areas	9805, 11600, 15155, 1	5195, 15530, 1554	0, 17575	-
1400-1500	ME, Af, As, Australia	11910, 15405, 17560			
1600-1700	Eur, ME, Af	11615, 11705, 12015,	15210, 15640, 178	50	

Progre	amme Key:	GMA	Good Morning Africa	S	Spectrum
AFK	African Kaleidoscope	GR	German by Radio	SA	Saturday Review
AA	Arts on the Air	IE	Inside Europe	SP	Spotlight on Sport
APD	Asia Pacific Report Development	IN	Insight	SU	Sunday Review
APR	Asia Pacific Report	LG	Living in Germany	TP	Talking Point
AFR	Africa Report	MB	Mailbag	WK	Weekend
С	Cool	ME	Man and Environment		
DF	Development Forum	MM	Marks and Markets		
F	Frequencies	RS	Religion and Society		

Sun	Frequencies
SA, IE	6040, 6085, 6145, 11810
SA, MB	1548 ^{mw} , 7285, 9615, 9690, 11945, 11965, 12045
SA, S	6085, 6145, 6185, 9535, 9640
SA, IE	5990, 6015, 7225, 9565, 11765
SA, MM	6045, 6185, 9615, 11810
SA, IE	11915, 13790, 15185, 17820, 17860, 21680
RS, C	9565, 15205, 15410, 17800, 21600
RS, C	6160, 12055, 17560, 21680
RS, C	15370, 15410, 17765, 17800
RS, AA	7130, 9735, 11810, 21695
, RS, C	1548 ^{mw} , 6170, 7225, 9875, 15415
RS, AA	9640, 9670, 11785, 11810, 13790, 15245, 15390
SU, AA, F	9615
SU, AA	7115, 9670, 9735, 9765, 11785, 11865, 15135
SA, AA	5975, 6090, 7325, 9815

Internet: Many of Deutsche Welle's programmes can be heard on the

Internet. Go to: www.dwelle.de/eng lish/audio.html

ency information is given in every segment.

Short Wave Magazine catering for all your listening needs.

JAPAN: NHK WORLD RADIO JAPAN

Radio Japan, NHK World, 2-2-1 Jinnan, Shibuya-ku, Tokyo 150-01, Japan

 Telephone:
 +81 3 3465 1111

 FAX:
 +81 3 3481 1350

 E-mail:
 info@intl.nhk.or/jp

 Internet:
 www.nhk.or.jp/rjnet/



Programmes on short wave:

Time	Area	Mon	Tue	Wed	Thu	Fri	Sat
0000	Eur, Afr, SEAs, NAm	44	44	44	44	44	AW
0100	ME, As, SAs, SE As, Oc, H, SAm	44	44	44	44	44	W
0300	SE As, Oc, CAm	AT, MR	AT, E	AT, MR	AT, MJ	AT, MB	W
0500	Eur, As, SEAs, Oc, Nam, H	44	44	44	44	44	н
0600	Eur, As, SEAs, Oc	AT, MR	AT, E	AT, MR	AT, MJ	AT, MB	AW
1000	As, SEAs	44	44	44	44	44	н
1100	As, SEAs, Oc, NAm	AT, MR	AT, E	AT, MR	AT, MJ	AT, MB	AW
1400	SAs, ME. Nam	44	44	44	44	44	W
1500	As, SAs, SEAs, NA	AT, MR	AT, E	AT, MR	AT, MJ	AT, MB	AW
1700	Eur, Afr, As, SEAs, Nam	44	44	44	44	44	н
2100	Eur, Oc	AT, MR	AT, E	AT, MR	AT, MJ	AT, MB	н

NETHERLANDS: RADIO NETHERLANDS

Radio Netherlands, PO Box 222, 1200 Hilversum, NetherlandsTelephone:+31 35 672 4211FAX:+31 35 672 4207E-mail:letters@rnw.nlInternet:www.rnw.nl/rnw



Programmes on short and medium wave radio, and on satellite:

Time	Area	Satellite	Area	Mon	Tue	Wed	Thu
	(Radio)	No	(Satellite)				
0030	NAm	1	Eur, ME	SY, SI	RF	M5	DO
0030	SAs	1,2,6,8	Eur, ME, Afr, As, Pac	SY, SI, FM	RF, PI	M5, PI	DO, PI
0130	SAs	2,6,8	Eur, Afr, AS, Pac	WA, SS, FM	AT, PI	GL, PI	SI, PI
0230	SAs	2,6,8	Eur, Afr, AS, Pac	SY, SI	RF	M5	DO
0430	NAm	1,2,6,8	Eur, ME, Afr, As, Pac	SY, SJ	RF	M5	DO
0730	Pac	2	Eur	RF, IN	M5, IN	DO, IN	MN, IN
0830	Pac	2	Euŕ	AT	GL	SI	RF
0930	FE, SEAs	-	•	RF, PR	M5, PR	DO, PR	MN, PR
1030	FE, SEAs	2	Eur	AT	GL	SI	RF
1030	Eur	2	Eur	AT, PR	GL, PR	SI, PR	RF, PR
1130	Eur	2	Eur	RF	M5	DO	MN
1330	SAs	-	-	RF, PR	M5, PR	DO, PR	MN, PR
1430	SAs	2 (not Sun)	Eur	AT	GL	SI	RF
1730	Af	-		RF, PR	M5, PR	DO, PR	MN, PR
1830	Af	1,2,6,8	Eur, ME, Afr, As, Pac	AT, PR	GL, PR	SI, PR	RF, PR
1930	Af	1,2, 6,8	Eur, ME, Afr, As, Pac	RF	M5	DO	MN
2030	Eur	2	Eur	RF, PR	GL, PR	DO, PR	MN, PR
2130	Eur	2	Eur	AT	M5	SI	RF
2330	Nam	1	Eur, ME	AT, PR	GL, PR	SI, PR	RF, PR
Areas:		FE Fa	r East SAs So	uth Asia			
Af	Africa			uth-East Asia	All p	rogramme segme	nts are of 55
As	Asia		orth America			ites duration: all b	Ų
Eur	Europe	Pac Pa	cific		New	s, and most includ	le Newsline

	Programm	ne Key:	MB	Music Beat	
	44	44 Minutes	LW	My Japan Diary	
	AT .	Asian Top News	MR	Music Reflections	
	AW	Asian Weekly	W	Weekend Break	
	E	Enjay Japanese			
	H ·	Hella fram Takyo			
				Areas	:
				Afr	Africa
				As	Asia
	Sun	Frequencies		CAm	Central America
	H	6155, 6180, 9665, 11705, 11815 (to 0015), 136	50 (to 0015)	Eur	Europe
_	н	6150, 11860, 11880, 15570, 15590, 17810, 178		— Н	Hawaii
	н	17685, 17825, 17885	555, 21010, 21070	ME	Middle East
	W	6110, 7230, 9835, 11760, 11715, 11840, 11850	0 15230 17810	NAm	North America
_	н	5975, 7230, 11740, 11840, 11850, 17810	,	Oc	Oceania
	W	9695, 11730		SAm	South America
	н	9505, 9695, 11730, 11850		SAs	South Asia
	AW	9505, 11730, 11880		SEAs	South East Asia
	Н	7200, 9505, 9750, 11730		Padio	Japan carries
	W	6090, 7110, 9535, 9825, 15355	_		on the hour.

News on the hour.

Satellite:

AW

RNW has a complicated satellite schedule. Contact the station via Internet, or other means for	
full information. Here are some details:	
Mono service to Europe is on Hot Bird Eutelsat II F6, 13°E, transponder 11.431GHz horizontal	
polarisation (POLSAT), audio 7.56MHz	
Digital service is an Astra 1G 19°E, transponder 109 horizontal polarisation, choose from	
audio channels RNW-1 and RNW-2	
Internet:	

RNW can be heard on World Radio Network (www.wrn.org)

6035, 9725, 11850

Fri	Sat	Sun	Frequencies
 MN	OL	WE	6020, 6165, 9845
MN, PI	GL, PR	WE, IN	9855, 11655, 12090
RF, PI	DO, PR	RS, IN	9855, 11655, 12090
MN	GL	WE, FM	9855, 11655
MN	OL	WE	6165, 9590
GL, IN	WE, IN	SY, SI, FM	9720, 9820
DO	RS	WA, SS	9720, 9820
GL, PR	WE, IN	SY, SI, FM	12065, 13710
DO	RS	WA, SS	12065, 13710
 DO, PR	RS, IN	WA, SS, FM	6045, 9860
GL	WE	SY, SI	6045, 9860
GL, PR	WE, IN	SY, SI, FM	9890, 15585
DO	RS	WA, SS	9890, 15885
GL, PR	WE, IN	SY, SI, FM	6020, 7120, 11655
 DO, PR	RS, IN	WA, SS, FM	6020, 7120, 9895, 11655, 15315, 17605
GL	WE	SY, SI	6020, 7120, 9895, 11655, 15315, 17605
RS, PR	WE, IN	SY, SI, FM	1512 ^{mw}
DO	RS	WA, SS	1512 ^{mw}
DO, PR	RS, IN	WA, SS, M	6020, 6165, 9845

Programme Key:

AT	Aural Tapestry
DO	Documentary
FM	Four Minutes
F	Info
N	Insight
M5	Music 52/15
MN	Media Network
PI	Programme Info
PR	Press Review
RF	Research File
RS	Roughly Speaking
SI	Sounds Interesting
SS	Siren Song
SY	Sincerely Yours
WA	Wide Angle
WE	Weekend

RUSSIA: THE VOICE OF RUSSIA

The Voice of Russia, Pyatnitskaya 25, Moscow 113326, Russia

Telephone: +7 095 950 5801/6631 FAX: +7 095 230 2828 E-mail: letters@vor.ru

Internet: www.vor.ru

РАДИО ГОЛОС РОССИИ RADIO VOICE OF RUSSIA

(A)

Programmes on short and medium wave:

Time	Area	Mon	Tue	Wed	Thu	Fri	Sat	Sun
0100	Americas	MMU	UPFB	UPJS	UPYFA	UPMYR	UPMYT	MMU
			FB	JS	YFA	YR	ΥT	
0200	Americas	ммв	SE	NM	MMB	SE	NM	MMB
0230	Americas	TL	KL	TR	MYT	RR	ABC	TW
0300	Americas	SE	NV	NV	NV	NV	NV	NV
0330	Americas	ABC	AP	AP	AP	AP	AP	CMM
0400	Americas	PA	MMB	SE	NM	MMB	SE	PA
0430	Americas	JS	YFA	MYR	FB	TR	TL	MYT
0500	Europe, Asia	ммв	FAP	FAP	FAP	FAP	FAP	SE
	Australasia							
0530	Europe, Asia	TR	MYR	RR	MYT	TR	СММ	ABC
	Australasia							
0600	Europe, Asia	SE	MMB	NM	ммв	SE	NM	MMB
	Australasia							
0630	Europe, Asia	RR	KL	MYT	ABC	KL	TR	RR
	Australasia							
0700	Europe, Asia,	MMU	UP	SE	UP	MMB	UP	PA
	Australasia							
0730	Europe, Asia	MMU	FB	ABC	TR	мүт	KL	TW
0800	Europe, Asia	SE	FA	UP	NM	UP	ммв	MMU
0830	Europe, Asia	MYT	ммв	TR	FB	JS	СММ	MMU
1400	Asia	NV	NV	NV	NV	NV	NV	SP
1430	Asia	FB	MYR	JS	YFA	MYT	TL	KL
1500	Middle East	FAP	FAP	FAP	FAP	FAP	NM	PA
1530	Middle East	TR	MYT	ABC	FB	TW	KL	RR
1600	Middle East	NM	SE	ммв	NM	MMB	MM	SE TL
1630	Middle East	AP	AP	AP	AP	AP	MM	SE TL
1700	Europe, Africa	NV	NV	NV	NV	NV	NV	SP
1730	Europe, Africa	KL	YFA	MYT	MYR	FB	TW	TR
1800	Europe, Africa	UP	UP	UP	UP	UP	PA	PA
1830	Europe, Africa	AP	AP	AP	AP	AP	TR	СММ
1900	Europe, Africa	MMB	NM	SE	MMB	NM	SE	MM
1930	Europe, Africa	MYT	TR	KL	ABC	RR	СММ	MM
2000	Europe, Africa	SE	ммв	NM	SE	ммв	NM	SP
2030	Europe, Africa	TW	YFA	MYR	FB	JS	RR	TL

News is broadcast on the hour, with News in Brief on the half-hour. All programme segments are 3

	Programme key:	MM	Music and Musicians	TW	Your Top Tune/You Write to
	ABC Audio Book Club	MYR MYT	Music at Your Request Moscow Yesterday and Today	UP	Moscow Update
	AP Alternative Programmes	NV	News and Views	YFA	Yours for the Asking
	CMM Christian Message from Moscow FA Focus on Asia	NW PA	Newmarket Programme Announcements		[n]411
	FAP Focus on Asia and the Pacific	RR	Russian by Radio		
	FB Folk Box	SE	Science and Engineering	Sat	ellite:
	JS Jazz Show KL Kaleidoscope	SP TL	Sunday Panorama Timelines	Gori	izont 40°E, 3.675GHz
	MMB Moscow Mailbag	TR	This is Russia		ular polarisation right-
					d, audio 7.92MHz. Carries
	Frequencies				lish throughout the 24 rs, except 0100-0200, and
					0-1800, which are in
	9615, 9665, 12050, 15520			Russ	ian.
_	9615, 9665, 12050, 15520			Inte	ernet:
	9615, 9665, 12050, 15520				can be heard on World
	7125, 9615, 9665, 11980, 12000, 12050, 13	3640,1366	55, 15180, 15455	Radi	io Network (<mark>www.wrn.org</mark>
	7125, 9615, 9665, 11980, 12000, 12050, 13	3640, 136	65, 15180, 15455	1	
	7125, 9615, 9665, 11980, 12000, 12050, 13	3645, 136	65, 15180, 15455, 15595		
	7125, 9615, 9665, 11980, 12000, 12050, 13	3645, 136	65, 15180, 15455, 15595		
	1323 ^{mw} , 1386 ^{mw} , 9450, 17495, 17615, 17	665,			
	17715, 21760, 21790				
	1323 ^{mw} , 1386 ^{mw} , 9450, 17495, 17530, 17	615,			
	17635, 17665, 17715, 21760, 21790	_		_	
	1323 ^{mw} , 9450, 15470, 15490, 17495, 1753	0,			
_	17615, 17635, 17665, 17715, 21760, 21790)		_	
_	1323 ^{mw} , 9450, 15470, 15490, 17495, 1753	0, 17615,			
	17665, 21760, 21790			-	
	1323 ^{mw} , 9450, 15470, 15490, 17495, 1753	0,			
	17615, 17635, 17665, 17715, 21760, 21790)			
_	1323 ^{mw} , 9450, 15470, 15490, 17495, 1753	0, 17615,	, 17635, 17665, 17715, 21760, 2179	0	
	1323 ^{mw} , 9450, 15470, 15490, 17495, 1753	0, 17615,	, 17665, 17715, 21760, 21790	_	
	1323 ^{mw} , 9450, 15470, 15490, 17495, 1753	0, 17615,	, 17665, 17715, 21760, 21790		the second s
	1125 ^{mw} , 4730, 4940, 4975, 7510, 11655, 1	2025, 15	510, 17570		
_	1125 ^{mw} , 4730, 4940, 4975, 7510, 11655, 1				
_	693 ^{mw} , 1215 ^{mw} , 1323 ^{mw} , 7330, 9450, 97				
_	693 ^{mw} , 1215 ^{mw} , 1323 ^{mw} , 7330, 9450, 97	0, 9765,	11980, 12020, 12030, 12070, 1548	5	
	11775, 11850, 11930, 15490, 15515, 17570				
	11775, 11850, 11930, 15490, 15515, 17570			_	
_	9765, 9775, 11655, 11775, 12070, 15350,				
_	9765, 9775, 11655, 11775, 12070, 15350,	-		-	
_	1143 ^{mw} , 1494 ^{mw} , 7290, 9765, 9775, 9820	_			
-	1143 ^{mw} , 1494 ^{mw} , 7290, 9765, 9775, 9820				
	1494 ^{mw} , 7290, 7425, 7445, 9440, 9450, 9765,				
	1494 ^{mw} , 7290, 7425, 7445, 9440, 9450, 9765,			, 12045, 120	070, 15350
	1323 ^{mw} , 1494 ^{mw} , 7425, 9440, 9470, 9710				

1323^{mw}, 1494^{mw}, 7425, 9440, 9470, 9710, 9765, 9775, 9820, 11675, 11850

minutes long.

	DIO SWEDEI en, S-105 10 +46 8 784 +46 8 660 infro@rs.s www.sr.se/	, Stockholm, Sweden 7281 2990 r.se	
Time	Area	Frequencies	
0130-0200	Asia, Americas	9435, 11985	PADIO SWEDEN STING
0230-0300	Americas	7135, 9495	
0330-0400	Americas	9475, 11665	
1130-1200	Americas	15235, 15240, 17870	
1230-1300	Asia	13740, 15240	
1330-1400	Asia, Americas	13740, 15240, 17515	
1730-1800	Europe	1179 ^{mw} , 6065, 13855 (Sunday only), 15735	
1930-2000	Europe	1179 ^{mw} , 6065	
2030-2100	Europe	1179 ^{mw} , 6065, 13830 (Saturday and Sunday only)	
2130-2200	Europe	1179 ^{mw} ,6065, 9430	

UNITED KINGDOM: BBC WORLD SERVICE

www.bbc.co.uk

Fraguancias

Internet:

Time

BBC World Service, Bush House, London WC2B 4PH, United Kingdom Telephone: +44 (0)171 240 3456 FAX: +44 (0)171 257 8258 E-mail: worldservice.letters@bbc.co.uk

Satellite:

In Europe: Astra 1B 19.2°E, transponder 23 (UK Gold TV) 11.552 horizontal polarisation, audio 7.38MHz. In North America: Satcom C3 131°W, transponder 3.840GHz, vertical polarisation, audio 5.40MHz.

Programmes for Europe on short, medium and long wave:

Internet:	
www.bbc.co.uk/worldse	irvi

nme	Frequencies
0000-0200	198/w, 648 ^{mw}
0200-0300	198 <i>l</i> w, 648 ^{mw} , 9410
0300-0400	198/w, 648 ^{mw} , 1323 ^{mw} , 5875(to 0330), 6180, 6195, 9410
0400-0500	198/w(to 0415), 648 ^{mw} , 1323 ^{mw} , 3955, 6180, 6195, 7325(from 0430), 9410, 12095
0500-0600	648 ^{mw} , 1323 ^{mw} , 3955, 6180, 6195, 9410, 12095
0600-0715	648 ^{mw} , 1323 ^{mw} , 6180 (to 0630), 6195, 7325, 9410, 12095, 15565(from 0700)
0715-0800	648 ^{mw} , 1323 ^{mw} (Sat & Sun), 6195(to 0730), 7325, 9410, 12095, 15565
0800-0900	,648 ^{mw} (Mon-Fri from 0815), 1323 ^{mw} (Sat & Sun), 7325(to 0815), 9410, 12095, 15576, 17640
0900-1500	648 ^{mw} , 1323 ^{mw} . 9410, 12095, 15565, 17640
1500-1600	648 ^{mw} (to 1515), 1323 ^{mw} , 9410, 12095, 15575
1600-1700	648 ^{mw} , 1323 ^{mw} , 9410, 12095, 15575
1700-1900	648 ^{mw} (not Mon-Fri 1730-1830)), 1323 ^{mw} , 6180, 6195, 9410, 12095, 15575
1900-2000	648 ^{mw} , 1323 ^{mw} , 6180, 6195, 9410, 12095
2000-2230	648 ^{mw} , 1323 ^{mw} , 6180, 6195, 7325, 9410, 12095
2230-0000	648 ^{mw} , 1323 ^{mw} (to 2330)

The BBC World Service has a very complex programme schedule. There is News of various sorts on every hour, ranging from full-scale programmes such as Newshour, Newsdesk and Newsday, through 'running news' such as The World Today, to 15, 10 and 5 minute bulletins and one minute summaries. Off the hour, the BBC covers the whole range of radio subjects, including documentaries, Science, Music, Drama, Sport, Religion etc. There is variation from month to month and week to week,

making it impossible to list everything in such a limited space. Contact the BBC for details of their programme magazine On Air, and see their web site (www.bbc.co.uk/worldservice).

The above frequency schedule is for Europe only. To include the whole frequency schedule would also take too much space. Full frequency listings for the five other regions of the world can be found in the AIB's Global Radio Guide.

	idio Interr	VISS RADIO INTERN ational, Giacomet 31 350 9790		000 Beri	ne 15, Switzerland	
FAX:		31 350 9580				
E-mail:	eng	lish@sri.srg-ssr.ch				
Internet	: www	w.srg-ssr.ch/sri/				
Time	Target	Frequencies	Time	Target	Frequencies	
0100-0130	Americas	9885, 9905	1200-1230	Europe	6165, 9535	
0400-0430	Europe	5840, 6165	1200-1300	Europe	6165, 9535	
0400-0500	Americas	9885, 9905	1300-1400	Asia	7230, 7480	
0530-0600	Europe	5840, 6165	1400-1500	Asia	9575, 15265	_
0730-0800	Africa	9885, 11860, 13635	1600-1615	Asia	9675, 15265	_
0615-0630	Europe	6165, 9535	1700-1730	Europe	9905	

1900-1930

2000-2030

2100-2130

UNITED	KINGDOM: WORLD RADIO NETWORK
PO Box 1	212, London SW8 2ZF, United Kingdom
Listener	answer-line: +44 (0)171 896 9010
FAX:	+44 (0)171 897 9007
E-mail:	online@wrn.org
Internet:	www.wrn.org

9885, 13685

6165, 9535

9810, 17515

0830-0900

1000-1030

1100-1130

Australasia

Europe

Asia

Satellite:

Africa, Middle East

Europe

Europe

Europe: Astra 1B 19°E, transponder 22 (VH-1) 11.538GHz, audio 7.**3**8MHz

6165, 9885

9905

9840, 9885, 9905, 11725

Internet: www.wrn.org

This London-based broadcaster is a distributor of international radio services on satellite and the Internet. The programmes, in English and other languages, can be heard world-wide. The basic streams available are WRN1 (English), WRN2 (multilingual) and WRN3 (German).

WRN1 is available in several regional streams. The audio can be heard live, according to the schedule below, or ondemand. Extensive details are available from the WRN web site, or by E-mail, post, or ring their answerline. Alternatively you can FAX them for more details.

WRN1 programmes to Europe, on satellite and on the Internet:

0025	Earth & Sky	
0030	Radio Sweden	
0100	NPR All Things Considered (Tue-Sat) (rpt) ,NPR Weekend	
0100		
0000	Edition (Sun & Mon)	
0200	CBC As It Happens (Tue-Sat); RCI News & Features	
0300	(Sun); RCI News & Features (Mon)	
0330	Radio Budapest (Mon-Fri); Glenn Hauser's World of	
_	Radio (Sat); UN Radio from New York (Sun)	
0400	PRI Market Place (Tues-Sat); SABC Network Africa	
	(Sun); Copenhagen Calling (Mon)	
0430	ORF Radio Austria International	
0500	Swiss Radio International	
0600	NPR All Things Considered (Tue-Sat) (rpt); NPR Weekend	
	All Things Considered (Sun & Mon)	
0700	ABC Radio Australia	
0800	Radio Budapest Hungary (Mon-Fri); Radio New Zealand	
	(Sat); Adventist World Radio (Sun)	
0830	Radio Canada International (Mon-Fri); UN Radio from	
	New York (Sat); VOA Communications World (Sun)	
0900	Radio Prague	
0930	SABC Channel Africa (Mon-Sat); Glenn Hauser's World	
	of Radio (Sun)	
1000	ABC Radio Australia (Mon-Fri) (rpt); NPR Car Talk (Sat);	
	PRI Prairie Home Companion (Sun)	
1100	NPR Morning Edition (Mon-Fri); NPR Fresh Air (Sat); PRI	
	Prairie Home Companion (Sun)	

1200	NPR Morning Edition (Mon-Fri); NPR Weekend Edition
	(Sat & Sun)
1300	Radio France International
1400	Voice of Russia (Mon-Fri); Radio New Zealand (Sat);
	VOA Communications World (Sun)
1430	Adventist World Radio
1500	ABC Radio Australia
1.600	CANA - News from the Caribbean (Mon-Fri); Vatican
	Radio World News (Mon-Fri); Glenn Fiauser's World Of
	Radio (Sat); Copenhagen Calling (Sun)
1630	ORF Radio Austria International
1700	Channel Africa (Mon-Sat); Norden This Week & Health
	Watch (Sun)
1730	RTE Dublin
1800	Radio Vlaanderen International
1830	Radio Netherlands
1925	Earth & Sky
1930	Radio Sweden
2000	YLE Radio Finland
2030	Polish Radio Warsaw
2100	VOA World Report (Mon-Fri); VOA (Sat & Sun)
2200	PRI The World (Mon-Fri); NPR All Things Considered (Sat
	& Sun)
2300	Radio Budapest Hungory
2330	Radio Netherlands

UNITED STATES OF AMERICA: THE VOICE OF AMERICA

Frequencies for Europe and North Africa:

The Voice of America, 330 Independence Avenue, Washington DC 20547, USA Telephone: +1 202 619 2538 FAX: +1 202 619 1241

E-mail: -Web: www.voa.gov

VOICE OF AMERICA



Programmes to Africa

Time	Frequencies	
0300-0330	909 ^{mw} , 1530 ^{mw} , 4960, 6080, 7280, 7290, 7340, 9575	
0330-0400	909 ^{mw} , 1530 ^{mw} , 6080, 6115, 7280, 7105, 7290, 9575, 9885	
0400-0430	909 ^{mw} , 1530 ^{mw} , 6080, 6115, 7105, 7265, 7280, 7290, 9575, 9885	
0430-0500	909 ^{mw} , 7265, 6080, 7280, 7290, 9575	
0500-0600	909 ^{mw} , 5970, 6035, 6080, 7195, 9630, 12080	
0600-0630	909 ^{mw} , 1530 ^{mw} , 5970, 6035, 6080, 7195, 9630, 11995, 12080	
0630-0700	909 ^{mw} , 1530 ^{mw} , 5970, 6035, 6080, 7195, 9630, 11995, 12080	
1600-1700	909 ^{mw} , 1530 ^{mw} , 6035, 13600, 13710, 15225, 15410, 15445, 17895	
1700-1730	909 ^{mw} , 1530 ^{mw} , 15410, 15445, 17895	
1730-1800	909 ^{mw} , 15410, 15445, 17895	
1800-1830	909 ^{mw} , 6035, 7415, 11975, 15410, 15580, 17895	
1830-1900	909 ^{mw} , 6035, 7415, 11975, 15410, 15580, 17985	
1900-1930	909 ^{mw} , 4950, 6035, 7375, 7415, 11975, 15410, 15445, 15580	- 18
1930-2000	909 ^{mw} , 4950, 6035, 7375, 7415, 11975, 15410, 15445, 15580	
2000-2030	909 ^{mw} , 1530 ^{mw} , 4950, 6035, 7375, 7415, 11855, 11975, 15445, 17725, 17755	
2030-2100	909 ^{mw} , 1530 ^{mw} , 6035, 7375, 7415, 11975, 15445, 17725, 17755	
2100-2130	909 ^{mw} , 1530 ^{mw} , 6035, 7375, 7415, 11975, 15410, 15445, 15580, 17725	
2130-2200	909 ^{mw} , 1530 ^{mw} , 6035, 7375, 7415, 11975, 15410, 15445, 15580, 17725	
2200-2230	909 ^{mw} , 1530 ^{mw} , 6035, 7340, 7375, 7415, 11975	

Programmes to Europe and North Africa

Time	Frequencies
0000-0300	1197 ^{mw}
0400-0430	792 ^{mw} , 7170, 11965, 15205
0430-0500	7170, 11965, 15205
0500-0515	792 ^{mw} , 1197 ^{mw} , 7170, 11965, 15205
0515-0530	792 ^{mw} , 1197 ^{mw} , 7170, 11965, 15205
0530-0600	792 ^{mw} , 1197 ^{mw} , 7170, 11965, 15205
0600-0700	792 ^{mw} , 1197 ^{mw} , 7170, 9680, 11805, 11965, 15205
1130-1200	11680
1200-1400	1197 ^{mw}
1400-1500	15255
1500-1530	5205, 15255
1530-1600	1197 ^{mw} , 15205, 15255
1600-1630	15205, 15255
1630-1700	15205, 15255
1700-1800	9760, 15135, 15255
1800-1900	1197 ^{mw} , 9760
1900-1930	9760, 9770
1930-2000	9760, 9770
2000-2100	9760, 9770, 15410, 15580
2100-2200	9535, 9760
2300-2400	1197 ^{mw}
	·

For the world's major international broadcasters: Frequencies Satellite information Internet sites How to contact stations What's in the programmes When to listen

Short Wave Magazine, in partnership with the Association for International Broadcasting, 'widens your listening horizons.

Short Wave Magazine catering for all your listening needs.